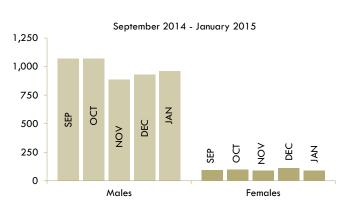
#### End of Month Inmate Population

January 2015	
Facility	Population
Maximum Security	
Columbia Cl	824
Dodge Cl	1,612
Green Bay Cl	1,069
Taycheedah Cl	792
Waupun Cl	1,243
Wisconsin Secure Program Facility	444
Medium Security	
Fox Lake Cl	1,321
Jackson Cl	975
Kettle Moraine Cl	1,178
Milwaukee Secure Detention Facility	431
New Lisbon Cl	997
Oshkosh Cl	2,055
Prairie Du Chien Cl	516
Racine Cl	1,543
Racine Youthful Offender	450
Redgranite Cl	1,019
Stanley Cl	1,469
Wisconsin Resource Center	357
Minimum Security	
Chippewa Valley CTF	478
Oakhill Cl	666
Strutevant Transitional Facility	153
Correctional Centers male (14)	1,879
Correctional Centers female (3)	488
Contract Beds	28
Total Males	20,664
Total Females	1,323
Grand Total	21,987

# Admissions to Prison

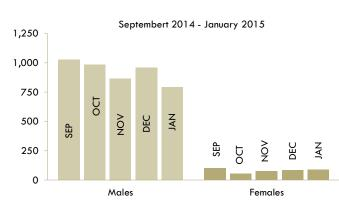


## Admissions by Type

#### January 2015

	35%
Revocation, No New Sentence	9%
New Sentence, No Revocation	23%
Revocation, New Sentence	29%
Alternative to Revocation	4%
Other	0%

#### **Releases from Prison**



### Age

			N	ales	Females
С	ldest Ir	nmate		98	78
Yo	ungest	Inmate		15	17
A	verage	e Age	3	7.71	36.98
C	1%	10%	20%	30	% 40%
19 and under					
20-29					
30-39					
40-49					
50-59					
60-69					
70 and above					

### Race and Ethnicity

	Males	Females
White	54%	69%
Black	42%	23%
American Indian/Alaskan Native	3%	6%
Asian or Pacific Islander	1%	1%
Ethnicity		
Hispanic or Latino	10%	3%

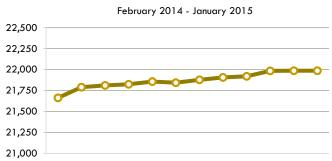
### Mental Health

33% of Male inmates have a mental health condition. Of these	
8% have a serious condition*	

78% of Female inmates have a mental health condition. Of these \$28%\$ have a serious condition\*

\*e.g. bipolar disorder, schizophrenia, personality disorder, severe depression

#### Monthly Inmate Population Trend



Feb Mar Apr May Jun Jul Aug Sep Oct Nov Dec Jan

### **Inmate Programs and Activities**

Anger Management	Pre-Release
AODA	Recreation
Cognitive Intervention	Religious Programs
Community Service	Reentry Initiatives
Domestic Violence	Sex Offender Treatment
Parenting	Work Programs

70% of inmates have alcohol or drug abuse (AODA) treatment needs

#### **Education Programs**

HSED/GED	English as a Second Language
Career & Technical Education	Special Education
Correspondence Courses	Title 1

#### **Education Enrollment**

	Current Enrollment
Academic	1,899
Career and Technical Education	536
Total	2,435

#### Cost per Inmate

July 1, 2013- June 30, 2014

	Daily	One Year
Males	\$88.29	\$32,313.08
Females	\$115.18	\$42,040.74
	Daily	One Year
Maximum	<b>Daily</b> \$107.06	<b>One Year</b> \$39,075.41
Maximum Medium		

# Division of Adult Institutions



For further information, contact:

3099 East Washington Avenue

Madison, Wisconsin 53707-7925

Post Office Box 7925

Phone: (608) 240-5104 Fax: (608) 240-3310 http://www.wi-doc.com

Wisconsin Department of Corrections

## Corrections at a Glance

#### January 2015

The Division of Adult Institutions protects the public through secure and humane treatment of inmates committed to its custody and affords inmates the opportunity to gain skills and insight into their criminal behavior that are needed to support a crime-free life upon release to the community State of Wisconsin Department of Corrections