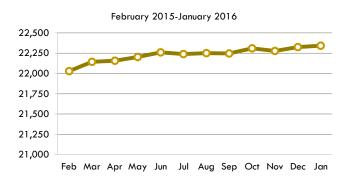
#### **End of Month Inmate Population**

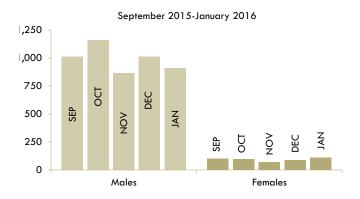
January 2016

| January 2010                        |            |
|-------------------------------------|------------|
| Facility                            | Population |
| Maximum Security                    |            |
| Columbia CI                         | 823        |
| Dodge CI                            | 1,628      |
| Green Bay Cl                        | 1,046      |
| Taycheedah CI                       | 860        |
| Waupun Cl                           | 1,258      |
| Wisconsin Secure Program Facility   | 431        |
| Medium Security                     |            |
| Fox Lake CI                         | 1,331      |
| Jackson Cl                          | 984        |
| Kettle Moraine Cl                   | 1,184      |
| Milwaukee Secure Detention Facility | 448        |
| New Lisbon CI                       | 1,022      |
| Oshkosh Cl                          | 2,069      |
| Prairie Du Chien Cl                 | 509        |
| Racine CI                           | 1,616      |
| Racine Youthful Offender            | 447        |
| Redgranite CI                       | 1,022      |
| Stanley Cl                          | 1,558      |
| Wisconsin Resource Center           | 369        |
| Minimum Security                    |            |
| Chippewa Valley CTF                 | 465        |
| Oakhill CI                          | 674        |
| Strutevant Transitional Facility    | 154        |
| Correctional Centers male (14)      | 1,903      |
| Correctional Centers female (3)     | 480        |
| Contract Beds                       | 61         |
| Total Males                         | 20,959     |
| Total Females                       | 1,383      |
| Grand Total                         | 22,342     |
|                                     |            |

#### Monthly Inmate Population Trend



#### Admissions to Prison

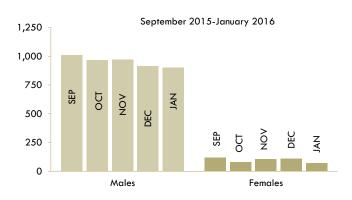


#### Admissions by Type

January 2016

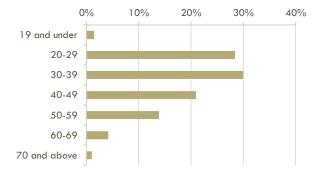
| DCC Hold                    | 38% |
|-----------------------------|-----|
| Revocation, No New Sentence | 8%  |
| New Sentence Only           | 20% |
| Revocation, New Sentence    | 27% |
| Alternative to Revocation   | 6%  |
| Other                       | 0%  |

#### Releases from Prison



#### Age

|                 | Males | Females |
|-----------------|-------|---------|
| Oldest Inmate   | 99    | 79      |
| Youngest Inmate | 15    | 16      |
| Average Age     | 37.89 | 36.84   |



### Race and Ethnicity

|                                | Males | Females |
|--------------------------------|-------|---------|
| White                          | 53%   | 70%     |
| Black                          | 42%   | 23%     |
| American Indian/Alaskan Native | 3%    | 6%      |
| Asian or Pacific Islander      | 1%    | 1%      |
|                                |       |         |
| Ethnicity                      |       |         |
| Hispanic or Latino             | 9%    | 3%      |

#### Mental Health

34% of Male inmates have a mental health condition. Of these \$8%\$ have a serious condition  $\!\!\!^*$ 

81% of Female inmates have a mental health condition. Of these 29% have a serious condition\*

\*e.g. bipolar disorder, schizophrenia, personality disorder, severe depression

#### **Inmate Programs and Activities**

| Anger Management Pre-Release  AODA Recreation  Cognitive Intervention Religious Programs |                        |                        |
|--|------------------------|------------------------|
| , to 5, t  | Anger Management       | Pre-Release            |
| Cognitive Intervention Religious Programs  | AODA                   | Recreation             |
|  | Cognitive Intervention | Religious Programs     |
| Community Service Reentry Initiatives  | Community Service      | Reentry Initiatives    |
| Domestic Violence Sex Offender Treatment   | Domestic Violence      | Sex Offender Treatment |
| Parenting Work Programs  | Parenting              | Work Programs          |

70% of inmates have alcohol or drug abuse (AODA) treatment needs

#### **Education Programs**

| HSED/GED                     | English as a Second Language |
|------------------------------|------------------------------|
| Career & Technical Education | Special Education            |
| Correspondence Courses       | Title 1                      |

#### **Education Enrollment**

|                                | Current Enrollment |
|--------------------------------|--------------------|
| Academic                       | 2,199              |
| Career and Technical Education | 500                |
| Total                          | 2,699              |

#### Cost per Inmate

July 1, 2014- June 30, 2015

|                   | Daily                    | One Year                |
|-------------------|--------------------------|-------------------------|
| Males             | \$88.75                  | \$32,394.71             |
| Females           | \$108.83                 | \$39,724.00             |
|                   |                          |                         |
|                   | Daily                    | One Year                |
| Maximum           | <b>Daily</b><br>\$101.95 | One Year<br>\$37,212.89 |
| Maximum<br>Medium |                          |                         |

# Division of Adult Institutions



## Corrections at a Glance

January 2016

#### For further information, contact:

Wisconsin Department of Corrections 3099 East Washington Avenue Post Office Box 7925 Madison, Wisconsin 53707-7925

Phone: (608) 240-5104 Fax: (608) 240-3310 http://www.wi-doc.com The Division of Adult Institutions protects the public through secure and humane treatment of inmates committed to its custody and affords inmates the opportunity to gain skills and insight into their criminal behavior that are needed to support a crime-free life upon release to the community