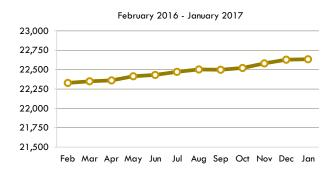
End of Month Inmate Population

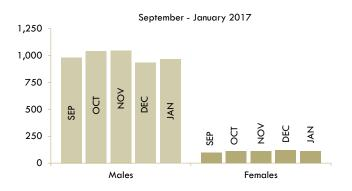
January 2017

Facility	Population	
Maximum Security		
Columbia CI	827	
Dodge CI	1,663	
Green Bay Cl	1,084	
Taycheedah Cl	833	
Waupun Cl	1,257	
Wisconsin Secure Program Facility	447	
Medium Security		
Fox Lake CI	1,342	
Jackson CI	979	
Kettle Moraine Cl	1,179	
Milwaukee Secure Detention Facility	421	
New Lisbon CI	1,031	
Oshkosh CI	2,062	
Prairie Du Chien Cl	516	
Racine CI	1,676	
Racine Youthful Offender CF	442	
Redgranite CI	1,022	
Stanley CI	1,572	
Wisconsin Resource Center	355	
Minimum Security		
Chippewa Valley CTF	472	
Oakhill CI	689	
Strutevant Transitional Facility	145	
Correctional Centers male (14)	1,841	
Correctional Centers female (2)	560	
Contract Beds	218	
Total Males	21,197	
Total Females	1,436	
Grand Total	22,633	

Monthly Inmate Population Trend



Admissions to Prison

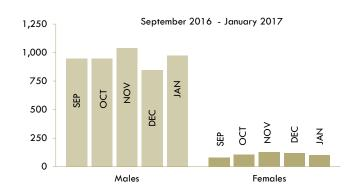


Releases by Type

January 2017

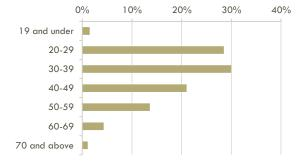
Mandatory Release/Extended Supervision	60%
Released from DCC Hold	28%
Released from ATR	8%
Discharged from Sentence	3%
Paroled	1%
Other	1%

Releases from Prison



Age

	Males	Females
Oldest Inmate	93	80
Youngest Inmate	16	15
Average Age	37.92	37.05



Race and Ethnicity

	Males	Females
White	52%	71%
Black	43%	22%
American Indian/Alaskan Native	4%	7%
Asian or Pacific Islander	1%	1%
Ethnicity		
Hispanic or Latino	9%	3%

Mental Health

35% of Male inmates have a mental health condition. Of these 8% have a serious condition*

81% of Female inmates have a mental health condition. Of these 27% have a serious condition*

*e.g. bipolar disorder, schizophrenia, personality disorder, severe depression

Inmate Programs and Activities

Anger Management	Pre-Release
AODA	Recreation
Cognitive Intervention	Religious Programs
Community Service	Reentry Initiatives
Domestic Violence	Sex Offender Treatment
Parenting	Work Programs

70% of inmates have alcohol or drug abuse (AODA) treatment needs

Education Programs

HSED/GED	English as a Second Language
Career & Technical Education	Special Education
Correspondence Courses	Title 1

Education Enrollment

	Current Enrollment	
Academic	2,307	
Career and Technical Education	567	
Total	2,874	

Cost per Inmate

July 1, 2015- June 30, 2016

	Daily	One Year
Males	\$87.42	\$31,908.45
Females	\$105.87	\$38,642.59
Male Facilities	Daily	One Year
Maximum	\$93.21	\$34,021.29
Medium	\$81.92	\$29,899.67
Minimum/Centers	\$86.84	\$31,696.39

Division of Adult Institutions



Corrections at a Glance

January 2017

For further information, contact:

Wisconsin Department of Corrections 3099 East Washington Avenue Post Office Box 7925 Madison, Wisconsin 53707-7925

Phone: (608) 240-5104 Fax: (608) 240-3310 http://www.wi-doc.com The Division of Adult Institutions protects the public through secure and humane treatment of inmates committed to its custody and affords inmates the opportunity to gain skills and insight into their criminal behavior that are needed to support a crime-free life upon release to the community