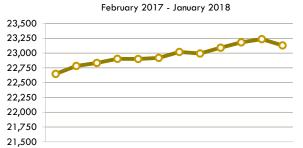
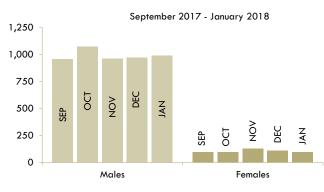
## End of Month Inmate Population

January 2018	
Facility	Population
Maximum Security	
Columbia Cl	824
Dodge CI	1,696
Green Bay Cl	1,087
Taycheedah Cl	910
Waupun Cl	1,241
Wisconsin Secure Program Facility	466
Medium Security	
Fox Lake CI	1,315
Jackson Cl	978
Kettle Moraine Cl	1,175
Milwaukee Secure Detention Facility	434
New Lisbon Cl	1,046
Oshkosh Cl	2,036
Prairie Du Chien Cl	516
Racine Cl	1,659
Racine Youthful Offender CF	450
Redgranite Cl	1,024
Stanley Cl	1,578
Wisconsin Resource Center	364
Minimum Security	
Chippewa Valley CTF	489
Oakhill Cl	713
Strutevant Transitional Facility	150
Correctional Centers male (14)	1,931
Correctional Centers female (2)	590
Contract Beds	457
Total Males	21,584
Total Females	1,545
Grand Total	23,129

## Monthly Inmate Population Trend



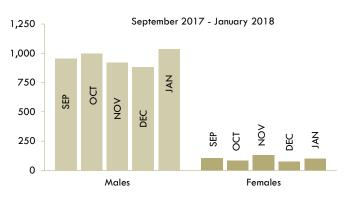
Admissions to Prison

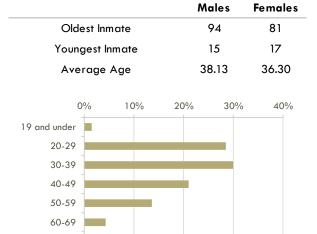


## Releases by Type

Total Releases	1,056
Mandatory Release/Extended Supervision	66%
Released from DCC Hold	23%
Released from ATR	4%
Discharged from Sentence	4%
Paroled	2%
Other	<1%

## **Releases from Prison**





## Race and Ethnicity

70 and above

Age

	Males	Females
White	52%	69%
Black	43%	22%
American Indian/Alaskan Native	4%	8%
Asian or Pacific Islander	1%	1%
Ethnicity		
Hispanic or Latino	9%	3%

## Highest Grade Completed

	Males	Females
< 9th Grade	4%	3%
9th - 12th Grade no HSED	26%	22%
HSED/GED	47%	44%
Some Grad or Voc.	17%	24%
Associates, Bachelors, Masters, or PhD.	5%	6%
Unknown	2%	1%

Feb Mar Apr May Jun Jul Aug Sep Oct Nov Dec Jan

## Mental Health

37% of Male inmates have a mental health condition. Of these \$8% have a serious condition\*

82% of Female inmates have a mental health condition. Of these 28% have a serious condition\*

 $^{\rm *e.g.}$  bipolar disorder, schizophrenia, personality disorder, severe depression

### **Education Enrollment**

	Current Enrollment
Academic	2,254
Career and Technical Education	582
Total	2,836

#### **Inmate Programs and Activities**

Anger Management	Pre-Release
SUD/AODA	Recreation
Cognitive Intervention	Religious Programs
Community Service	Reentry Initiatives
Domestic Violence	Sex Offender Treatment
Parenting	Work Programs

70% of inmates have substance use disorder (SUD) treatment needs

#### Cost per Inmate

#### July 1, 2016 - June 30, 2017

	Daily	One Year
Males	\$89	\$32,340
Females	\$106	\$38,643
Facilities has formula based	<b>.</b> .	
Facilities by Security Level	Daily	One Year
Maximum	<b>Daily</b> \$105	<b>One Year</b> \$233,409,387
Facilities by Security Level Maximum Medium	•	

# Division of Adult Institutions



## Corrections at a Glance

#### January 2018

#### For further information, contact:

Wisconsin Department of Corrections 3099 East Washington Avenue Post Office Box 7925 Madison, Wisconsin 53707-7925

Phone: (608) 240-5104 Fax: (608) 240-3310 https://doc.wi.gov The Division of Adult Institutions protects the public through secure and humane treatment of inmates committed to its custody and affords inmates the opportunity to gain skills and insight into their criminal behavior that are needed to support a crime-free life upon release to the community