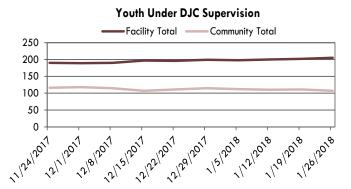
Admissions

	Male	Female	Total
New Commitment (State)	11	4	15
Court order committing Youth to a ju	venile corre	ectional inst	itution
Sanction/Temporary Hold	12	1	13
County Referral	1	0	1
Transfer From Another Facility	6	0	6
Transferred from Type 1 Fac	ility or Adul	t Institution	
Total	30	5	35

Age

	15 and Younger	16	1 <i>7</i>	18	Over 18
Facility	23.9%	27.3%	33.2%	8.3%	7.3%
Male	21.5%	27.4%	34.4%	9.1%	7.5%
Female	47.4%	26.3%	21.1%	0.0%	5.3%
Community	3.3%	7.4%	12.4%	25.6%	51.2%
Male	2.7%	7.1%	13.3%	24.8%	52.2%
Female	12.5%	12.5%	0.0%	37.5%	37.5%

Population Trends

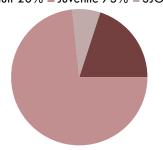


Facility numbers include both long term (commitments) and short term (sanctions & detention) placements at CLS, LHS, Grow, and MJTC.

Community numbers include only those youth supervised by DJC upon release.

New Commitments by County and Type



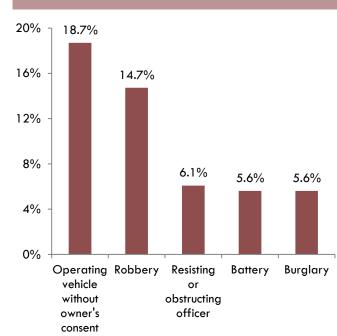


New commitments in January were from the following counties: Kenosha, Marinette, Milwaukee, and Oconto

Race

	Asian/		North		
	Pacific		American		
	Islander	Black	Indian	White	Unknown
Facility	0.0%	66.4%	2.5%	30.2%	1.0%
Male	0.0%	67.8%	1.6%	29.5%	1.1%
Female	0.0%	52.4%	10.6%	37.0%	0.0%
Community	0.8%	52.9%	4.0%	37.9%	4.3%
Male	0.9%	53.1%	4.3%	38.0%	3.7%
Female	0.0%	49.7%	0.0%	37.4%	12.9%

Prominent Offenses for Youth in a Facility



Releases

	Male	Female	Total
County Supervision	1	1	2
Discharge by Court	1	0	1
Expiration of Commitment	5	0	5
Release from Sanction/Temporary Hold	1	0	1
Release to Interstate Compact	0	0	0
Transfer to DAI	2	1	3
Transfer to Type 1	6	0	6
Transfer to Type 2 Facility/Program	10	2	12
Total	26	4	30

Mental Health

94% of Female Youth at Copper Lake have a mental health condition*. Of the total female population, 61% have a serious condition.

78% of Male Youth at Lincoln Hills have a mental health condition*. Of the total male population, 29% have a serious condition.

*e.g. personality disorder, severe depression

Youth by County of Commitment (as of 1/26/2018)

County	CLS	LHS	Total
Brown	2	5	7
Calumet	0	1	1
Dane	0	5	5
Door	0	1	1
Douglas	0	1	1
Eau Claire	0	1	1
Fond Du Lac	0	4	4
Iron	0	1	1
Kenosha	1	9	10
Lincoln	1	0	1
Manitowoc	0	1	1
Marathon	0	1	1
Marinette	1	2	3
Milwaukee	9	93	102
Monroe	0	2	2
Oconto	2	6	8
Outagamie	0	1	1
Polk	0	1	1
Portage	1	3	4
Racine	0	2	2
Rock	0	2	2
Sauk	0	2	2
Sheboygan	0	1	1
St Croix	1	0	1
Taylor	0	1	1
Walworth	0	2	2
Waukesha	1	5	6
Total	19	153	172

To select one county of commitment for the youth, a hierarchy of commitment types was developed:

Adult Prison, Serious Juvenile Offense, Juvenile, Tribal, Other State, and Adult Probation

Grow Academy Sales

The Grow Academy is a residential correctional program consisting of an agriculturally based educational curriculum, community partnerships and cognitive behavioral treatment.

2017 Grow Sales		
January-March \$2,144.0		
April-June	\$2,413.00	
July-September	\$1,405.50	
October-December	\$1,792.28	

Division of Juvenile Corrections

Education at CLS/LHS	July 2016 — June 2017
Eddoution at OEO, Ello	,

High School Achievements	LHS	CLS	Total
Credits Earned	484.5	75.25	559.75
Diplomas Awarded	7	1	8
Equivalency Diplomas Awarded	21	5	26



Corrections at a Glance

January 2018

For further information, contact:

Wisconsin Department of Corrections 3099 East Washington Avenue Post Office Box 8930 Madison, Wisconsin 53708-8930

Phone: (608) 240-5900 Fax: (608) 240-3371

Brochure available online at: www.doc.wi.gov/Pages/DataResearch/DataAndReports We Believe In YOU!

Youth

Our organization

Uniting families and communities

DJC: Building hope to develop healthy youth, caring professionals, strong families, and safe communities.