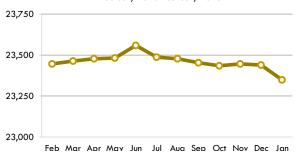
End of Month Inmate Population*

January	2020
---------	------

Facility	Population
Maximum Security	
Columbia CI	813
Dodge Cl	1,643
Green Bay Cl	1,084
Taycheedah Cl	906
Waupun CI	1,237
Wisconsin Secure Program Facility	486
Wisconsin Resource Center	375
Medium Security	
Fox Lake CI	1,351
Jackson CI	974
Kettle Moraine Cl	1,186
Milwaukee Secure Detention Facility	464
New Lisbon CI	1,048
Oshkosh Cl	2,059
Prairie du Chien Cl	519
Racine CI	1,687
Racine Youthful Offender CF	455
Redgranite CI	1,008
Stanley Cl	1,5 <i>77</i>
Minimum Security	
Chippewa Valley CTF	474
Oakhill CI	756
Sturtevant Transitional Facility	140
Correctional Centers male (14)	2,014
Correctional Centers female (2)	564
Contract Beds	529
Grand Total	23,349
Total Males	21,832
Total Females	1,51 <i>7</i>

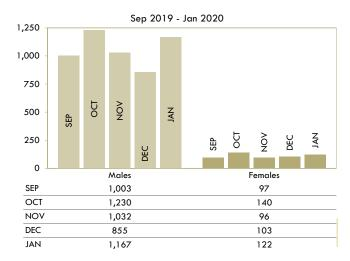
Monthly Inmate Population Trend



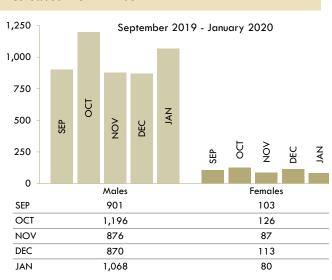


^{*}As of the last Friday of each month

Admissions to Prison



Releases from Prison



Total Releases	1,148
Mandatory Release/Extended Supervision	57%
Released from DCC Hold	30%
Released from ATR	7%
Discharged from Sentence	3%
Paroled	3%

Age

	Males	Females
Oldest Inmate	96	80
Youngest Inmate	17	1 <i>7</i>
Average Age	39	37
Category		
19 and younger	265	14
20-29	5 , 570	395
30-39	6,985	577
40-49	4,559	292
50-59	2,969	175
60-69	1,253	44
70 and older	300	10

Race and Ethnicity

	Males	Females
White	51%	69%
Black	44%	22%
American Indian/Alaskan Native	4%	8%
Asian or Pacific Islander	1%	1%
Ethnicity		
Hispanic or Latino	8%	3%

Highest Grade Completed

	Males	Females
< 9th Grade	4%	3%
9th - 12th Grade no HSED	25%	23%
HSED/GED	46%	43%
Some Grad or Voc.	18%	23%
Associates, Bachelors, Masters, or PhD.	5%	8%
Unknown	1%	1%

Mental Health

39% of Male inmates have a mental health condition.

Of these, 7% have a serious condition.*

87% of Female inmates have a mental health condition.

Of these, 32% have a serious condition.*

*e.g. bipolar disorder, schizophrenia, personality disorder, severe depression

Education

	Awards
HSED	20
GED	9
Total	29

Inmate Programs and Activities

Adult Basic Education	Pre-Release
Anger Management	Recreation
Career Technical Education	Reentry Initiatives
Cognitive Behavioral Programs	Religious Programs
Community Service	Sex Offender Treatment
Domestic Violence	Substance Use Disorder
Parenting	Work Programs

Cost per Inmate

July 1, 2018 - June 30, 2019

	Daily	One Year
Males	\$90	\$32,767
Females	\$103	\$37,743
Facilities by Security Level	Daily	One Year
Facilities by Security Level	Daily \$110	One Year \$40,175
· · · · · · · · · · · · · · · · · · ·	•	

Division of Adult Institutions



Corrections at a Glance

January 2020

For further information, contact:

Wisconsin Department of Corrections 3099 East Washington Avenue Post Office Box 7925 Madison, Wisconsin 53707-7925

Phone: (608) 240-5104 Fax: (608) 240-3310 https://doc.wi.gov The Division of Adult Institutions protects the public through secure and humane treatment of inmates committed to its custody and affords inmates the opportunity to gain skills and insight into their criminal behavior that are needed to support a crime-free life upon release to the community.

State of Wisconsin Department of Corrections