#### Admissions

Releases

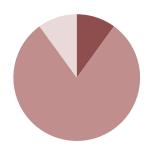
	Male	Female	Total	
New Commitment (State)	11	0	11	
Court order committing Youth to a juvenile correctional facility				
DJC Sanction/Hold	6	0	6	
County Sanction/Hold	2	2	4	
Direct County Referral	2	0	2	
Total	21	2	23	

## Age

	15 and				
	Younger	16	17	18	Over 18
Facility	22.9%	28.6%	36.4%	6.3%	5.8%
Male	23.4%	27.4%	35.2%	7.3%	6.7%
Female	19.5%	36.4%	44.1%	0.0%	0.0%
Community	1.6%	6.2%	17.8%	18.9%	55.5%
Male	1.8%	5.8%	17.5%	18.5%	56.4%
Female	0.0%	9.9%	21.0%	22.2%	46.9%

## New Commitments by County and Type

■ Adult 10% ■ Juvenile 80% ■ SJO 10%



New commitments in January were from the following counties: Dane, Fond Du Lac, Kenosha, Milwaukee, Outagamie

	Male	Female	Total
Transfer to Type 2	11	0	11
Expiration of Commitment	2	0	2
Release from a County Sanction/Hold	3	3	6
Release to County Supervision	3	0	3
Release to DAI	3	0	3
Total	22	3	25

# Race

	Asian/ Pacific		North American		
	Islander	Black	Indian	White	Unknown
Facility	1.5%	62.1%	3.6%	32.1%	0.7%
Male	1.7%	66.9%	1.7%	28.9%	0.8%
Female	0.0%	31.6%	15.8%	52.6%	0.0%
Community	0.0%	52.0%	1.0%	43.0%	4.0%
Male	0.0%	52.7%	1.1%	42.9%	3.3%
Female	0.0%	44.5%	0.0%	44.4%	11.1%

#### Mental Health

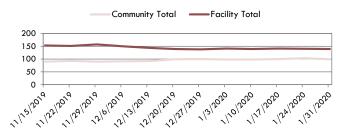
100% of Female Youth at Copper Lake have a mental health condition\*. Of the total female population, 94% have a serious condition.

72% of Male Youth at Lincoln Hills have a mental health condition\*. Of the total male population, 18% have a serious condition.

\*e.g. personality disorder, severe depression

## **Population Trends**

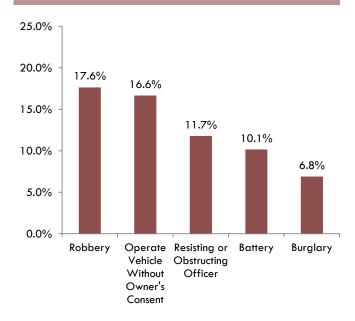




Community numbers include only those youth supervised by DJC upon release.

Facility numbers include both long term (commitments) and short term (sanctions & detention) placements at CLS, LHS, Grow, and MJTC.

## Prominent Offenses for Youth in a Facility



## Youth by County of Commitment (as of 01/31/2020)

County	CLS	LHS	Total
Brown	0	7	7
Dane	1	10	11
Douglas	1	1	2
Fond Du Lac	1	2	3
Kenosha	0	8	8
Langlade	1	0	1
Manitowoc	1	1	2
Marathon	1	3	4
Marinette	1	1	2
Menominee	0	1	1
Milwaukee	4	49	53
Oconto	0	1	1
Oneida	1	1	2
Outagamie	1	2	3
Ozaukee	1	1	2
Portage	1	2	3
Racine	0	1	1
Rock	0	1	1
Sheboygan	0	4	4
St. Croix	1	0	1
Waukesha	1	0	1
Wood	0	1	1
Total	1 <i>7</i>	97	114

To select one county of commitment for the youth, a hierarchy of commitment types were developed:

Adult Prison, Serious Juvenile Offense, Juvenile, Tribal, Other State, and Adult Probation

## **Grow Academy Sales**

The Grow Academy is a residential correctional program consisting of an agriculturally based educational curriculum, community partnerships and cognitive behavioral treatment.

Grow Sales			
October-December 2018	\$1,586.50		
January-March 2019	\$1,212.00		
April-June 2019	\$2,294.74		
July-September 2019	\$2,447.35		

Division of Juvenile Corrections

## Education at CLS/LHS July 2018 – June 2019

High School Achievements	LHS	CLS	Total
Credits Earned	467	57	524
Diplomas Awarded	2	0	2
Equivalency Diplomas Awarded	24	2	26



# Corrections at a Glance

January 2020

#### For further information, contact:

Wisconsin Department of Corrections 3099 East Washington Avenue Post Office Box 8930 Madison, Wisconsin 53708-8930 Phone: (608) 240-5900

Fax: (608) 240-3371

Brochure available online at: www.doc.wi.gov/Pages/DataResearch/DataAndReports We Believe In YOU!

Youth

Our organization

Uniting families and communities

DJC: Building hope to develop healthy youth, caring professionals, strong families, and safe communities.