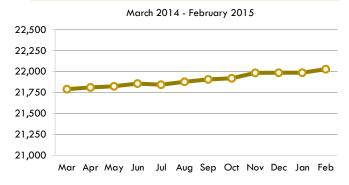
End of Month Inmate Population

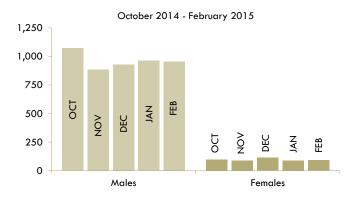
February 2015

Facility	Population
Maximum Security	,
Columbia Cl	832
Dodge CI	1,614
Green Bay Cl	1,067
Taycheedah Cl	806
Waupun Cl	1,248
Wisconsin Secure Program Facility	449
Medium Security	
Fox Lake CI	1,31 <i>7</i>
Jackson Cl	970
Kettle Moraine Cl	1,170
Milwaukee Secure Detention Facility	417
New Lisbon Cl	1,016
Oshkosh Cl	2,041
Prairie Du Chien Cl	515
Racine CI	1,542
Racine Youthful Offender	449
Redgranite CI	1,026
Stanley CI	1,503
Wisconsin Resource Center	366
Minimum Security	
Chippewa Valley CTF	477
Oakhill Cl	662
Strutevant Transitional Facility	136
Correctional Centers male (14)	1,898
Correctional Centers female (3)	481
Contract Beds	27
Total Males	20,699
Total Females	1,330
Grand Total	22,029

Monthly Inmate Population Trend



Admissions to Prison

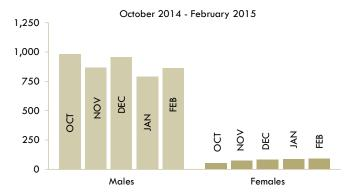


Admissions by Type

February 2015

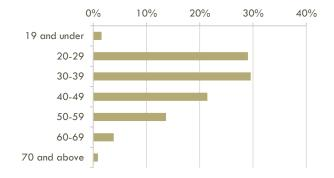
DCC Hold	34%
Revocation, No New Sentence	11%
New Sentence Only	23%
Revocation, New Sentence	28%
Alternative to Revocation	3%
Other	0%

Releases from Prison



Age

	Males	Females
Oldest Inmate	98	78
Youngest Inmate	15	1 <i>7</i>
Average Age	37.74	36.98



Race and Ethnicity

	Males	Females
White	54%	70%
Black	42%	23%
American Indian/Alaskan Native	3%	6%
Asian or Pacific Islander	1%	1%
Ethnicity		
Hispanic or Latino	9%	3%

Mental Health

33% of Male inmates have a mental health condition. Of these \$8%\$ have a serious condition*

78% of Female inmates have a mental health condition. Of these 28% have a serious condition*

^{*}e.g. bipolar disorder, schizophrenia, personality disorder, severe depression

Inmate Programs and Activities

Anger Management	Pre-Release
AODA	Recreation
Cognitive Intervention	Religious Programs
Community Service	Reentry Initiatives
Domestic Violence	Sex Offender Treatment
Parenting	Work Programs

70% of inmates have alcohol or drug abuse (AODA) treatment needs

Education Programs

HSED/GED	English as a Second Language
Career & Technical Education	Special Education
Correspondence Courses	Title 1

Education Enrollment

	Current Enrollment
Academic	1,961
Career and Technical Education	522
Total	2,483

Cost per Inmate

July 1, 2013- June 30, 2014

	Daily	One Year
Males	\$88.29	\$32,313.08
Females	\$115.18	\$42,040.74
	Daily	One Year
Maximum	Daily \$107.06	One Year \$39,075.41
Maximum Medium		

Division of Adult Institutions



Corrections at a Glance

February 2015

For further information, contact:

Wisconsin Department of Corrections 3099 East Washington Avenue Post Office Box 7925 Madison, Wisconsin 53707-7925

Phone: (608) 240-5104 Fax: (608) 240-3310 http://www.wi-doc.com The Division of Adult Institutions protects the public through secure and humane treatment of inmates committed to its custody and affords inmates the opportunity to gain skills and insight into their criminal behavior that are needed to support a crime-free life upon release to the community