#### End of Month Inmate Population

February 2016	
Facility	Population
Maximum Security	
Columbia Cl	819
Dodge Cl	1,620
Green Bay Cl	1,046
Taycheedah Cl	861
Waupun Cl	1,250
Wisconsin Secure Program Facility	428
Medium Security	
Fox Lake Cl	1,330
Jackson CI	981
Kettle Moraine Cl	1,184
Milwaukee Secure Detention Facility	415
New Lisbon Cl	1,033
Oshkosh Cl	2,058
Prairie Du Chien Cl	511
Racine Cl	1,637
Racine Youthful Offender	450
Redgranite Cl	1,014
Stanley Cl	1,551
Wisconsin Resource Center	366
Minimum Security	
Chippewa Valley CTF	486
Oakhill Cl	675
Strutevant Transitional Facility	146
Correctional Centers male (14)	1,934
Correctional Centers female (3)	470
Contract Beds	64
Total Males	20,954
Total Females	1,375
Grand Total	22,329

# Admissions to Prison

1,250

1,000

750

500

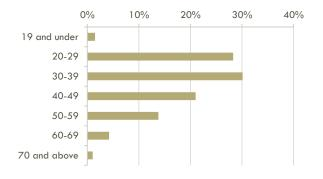
250

0

OCT



	Males	Females
Oldest Inmate	99	79
Youngest Inmate	15	17
Average Age	37.90	37.05



### Race and Ethnicity

	Males	Females
White	53%	70%
Black	42%	23%
American Indian/Alaskan Native	3%	6%
Asian or Pacific Islander	1%	1%
Ethnicity		
Hispanic or Latino	<b>9</b> %	3%

#### Mental Health

34% of Male inmates have a mental health condition. Of these 8% have a serious condition\*

81% of Female inmates have a mental health condition. Of these 30% have a serious condition\*

\*e.g. bipolar disorder, schizophrenia, personality disorder, severe depression

## Admissions by Type

VOV

Males

#### February 2016

October 2015-February 2016

NAL DEC

EB

∧ov ро

NAL

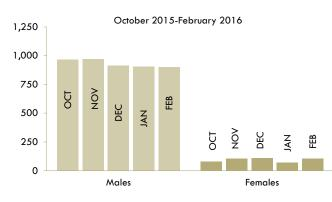
EB

БП

Females

DCC Hold	35%
Revocation, No New Sentence	10%
New Sentence Only	22%
Revocation, New Sentence	29%
Alternative to Revocation	4%
Other	0%

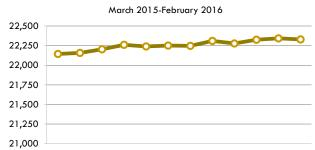
### **Releases from Prison**



#### Mar Apr May Jun Jul Aug Sep Oct Nov Dec Jan Feb

Total Females	
Grand Total	2:

### Monthly Inmate Population Trend



#### **Inmate Programs and Activities**

Anger Management	Pre-Release
AODA	Recreation
Cognitive Intervention	Religious Programs
Community Service	Reentry Initiatives
Domestic Violence	Sex Offender Treatment
Parenting	Work Programs

70% of inmates have alcohol or drug abuse (AODA) treatment needs

#### **Education Programs**

HSED/GED	English as a Second Language
Career & Technical Education	Special Education
Correspondence Courses	Title 1

#### **Education Enrollment**

	Current Enrollment
Academic	2,131
Career and Technical Education	513
Total	2,644

#### Cost per Inmate

July 1, 2014- June 30, 2015

	Daily	One Year
Males	\$88.75	\$32,394.71
Females	\$108.83	\$39,724.00
	Daily	One Year
Maximum	<b>Daily</b> \$101.95	One Year \$37,212.89
Maximum Medium		

## Division of Adult Institutions



For further information, contact:

3099 East Washington Avenue

Madison, Wisconsin 53707-7925

Post Office Box 7925

Phone: (608) 240-5104 Fax: (608) 240-3310 http://www.wi-doc.com

Wisconsin Department of Corrections

## Corrections at a Glance

#### February 2016

#### The Division of Adult Institutions protects the public through secure and humane treatment of inmates committed to its custody and affords inmates the opportunity to gain skills and insight into their criminal behavior that are needed to support a crime-free life upon release to the community