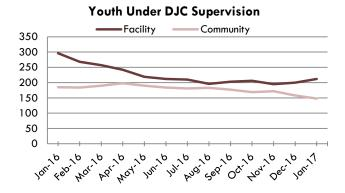
Population Trends



* Institution numbers include both long term (commitments) and short term (sanctions & detention) placements while community numbers include only those youth supervised by DJC upon release.

Commitments by County February 2017

Facility		Community		
County	Youth	County	Youth	
Milwaukee	59.6%	Milwaukee	43.6%	
Brown	5.8%	Dane	8.6%	
Dane	4.6%	Racine	7.1%	
Outagamie	4.6%	Brown	7.1%	
Kenosha	4.2%	Fond Du Lac	4.3%	
Winnebago	3.3%	Kenosha	4.3%	
Portage	2.1%	Ozaukee	3.6%	
Fond Du Lac	1.7%	Calumet	2.1%	
Racine	1.7%	Sheboygan	2.1%	
Rock	1.7%	Wood	2.1%	
Other Counties	10.8%	Other Counties	15.0%	

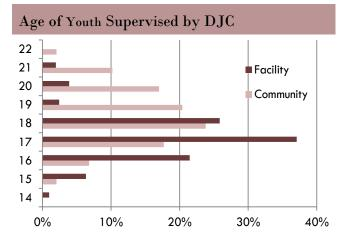
Facility Admissions

January 2017: Admission Type				
	Male	Female	Total	
Direct County Referral to Grow	2		2	
New Commitment (State)	10	1	11	
Court order committing Youth to a juvenile correctional institution				
Sanction/Temporary Hold	13	2	16	
Transfer from Other Facility	6		6	
Transferred from Type 1 Facility or Adult Institution				
Total	31	3	34	

Facility Releases

January 2017: Release Type

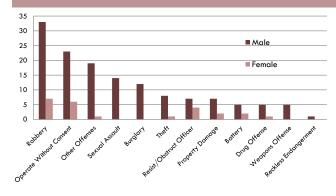
	Male	Female	Total
County Supervision	1	1	2
Expiration of Commitment	3		3
Release from Sanction/Temporary Hold	1	1	2
Release to Interstate Compact	1		1
State Aftercare		1	1
Transfer to DAI	1	1	2
Transfer to Type 1	4		4
Transfer to Type 2 Facility/Program	9	1	10
Total	20	5	25



Race of Youth Supervised by DJC

	Asian/ Pacific Islander	Black	North American Indian	White	Other
Facility	1.1%	71.7 %	5.9%	21.5%	0.0%
Male	1.1%	73.2%	5.5%	20.2%	
Female		59.1%	9.1%	31.8%	
Community	0.7%	56.6%	1.5%	39.3%	0.0%
Male	0.7%	58.8%	1.5%	37.5%	1.5%
Female		33.3%		66.7%	

Offenses for Youth Admitted in CY2016



*Other Offenses include: Criminal Trespassing, Physical Abuse of a Child, False Imprisonment, Strangulation/Suffocation, Disorderly Conduct, Entry into a Locked Vehicle, and Second-degree Reckless Homicide.

Grow Academy Sales

The Grow Academy is a residential correctional program consisting of an agriculturally based educational curriculum, community partnerships and cognitive behavioral treatment.

Grow Sales Calendar Year 2016	
January-March	\$ 1,161.50
April-June	\$ 913.00
July-September	\$ 1,259.00
October-December	\$ 2,060.75
Total	\$ 5,394.25

Education

Academic Achievements — 2015-16 School Year			
Achievement	LHS	CLS	Total
High School Credits Earned	904	126.5	1030.5
High School Diplomas Awarded	20	2	22
High School Equivalency Diplomas Awarded	14	2	16

Evidence Based Practices

Aggression Replacement Training	Mobile Technology
Cognitive Behavioral Treatment	Motivational Interviewing
Families Count	Sex Offender Treatment
Family Engagement	Substance Use Disorder Treatment
Juvenile Cognitive Intervention Program	Supervision Pilot
Mental Health Services	Transitional Independent Living
Mentoring	Trauma-Informed Care

Juvenile Corrections



Corrections at a Glance

February 2017

For further information, contact:

Wisconsin Department of Corrections 3099 East Washington Avenue Post Office Box 8930 Madison, Wisconsin 53708-8930 Phone: (608) 240-5900 Fax: (608) 240-3371

Brochure available online at: www.doc.wi.gov/about/data-and-research/notable-statistics

We Believe In YOU!
Youth
Our organization
Uniting families and communities

DJC: Building hope to develop healthy youth, caring professionals, strong families, and safe communities.