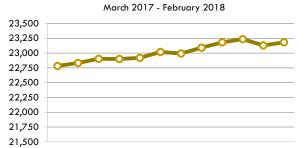
End of Month Inmate Population

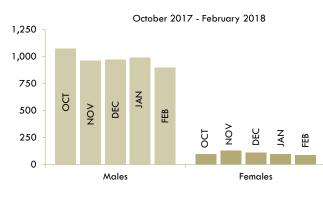
February 2018	
Facility	Population
Maximum Security	
Columbia Cl	838
Dodge Cl	1,698
Green Bay Cl	1,084
Taycheedah Cl	905
Waupun Cl	1,256
Wisconsin Secure Program Facility	483
Medium Security	
Fox Lake Cl	1,341
Jackson Cl	972
Kettle Moraine Cl	1,179
Milwaukee Secure Detention Facility	438
New Lisbon Cl	1,030
Oshkosh Cl	2,036
Prairie Du Chien Cl	509
Racine Cl	1,664
Racine Youthful Offender CF	447
Redgranite Cl	1,016
Stanley Cl	1,570
Wisconsin Resource Center	354
Minimum Security	
Chippewa Valley CTF	474
Oakhill Cl	710
Strutevant Transitional Facility	145
Correctional Centers male (14)	1,965
Correctional Centers female (2)	593
Contract Beds	475
Total Males	21,645
Total Females	1,537
Grand Total	23,182

Monthly Inmate Population Trend



Admissions to Prison

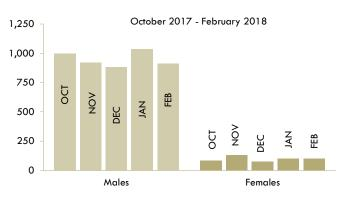
Age

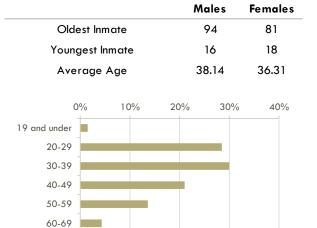


Releases by Type

Total Releases	1,014
Mandatory Release/Extended Supervision	66%
Released from DCC Hold	23%
Released from ATR	4%
Discharged from Sentence	4%
Paroled	2%
Other	<1%

Releases from Prison





Race and Ethnicity

70 and above

	Males	Females
White	52%	69%
Black	43%	22%
American Indian/Alaskan Native	4%	8%
Asian or Pacific Islander	1%	1%
Ethnicity		
Hispanic or Latino	9%	3%

Highest Grade Completed

	Males	Females
< 9th Grade	4%	3%
9th - 12th Grade no HSED	26%	22%
HSED/GED	47%	44%
Some Grad or Voc.	17%	24%
Associates, Bachelors, Masters, or PhD.	5%	6%
Unknown	2%	1%

Mar Apr May Jun Jul Aug Sep Oct Nov Dec Jan Feb

Mental Health

37% of Male inmates have a mental health condition. Of these \$8% have a serious condition*

82% of Female inmates have a mental health condition. Of these 28% have a serious condition*

*e.g. bipolar disorder, schizophrenia, personality disorder, severe depression

Education Enrollment

	Current Enrollment
Academic	2,064
Career and Technical Education	611
Total	2,675

Inmate Programs and Activities

Anger Management	Pre-Release
SUD/AODA	Recreation
Cognitive Intervention	Religious Programs
Community Service	Reentry Initiatives
Domestic Violence	Sex Offender Treatment
Parenting	Work Programs

70% of inmates have substance use disorder (SUD) treatment needs

Cost per Inmate

July 1, 2016 - June 30, 2017

	Daily	One Year
Males	\$89	\$32,340
Females	\$106	\$38,643
Facilities by Security Level	Daily	One Year
Facilities by Security Level Maximum	Daily \$105	One Year \$233,409,387
Facilities by Security Level Maximum Medium	•	

Division of Adult Institutions



For further information, contact:

3099 East Washington Avenue

Madison, Wisconsin 53707-7925

Post Office Box 7925

Phone: (608) 240-5104 Fax: (608) 240-3310 https://doc.wi.gov

Wisconsin Department of Corrections

Corrections at a Glance

February 2018

The Division of Adult Institutions protects the public through secure and humane treatment of inmates committed to its custody and affords inmates the opportunity to gain skills and insight into their criminal behavior that are needed to support a crime-free life upon release to the community