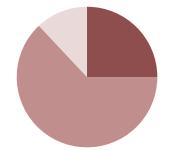
Admissions

	Male	Female	Total	
New Commitment (State)	8	0	8	
Court order committing Youth to a j	uvenile corr	ectional instit	ution	
Sanction/Temporary Hold	11	1	12	
County Referral	2	0	2	
Change of Placement	1	0	1	
Youth returning to a facility without a new commitment				
Transfer From Another Facility	2	0	2	
Transferred from Type 1 Facility or Adult Institution				
Total	24	1	25	

New Commitments by County and Type

■Adult 25% ■Juvenile 63% ■SJO 12%



New commitments in February were from the following counties: Fond Du Lac, Kenosha, Milwaukee, and Racine

Releases

	Male	Female	Total
County Supervision	5	4	9
Expiration of Commitment	6	0	6
Release from Sanction/Temporary Hold	2	0	2
Transfer to DAI	3	0	3
Transfer to Type 1	2	0	2
Transfer to Type 2 Facility/Program	7	0	7
Total	25	4	29

Age

	15 and Younger	16	17	18	Over 18
Facility	22.2%	33.0%	31.8%	8.5%	4.5%
Male	20.1%	32.9%	32.9%	9.1%	4.9%
Female	50.0%	33.3%	16.7%	0.0%	0.0%
Community	3.9 %	7.8 %	9.3 %	27 .1%	51.9%
Male	4.2%	7.6%	10.2%	25.4%	52.5%
Female	0.0%	9.1%	0.0%	45.5%	45.5%

Race

	Asian/ Pacific Islander	Black	North American Indian	White	Unknown
Facility	0.0%	72.2%	1.1%	25.0 %	1.7%
Male	0.0%	72.6%	0.6%	25.0%	1.8%
Female	0.0%	66.7%	8.3%	25.0%	0.0%
Community	0.8%	49.6 %	3.9 %	41.9 %	3.9 %
Male	0.8%	50.0%	4.2%	40.7%	4.2%
Female	0.0%	45.5%	0.0%	54.5%	0.0%

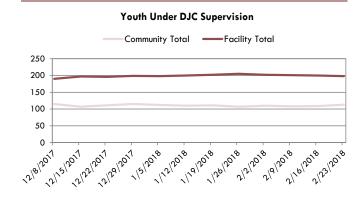
Mental Health

92% of Female Youth at Copper Lake have a mental health condition*. Of the total female population, 75% have a serious condition.

78% of Male Youth at Lincoln Hills have a mental health condition*. Of the total male population, 28% have a serious condition.

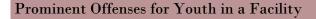
*e.g. personality disorder, severe depression

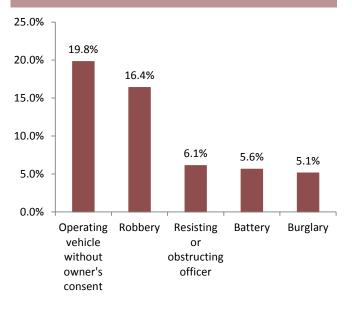
Population Trends



Community numbers include only those youth supervised by DJC upon release.

Facility numbers include both long term (commitments) and short term (sanctions & detention) placements at CLS, LHS, Grow, and MJTC.





Youth by County of Commitment (as of 2/23/2018)

County	CLS	LHS	Total
Brown	2	4	6
Calumet	0	1	1
Dane	0	5	5
Douglas	0	1	1
Eau Claire	0	1	1
Fond Du Lac	0	4	4
lron	0	1	1
Kenosha	1	8	9
Lincoln	2	0	2
Manitowoc	0	1	1
Marathon	0	1	1
Marinette	1	2	3
Milwaukee	7	84	91
Monroe	0	2	2
Oconto	1	5	6
Oneida	0	1	1
Outagamie	0	1	1
Polk	0	1	1
Portage	1	3	4
Racine	0	2	2
Rock	0	1	1
Sauk	0	2	2
Sheboygan	0	1	1
St. Croix	1	0	1
Taylor	0	1	1
Walworth	0	2	2
Waukesha	1	6	7
Total	17	141	158

To select one county of commitment for the youth, a hierarchy of commitment types was developed:

Adult Prison, Serious Juvenile Offense, Juvenile, Tribal, Other State, and Adult Probation

Grow Academy Sales

The Grow Academy is a residential correctional program consisting of an agriculturally based educational curriculum, community partnerships and cognitive behavioral treatment.

2017 Grow Sales				
January-March \$2,144.00				
April-June	\$2,413.00			
July-September	\$1,405.50			
October-December	\$1,792.28			

Education at CLS/LHS	July 2016 — June 2017			
High School Achievements	LHS	CLS	Total	
Credits Earned	484.5	75.25	559.75	
Diplomas Awarded	7	1	8	
Equivalency Diplomas Awarded	21	5	26	

Division of Juvenile Corrections



Corrections at a Glance

February 2018

For further information, contact:

Wisconsin Department of Corrections 3099 East Washington Avenue Post Office Box 8930 Madison, Wisconsin 53708-8930 Phone: (608) 240-5900 Fax: (608) 240-3371

Brochure available online at: www.doc.wi.gov/Pages/DataResearch/DataAndReports

We Believe In YOU!

Youth

Our organization Uniting families and communities

DJC: Building hope to develop healthy youth, caring professionals, strong families, and safe communities.