Admissions

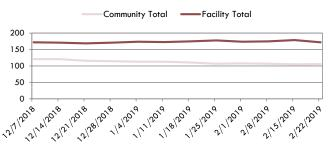
	Male	Female	Total	
New Commitment (State)	7	0	7	
Court order committing Youth to a juvenile correctional facility				
Change of Placement	1	0	1	
Youth returning to a facility without a new commitment				
DJC Sanction/Hold	6	0	6	
County Sanction/Hold	2	1	3	
Direct County Referral	3	0	3	
Total	19	1	20	

Age

	15 and Younger	16	17	18	Over 18
Facility	18.8%	30.0%	40.6%	3.5%	7.1%
Male	18.6%	27.6%	42.3%	3.9%	7.7%
Female	21.4%	57.1%	21.5%	0.0%	0.0%
Community	0.0%	6.8%	16.5%	21.4%	55.3%
Male	0.0%	6.3%	17.9%	23.2%	52.6%
Female	0.0%	12.5%	0.0%	0.0%	87.5%

Population Trends



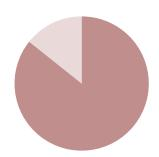


Community numbers include only those youth supervised by DJC upon release.

Facility numbers include both long term (commitments) and short term (sanctions & detention) placements at CLS, LHS, Grow, and MJTC.

New Commitments by County and Type



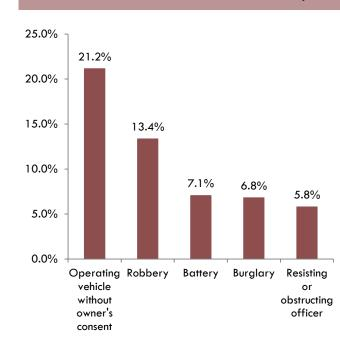


New commitments in February were from the following counties: Brown, Dane, Kenosha, Milwaukee

Race

	Asian/ Pacific		North American		
	Islander	Black	Indian	White	Unknown
Facility	0.6%	69.4%	4.1%	25.3%	0.6%
Male	0.6%	71.2%	3.8%	24.4%	0.0%
Female	0.0%	50.0%	7.2%	35.7%	7.1%
Community	0.0%	55.4%	1.9%	40.8%	1.9%
Male	0.0%	55.8%	2.1%	40.0%	2.1%
Female	0.0%	50.0%	0.0%	50.0%	0.0%

Prominent Offenses for Youth in a Facility



Releases

	Male	Female	Total
Transfer to Type 2	7	0	7
Expiration of Commitment	6	1	7
Release from a County Sanction/Hold	2	0	2
Release to County Supervision	6	2	8
Graduated from Grow Program	1	0	1
Terminated from Grow Program	1	0	1
Release to DAI	1	0	1
Total	24	3	27

Mental Health

92% of Female Youth at Copper Lake have a mental health condition*. Of the total female population, 69% have a serious condition.

70% of Male Youth at Lincoln Hills have a mental health condition*. Of the total male population, 23% have a serious condition.

^{*}e.g. personality disorder, severe depression

Youth by County of Commitment (as of 2/28/2019)

County	CLS	LHS	Total
Adams	0	1	1
Brown	0	10	10
Dane	3	13	16
Douglas	0	1	1
Fond Du Lac	0	2	2
Kenosha	1	5	6
Manitowoc	0	1	1
Marinette	0	1	1
Milwaukee	4	79	83
Onedia	1	1	2
Outagamie	0	1	1
Ozaukee	1	0	1
Portage	0	1	1
Price	0	1	1
Racine	0	7	7
Rock	0	1	1
Shawano	2	0	2
Sheboygan	0	1	1
Taylor	0	1	1
Walworth	0	1	1
Waukesha	1	0	1
Wood	0	1	1
Total	13	129	142

To select one county of commitment for the youth, α hierarchy of commitment types was developed:

Adult Prison, Serious Juvenile Offense, Juvenile, Tribal, Other State, and Adult Probation

Grow Academy Sales

The Grow Academy is a residential correctional program consisting of an agriculturally based educational curriculum, community partnerships and cognitive behavioral treatment.

2018 Grow Sales				
January-March 2018	\$1,165.25			
April-June 2018	\$2,228.80			
July-September 2018	\$3,138.25			
October-December 2018	\$1,586.50			

Division of Juvenile Corrections

Education at CLS/LHS

July 2017 - June 2018

High School Achievements	LHS	CLS	Total
Credits Earned	248.75	38.5	287.25
Diplomas Awarded	1	1	2
Equivalency Diplomas Awarded	26	1	27



Corrections at a Glance

February 2019

For further information, contact:

Wisconsin Department of Corrections 3099 East Washington Avenue Post Office Box 8930 Madison, Wisconsin 53708-8930

Phone: (608) 240-5900 Fax: (608) 240-3371

Brochure available online at: www.doc.wi.gov/Pages/DataResearch/DataAndReports We Believe In YOU!

Youth

Our organization

Uniting families and communities

DJC: Building hope to develop healthy youth, caring professionals, strong families, and safe communities.