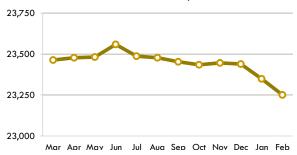
End of Month Inmate Population*

February 2020

Facility	Population
Maximum Security	
Columbia CI	830
Dodge Cl	1,631
Green Bay Cl	1,071
Taycheedah CI	912
Waupun CI	1,233
Wisconsin Secure Program Facility	478
Wisconsin Resource Center	373
Medium Security	
Fox Lake CI	1,346
Jackson Cl	986
Kettle Moraine Cl	1,184
Milwaukee Secure Detention Facility	435
New Lisbon CI	1,032
Oshkosh Cl	2,041
Prairie du Chien Cl	518
Racine CI	1,667
Racine Youthful Offender CF	457
Redgranite CI	1,007
Stanley Cl	1,575
Minimum Security	
Chippewa Valley CTF	468
Oakhill Cl	763
Sturtevant Transitional Facility	148
Correctional Centers male (14)	2,007
Correctional Centers female (2)	543
Contract Beds	546
Grand Total	23,251
Total Males	21,757
Total Females	1,494

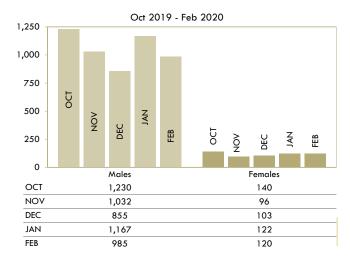
Monthly Inmate Population Trend



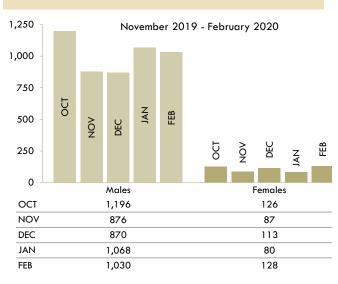


^{*}As of the last Friday of each month

Admissions to Prison



Releases from Prison



Total Releases	1,158
Mandatory Release/Extended Supervision	59%
Released from DCC Hold	26%
Released from ATR	10%
Discharged from Sentence	3%
Paroled	2%

Age

	Males	Females
Oldest Inmate	96	80
Youngest Inmate	18	18
Average Age	39	37
Category		
19 and younger	240	8
20-29	5,498	389
30-39	6,936	561
40-49	4,577	298
50-59	2,957	176
60-69	1,244	49
70 and older	310	10

Race and Ethnicity

	Males	Females
White	51%	70%
Black	44%	22%
American Indian/Alaskan Native	4%	8%
Asian or Pacific Islander	1%	1%
Ethnicity		
Hispanic or Latino	8%	3%

Highest Grade Completed

	Males	Females
< 9th Grade	4%	3%
9th - 12th Grade no HSED	26%	22%
HSED/GED	46%	43%
Some Grad or Voc.	18%	24%
Associates, Bachelors, Masters, or PhD.	5%	8%
Unknown	1%	1%

Mental Health

39% of Male inmates have a mental health condition.

Of these, 7% have a serious condition.*

88% of Female inmates have a mental health condition.

Of these, 33% have a serious condition.*

*e.g. bipolar disorder, schizophrenia, personality disorder, severe depression

Education

	Awards
HSED	16
GED	10
Total	26

Inmate Programs and Activities

Adult Basic Education	Pre-Release
Anger Management	Recreation
Career Technical Education	Reentry Initiatives
Cognitive Behavioral Programs	Religious Programs
Community Service	Sex Offender Treatment
Domestic Violence	Substance Use Disorder
Parenting	Work Programs

Cost per Inmate

July 1, 2018 - June 30, 2019

	Daily	One Year
Males	\$90	\$32,767
Females	\$103	\$37,743
Facilities by Security Level	Daily	One Year
Facilities by Security Level	Daily \$110	One Year \$40,175
· · · · · · · · · · · · · · · · · · ·	•	

Division of Adult Institutions



Corrections at a Glance

February 2020

For further information, contact:

Wisconsin Department of Corrections 3099 East Washington Avenue Post Office Box 7925 Madison, Wisconsin 53707-7925

Phone: (608) 240-5104 Fax: (608) 240-3310 https://doc.wi.gov The Division of Adult Institutions protects the public through secure and humane treatment of inmates committed to its custody and affords inmates the opportunity to gain skills and insight into their criminal behavior that are needed to support a crime-free life upon release to the community.