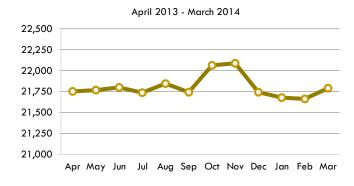
End of Month Inmate Population

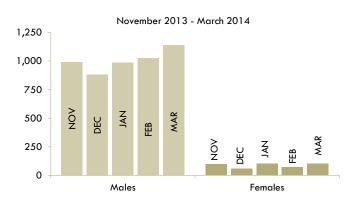
March 2014

Facility	Population
Maximum Security	
Columbia CI	828
Dodge CI	1,605
Green Bay Cl	1,090
Taycheedah Cl	745
Waupun Cl	1,250
Wisconsin Secure Program Facility	489
Medium Security	
Fox Lake CI	1,334
Jackson CI	989
Kettle Moraine Cl	1,168
Milwaukee Secure Detention Facility	325
New Lisbon CI	1,023
Oshkosh CI	2,032
Prairie Du Chien Cl	507
Racine CI	1,565
Racine Youthful Offender	450
Redgranite CI	1,029
Stanley CI	1,540
Wisconsin Resource Center	337
Minimum Security	
Chippewa Valley CTF	478
Oakhill CI	668
Strutevant Transitional Facility	146
Correctional Centers male (14)	1,729
Correctional Centers female (3)	438
Contract Beds	34
Total Males	20,578
Total Females	1,221
Grand Total	21,799

Monthly Inmate Population Trend



Admissions to Prison

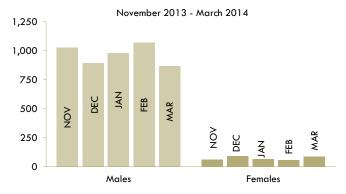


Admissions by Type

March 2014

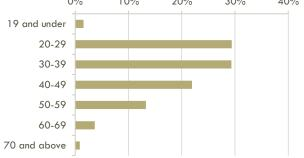
DCC Hold	40%
Revocation, No New Sentence	8%
New Sentence, No Revocation	22%
Revocation, New Sentence	26%
Alternative to Revocation	4%
Other	0%

Releases from Prison



Age

		Male	s Fe	male	s
Oldest Inr	mate	97		84	
Youngest li	nmate	15		17	
Average	Age	37.0	•	37.0	
0%	10%	20%	30%		40%



Race and Ethnicity

Males	Females
50%	69%
45%	23%
3%	7%
1%	1%
10%	4%
	50% 45% 3% 1%

Mental Health

32% of Male inmates have a mental health condition. Of these 7% have a serious condition*

75% of Female inmates have a mental health condition. Of these 25% have a serious condition*

*e.g. bipolar disorder, schizophrenia, personality disorder, severe depression

Inmate Programs and Activities

Anger Management	Pre-Release
AODA	Recreation
Cognitive Intervention	Religious Programs
Community Service	Reentry Initiatives
Domestic Violence	Sex Offender Treatment
Parenting	Work Programs

70% of inmates have alcohol or drug abuse (AODA) treatment needs

Education Programs

HSED/GED	English as a Second Language
Career & Technical Education	Special Education
Correspondence Courses	Title 1

Education Enrollment

	Current Enrollment
Academic	1,730
Career and Technical Education	613
Total	2,343

Cost per Inmate

July 1, 2012- June 30, 2013

	Daily	One Year
Males	\$86.42	\$32,582.74
Females	\$113.44	\$41,404.73
	Daily	One Year
Maximum	Daily \$104.44	One Year \$38,225.08
Maximum Medium	· · · · · · · · · · · · · · · · · · ·	

Division of Adult Institutions



Corrections at a Glance

March 2014

For further information, contact:

Wisconsin Department of Corrections 3099 East Washington Avenue Post Office Box 7925 Madison, Wisconsin 53707-7925

Phone: (608) 240-5104 Fax: (608) 240-3310 http://www.wi-doc.com The Division of Adult Institutions protects the public through secure and humane treatment of inmates committed to its custody and affords inmates the opportunity to gain skills and insight into their criminal behavior that are needed to support a crime-free life upon release to the community