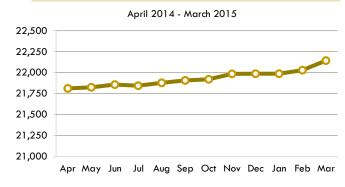
End of Month Inmate Population

March 2015

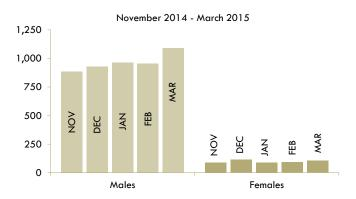
Facility	Population
Maximum Security	
Columbia CI	830
Dodge CI	1,617
Green Bay Cl	1,061
Taycheedah Cl	806
Waupun CI	1,249
Wisconsin Secure Program Facility	460
Medium Security	
Fox Lake CI	1,319
Jackson CI	965
Kettle Moraine Cl	1,181
Milwaukee Secure Detention Facility	445
New Lisbon CI	1,017
Oshkosh Cl	2,049
Prairie Du Chien Cl	516
Racine CI	1,558
Racine Youthful Offender	450
Redgranite CI	1,013
Stanley CI	1,510
Wisconsin Resource Center	378
Minimum Security	
Chippewa Valley CTF	484
Oakhill CI	664
Strutevant Transitional Facility	151
Correctional Centers male (14)	1,916
Correctional Centers female (3)	482
Contract Beds	23
Total Males	20,813
Total Females	1,331
Grand Total	22,144

^{*}includes 2 female inmates in DCI infirmary

Monthly Inmate Population Trend



Admissions to Prison

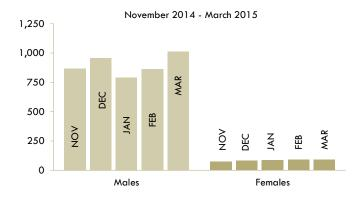


Admissions by Type

March 2015

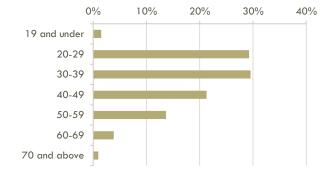
DCC Hold	35%
Revocation, No New Sentence	7%
New Sentence Only	22%
Revocation, New Sentence	29%
Alternative to Revocation	6%
Other	1%

Releases from Prison



Age

	Males	Females
Oldest Inmate	98	78
Youngest Inmate	15	17
Average Age	37.72	37.16



Race and Ethnicity

	Males	Females
White	54%	70%
Black	42%	23%
American Indian/Alaskan Native	3%	6%
Asian or Pacific Islander	1%	1%
Ethnicity		
Hispanic or Latino	9%	3%

Mental Health

33% of Male inmates have a mental health condition. Of these \$8% have a serious condition $\!\!^*$

78% of Female inmates have a mental health condition. Of these 28% have a serious condition*

^{*}e.g. bipolar disorder, schizophrenia, personality disorder, severe depression

Inmate Programs and Activities

Pre-Release
Recreation
Religious Programs
Reentry Initiatives
Sex Offender Treatment
Work Programs

70% of inmates have alcohol or drug abuse (AODA) treatment needs

Education Programs

HSED/GED	English as a Second Language
Career & Technical Education	Special Education
Correspondence Courses	Title 1

Education Enrollment

	Current Enrollment
Academic	1,975
Career and Technical Education	491
Total	2,466

Cost per Inmate

July 1, 2013- June 30, 2014

	Daily	One Year
Males	\$88.29	\$32,313.08
Females	\$115.18	\$42,040.74
	Daily	One Year
Maximum	Daily \$107.06	One Year \$39,075.41
Maximum Medium		

Division of Adult Institutions



Corrections at a Glance

March 2015

For further information, contact:

Wisconsin Department of Corrections 3099 East Washington Avenue Post Office Box 7925 Madison, Wisconsin 53707-7925

Phone: (608) 240-5104 Fax: (608) 240-3310 http://www.wi-doc.com The Division of Adult Institutions protects the public through secure and humane treatment of inmates committed to its custody and affords inmates the opportunity to gain skills and insight into their criminal behavior that are needed to support a crime-free life upon release to the community