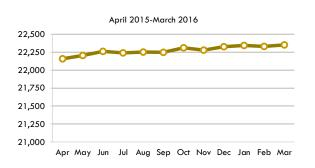
End of Month Inmate Population

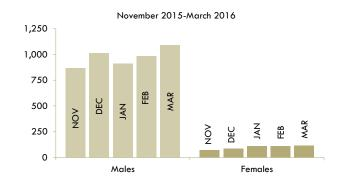
March 2016

Facility	Population
Maximum Security	
Columbia CI	826
Dodge CI	1,620
Green Bay Cl	1,055
Taycheedah Cl	861
Waupun CI	1,255
Wisconsin Secure Program Facility	422
Medium Security	
Fox Lake CI	1,319
Jackson CI	981
Kettle Moraine CI	1,184
Milwaukee Secure Detention Facility	422
New Lisbon CI	1,032
Oshkosh Cl	2,053
Prairie Du Chien Cl	508
Racine CI	1,644
Racine Youthful Offender	450
Redgranite CI	1,023
Stanley CI	1 , 575
Wisconsin Resource Center	368
Minimum Security	
Chippewa Valley CTF	499
Oakhill CI	681
Strutevant Transitional Facility	140
Correctional Centers male (14)	1,898
Correctional Centers female (3)	465
Contract Beds	69
Total Males	20,983
Total Females	1,367
Grand Total	22,350

Monthly Inmate Population Trend



Admissions to Prison

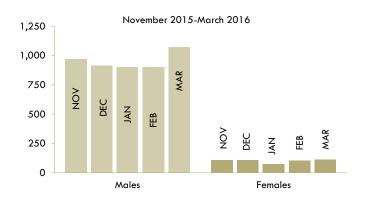


Admissions by Type

March 2016

DCC Hold	35%
Revocation, No New Sentence	9%
New Sentence Only	21%
Revocation, New Sentence	29%
Alternative to Revocation	6%
Other	0%

Releases from Prison



Age

			Males	Females
Oldest Ir	nmate		99	79
Youngest	Inmate		16	1 <i>7</i>
Average	e Age		37.89	36.87
0%	10%	20%	30%	40%
19 and under				
20-29				
30-39				
40-49				
50-59				
60-69	ı			
70 and above				

Race and Ethnicity

	Males	Females
White	53%	70%
Black	42%	23%
American Indian/Alaskan Native	4%	6%
Asian or Pacific Islander	1%	1%
Ethnicity		
Hispanic or Latino	9%	3%

Mental Health

34% of Male inmates have a mental health condition. Of these \$8%\$ have a serious condition*

81% of Female inmates have a mental health condition. Of these 30% have a serious condition*

*e.g. bipolar disorder, schizophrenia, personality disorder, severe depression

Inmate Programs and Activities

Anger Management	Pre-Release
AODA	Recreation
Cognitive Intervention	Religious Programs
Community Service	Reentry Initiatives
Domestic Violence	Sex Offender Treatment
Parenting	Work Programs

70% of inmates have alcohol or drug abuse (AODA) treatment needs

Education Programs

HSED/GED	English as a Second Language
Career & Technical Education	Special Education
Correspondence Courses	Title 1

Education Enrollment

	Current Enrollment
Academic	2,180
Career and Technical Education	516
Total	2,696

Cost per Inmate

July 1, 2014- June 30, 2015

	Daily	One Year
Males	\$88.75	\$32,394.71
Females	\$108.83	\$39,724.00
	Daily	One Year
Maximum	\$101.95	\$37,212.89
Medium	\$82.41	\$30,080.87

Division of Adult Institutions



Corrections at a Glance

March 2016

For further information, contact:

Wisconsin Department of Corrections 3099 East Washington Avenue Post Office Box 7925 Madison, Wisconsin 53707-7925

Phone: (608) 240-5104 Fax: (608) 240-3310 http://www.wi-doc.com The Division of Adult Institutions protects the public through secure and humane treatment of inmates committed to its custody and affords inmates the opportunity to gain skills and insight into their criminal behavior that are needed to support a crime-free life upon release to the community