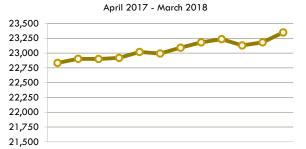
#### End of Month Inmate Population

March 2018	
Facility	Population
Maximum Security	
Columbia Cl	842
Dodge Cl	1,707
Green Bay Cl	1,078
Taycheedah Cl	928
Waupun Cl	1,256
Wisconsin Secure Program Facility	486
Medium Security	
Fox Lake Cl	1,343
Jackson Cl	981
Kettle Moraine Cl	1,181
Milwaukee Secure Detention Facility	457
New Lisbon Cl	1,051
Oshkosh Cl	2,056
Prairie Du Chien Cl	514
Racine Cl	1,655
Racine Youthful Offender CF	450
Redgranite Cl	1,025
Stanley Cl	1,585
Wisconsin Resource Center	350
Minimum Security	
Chippewa Valley CTF	492
Oakhill Cl	720
Strutevant Transitional Facility	147
Correctional Centers male (14)	1,969
Correctional Centers female (2)	593
Contract Beds	482
Total Males	21,787
Total Females	1,561
Grand Total	23,348

#### Monthly Inmate Population Trend



Apr May Jun Jul Aug Sep Oct Nov Dec Jan Feb Mar

## Admissions to Prison

VOV

**Releases by Type** 

**Total Releases** 

Released from DCC Hold

Released from ATR

DEC

1,250

1,000 750

500

250 0 November 2017 - March 2018

MAR

NOV

Ы

١ĂΝ ŝ

Females

JAN EB

Males



MAR

1,043

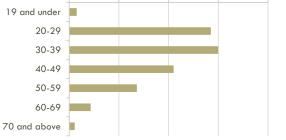
53%

28%

12% 4%

1% 0%

		м	ales	Females
Oldest l	nmate		94	81
Youngest	Inmate		16	18
Averag	e Age	3	8.15	36.39
0%	10%	20%	30%	40%
19 and under				
20-29				
30-39				
40-49				
50-59				



#### Race and Ethnicity

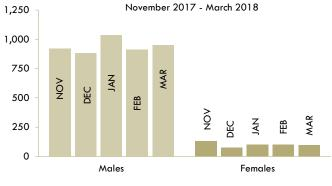
	Males	Females
White	52%	69%
Black	43%	22%
American Indian/Alaskan Native	4%	8%
Asian or Pacific Islander	1%	1%
Ethnicity		
Hispanic or Latino	<b>9</b> %	3%

### Highest Grade Completed

	Males	Females
< 9th Grade	4%	3%
9th - 12th Grade no HSED	26%	22%
HSED/GED	46%	44%
Some Grad or Voc.	17%	24%
Associates, Bachelors, Masters, or PhD.	5%	6%
Unknown	2%	1%

# Discharged from Sentence Paroled Other **Releases from Prison**

Mandatory Release/Extended Supervision



### Mental Health

37% of Male inmates have a mental health condition. Of these \$8% have a serious condition\*

82% of Female inmates have a mental health condition. Of these 28% have a serious condition\*

\*e.g. bipolar disorder, schizophrenia, personality disorder, severe depression

#### **Education Enrollment**

	Current Enrollment
Academic	2,032
Career and Technical Education	609
Total	2,641

#### **Inmate Programs and Activities**

Anger Management	Pre-Release
SUD/AODA	Recreation
Cognitive Intervention	Religious Programs
Community Service	Reentry Initiatives
Domestic Violence	Sex Offender Treatment
Parenting	Work Programs

70% of inmates have substance use disorder (SUD) treatment needs

#### Cost per Inmate

#### July 1, 2016 - June 30, 2017

	Daily	One Year
Males	\$89	\$32,340
Females	\$106	\$38,643
Facilities by Security Level	Daily	One Year
		Une rear
Maximum	\$105	\$233,409,387
Maximum Medium	\$105 \$84	

# Division of Adult Institutions



## Corrections at a Glance

#### March 2018

#### For further information, contact:

Wisconsin Department of Corrections 3099 East Washington Avenue Post Office Box 7925 Madison, Wisconsin 53707-7925

Phone: (608) 240-5104 Fax: (608) 240-3310 https://doc.wi.gov The Division of Adult Institutions protects the public through secure and humane treatment of inmates committed to its custody and affords inmates the opportunity to gain skills and insight into their criminal behavior that are needed to support a crime-free life upon release to the community