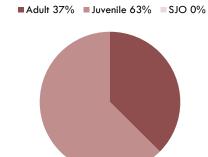
Admissions

	Male	Female	Total	
New Commitment (State)	8	0	8	
Court order committing Youth to a j	uvenile corr	ectional instit	ution	
Sanction/Temporary Hold	5	1	6	
County Referral	1	0	1	
Change of Placement	4	0	4	
Youth returning to a facility without a new commitment				
Transfer From Another Facility	12	0	12	
Transferred from Type 1 Facility or Adult Institution				
Total	30	1	31	

New Commitments by County and Type



New commitments in March were from the following counties: Brown, Milwaukee, Racine, and Rock

Releases

	Male	Female	Total
County Supervision	12	1	13
Expiration of Commitment	6	0	6
Release from Sanction/Temporary Hold	0	0	0
Transfer to DAI	2	0	2
Transfer to Type 1	10	1	11
Transfer to Type 2 Facility/Program	15	1	16
Total	45	3	48

Age

	15 and Younger	16	1 <i>7</i>	18	Over 18
Facility	22.6%	31.6%	34.5%	7.9 %	3.4%
Male	20.7%	31.7%	35.4%	8.5%	3.7%
Female	46.2%	30.8%	23.1%	0.0%	0.0%
Community	3.1%	4.6%	9.2%	28.2%	55.0%
Male	3.3%	4.9%	9.8%	27.0%	54.9%
Female	0.0%	0.0%	0.0%	44.4%	55.6%

Race

	Asian/ Pacific		North American		
	Islander	Black	Indian	White	Unknown
Facility	0.0%	73.4%	0.6%	23.7%	2.3%
Male	0.0%	74.4%	0.0%	23.2%	2.4%
Female	0.0%	61.5%	7.7%	30.8%	0.0%
Community	0.8%	50.4%	3.1%	41.2%	4.6%
Male	0.8%	50.0%	3.3%	41.0%	4.9%
Female	0.0%	55.6%	0.0%	44.4%	0.0%

Mental Health

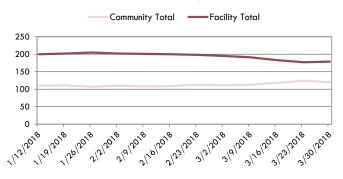
92% of Female Youth at Copper Lake have a mental health condition*. Of the total female population, 75% have a serious condition.

78% of Male Youth at Lincoln Hills have a mental health condition*. Of the total male population, 28% have a serious condition.

*e.g. personality disorder, severe depression

Population Trends

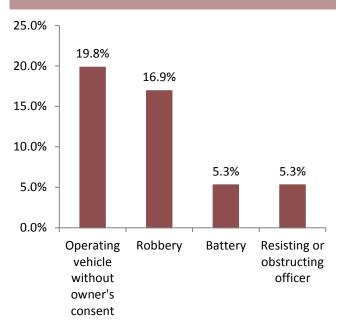
Youth Under DJC Supervision



Community numbers include only those youth supervised by DJC upon release.

Facility numbers include both long term (commitments) and short term (sanctions & detention) placements at CLS, LHS, Grow, and MJTC.

Prominent Offenses for Youth in a Facility



Youth by County of Commitment (as of 3/31/2018)

County	CLS	LHS	Total
Brown	0	5	5
Calumet	0	1	1
Dane	0	5	5
Douglas	0	1	1
Fond Du Lac	0	3	3
Iron	0	1	1
Kenosha	1	8	9
Manitowoc	0	1	1
Marinette	1	1	2
Milwaukee	7	86	93
Monroe	0	1	1
Oconto	1	4	5
Portage	1	2	3
Racine	0	2	2
Rock	0	2	2
Sauk	0	1	1
Sheboygan	0	2	2
St. Croix	1	0	1
Taylor	0	1	1
Walworth	0	2	2
Waukesha	1	4	5
Wood	0	1	1
Total	13	134	147

To select one county of commitment for the youth, a hierarchy of commitment types was developed:

Adult Prison, Serious Juvenile Offense, Juvenile, Tribal, Other State, and Adult Probation

Grow Academy Sales

The Grow Academy is a residential correctional program consisting of an agriculturally based educational curriculum, community partnerships and cognitive behavioral treatment.

2017 Grow Sales			
January-March	\$2,144.00		
April-June	\$2,413.00		
July-September	\$1,405.50		
October-December	\$1,792.28		

Education at CLS/LHS

July 2016 - June 2017

High School Achievements	LHS	CLS	Total
Credits Earned	484.5	75.25	559.75
Diplomas Awarded	7	1	8
Equivalency Diplomas Awarded	21	5	26

Division of **Juvenile Corrections**



Corrections at a Glance

March 2018

For further information, contact:

Wisconsin Department of Corrections 3099 East Washington Avenue Post Office Box 8930 Madison, Wisconsin 53708-8930

Phone: (608) 240-5900 Fax: (608) 240-3371

Brochure available online at: www.doc.wi.gov/Pages/DataResearch/DataAndReports We Believe In YOU!

Youth

Our organization

Uniting families and communities

DJC: Building hope to develop healthy youth, caring professionals, strong families, and safe communities.