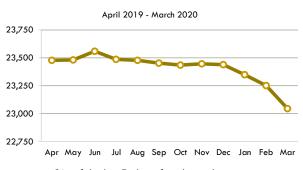
End of Month Inmate Population*

March 2020

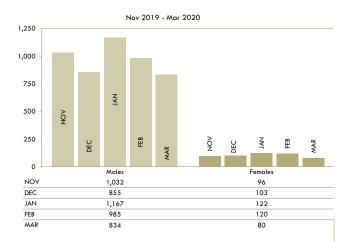
March 2020	
Facility	Population
Maximum Security	
Columbia CI	823
Dodge CI	1,627
Green Bay Cl	1,065
Taycheedah CI	875
Waupun Cl	1,229
Wisconsin Secure Program Facility	475
Wisconsin Resource Center	370
Medium Security	
Fox Lake CI	1,333
Jackson Cl	996
Kettle Moraine Cl	1,181
Milwaukee Secure Detention Facility	399
New Lisbon CI	1,045
Oshkosh CI	2,030
Prairie du Chien Cl	522
Racine CI	1,653
Racine Youthful Offender CF	437
Redgranite CI	1,011
Stanley CI	1,559
Minimum Security	
Chippewa Valley CTF	446
Oakhill CI	755
Sturtevant Transitional Facility	146
Correctional Centers male (14)	1,990
Correctional Centers female (2)	552
Contract Beds	526
Grand Total	23,045
Total Males	21,577
Total Females	1,468

Monthly Inmate Population Trend

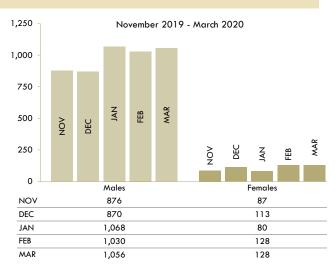


*As of the last Friday of each month

Admissions to Prison



Releases from Prison



Total Releases	1,184
Mandatory Release/Extended Supervision	65%
Released from DCC Hold	25%
Released from ATR	4%
Discharged from Sentence	2%
Paroled	3%

Age

Males	Females
96	80
18	18
39	37
225	9
5,396	374
6,840	550
4,533	293
2,906	172
1,252	45
310	10
	96 18 39 225 5,396 6,840 4,533 2,906 1,252

Race and Ethnicity

	Males	Females
White	51%	70%
Black	44%	21%
American Indian/Alaskan Native	4%	8%
Asian or Pacific Islander	1%	1%
Ethnicity		
Hispanic or Latino	8%	3%

Highest Grade Completed

	Males	Females
< 9th Grade	4%	3%
9th - 12th Grade no HSED	25%	22%
HSED/GED	46%	42%
Some Grad or Voc.	18%	24%
Associates, Bachelors, Masters, or PhD.	5%	8%
Unknown	1%	1%

Mental Health

39% of Male inmates have a mental health condition.

Of these, 7% have a serious condition.*

88% of Female inmates have a mental health condition.

Of these, 33% have a serious condition.*

*e.g. bipolar disorder, schizophrenia, personality disorder, severe depression

Education

	Awards
HSED	20
GED	9
Total	29

Inmate Programs and Activities

Adult Basic Education	Pre-Release
Anger Management	Recreation
Career Technical Education	Reentry Initiatives
Cognitive Behavioral Programs	Religious Programs
Community Service	Sex Offender Treatment
Domestic Violence	Substance Use Disorder
Parenting	Work Programs

Cost per Inmate

July 1, 2018 - June 30, 2019

	Daily	One Year
Males	\$90	\$32,767
Females	\$103	\$37,743
Facilities by Security Level	Daily	One Year
Facilities by Security Level	Daily \$110	One Year \$40,175
, ,	•	

Division of Adult Institutions



Corrections at a Glance

March 2020

For further information, contact:

Wisconsin Department of Corrections 3099 East Washington Avenue Post Office Box 7925 Madison, Wisconsin 53707-7925

Phone: (608) 240-5104 Fax: (608) 240-3310 https://doc.wi.gov The Division of Adult Institutions protects the public through secure and humane treatment of inmates committed to its custody and affords inmates the opportunity to gain skills and insight into their criminal behavior that are needed to support a crime-free life upon release to the community.

State of Wisconsin Department of Corrections