Admissions

	Male	Female	Total
New Commitment (State)	4	1	5
Court order committing Youth to a juvenile correctional facility			
DJC Sanction/Hold	4	0	4
County Sanction/Hold	2	0	2
Direct County Referral	1	0	1
Total	11	1	12

Age

Race

Facility

Female

Community

Male

Male

Female

Asian/

Pacific

Islander

0.8%

0.9%

0.0%

0.0%

0.0%

0.0%

Black

66.8%

70.7%

35.6%

49.8%

52.0%

29.1%

	15 and Younger	16	17	18	Over 18
Facility	26.2%	26.9 %	36.2%	6.2 %	4.5%
Male	25.8%	25.8%	36.4%	7.0%	5.0%
Female	28.8%	35.8%	35.4%	0.0%	0.0%
Community	4.9 %	11.6%	18.3%	17.1%	48.1%
Male	5.4%	11.7%	17.0%	16.8%	49.1%
Female	0.0%	10.1%	30.5%	20.6%	38.8%

North

American

Indian

1.6%

0.9%

7.2%

0.9%

1.0%

0.0%

White

30.0%

26.6%

57.2%

44.4%

42.7%

60.6%

Unknown

0.8%

0.9%

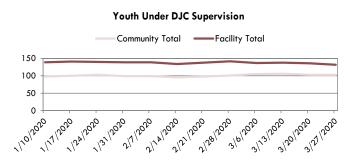
0.0%

4.9%

4.3%

10.3%

Population Trends




Community numbers include only those youth supervised by DJC upon release.

Facility numbers include both long term (commitments) and short term (sanctions & detention) placements at CLS, LHS, Grow, and MJTC.

New Commitments by County and Type





New commitments in March were from the following counties: Dane, Milwaukee, Vilas

Releases

	Male	Female	Total
Transfer to Type 2	11	1	12
Release from a County Sanction/Hold	2	0	2
Expiration of Commitment	1	1	2
Release to County Supervision	6	1	7
Release to DAI	3	0	3
Total	23	3	26

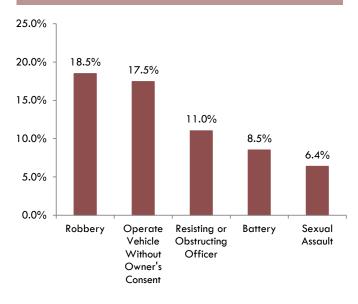
Mental Health

100% of Female Youth at Copper Lake have a mental health condition*. Of the total female population, 93% have a serious condition.

78% of Male Youth at Lincoln Hills have a mental health condition*. Of the total male population, 16% have a serious condition.

*e.g. personality disorder, severe depression

Prominent Offenses for Youth in a Facility



Youth by County of Commitment (as of 03/31/2020)

County	CLS	LHS	Total
Brown	0	3	3
Dane	1	6	7
Fond Du Lac	1	2	3
Kenosha	0	8	8
Langlade	1	0	1
Manitowoc	1	0	1
Marathon	0	3	3
Marinette	1	1	2
Menominee	0	1	1
Milwaukee	2	48	50
Oneida	1	0	1
Outagamie	1	2	3
Ozaukee	1	1	2
Portage	1	1	2
Racine	0	1	1
Rock	0	1	1
Sheboygan	0	3	3
St. Croix	1	0	1
Vilas	1	1	2
Waukesha	1	0	1
Total	14	82	96

To select one county of commitment for the youth, a hierarchy of commitment types were developed:

Adult Prison, Serious Juvenile Offense, Juvenile, Tribal, Other State, and Adult Probation

Grow Academy Sales

The Grow Academy is a residential correctional program consisting of an agriculturally based educational curriculum, community partnerships and cognitive behavioral treatment.

2019 Grow Sales			
January-March	\$1,212.00		
April-June	\$2,294.74		
July-September	\$2,447.35		
October-December	\$1,843.50		

Education at CLS/LHS	July 2018 — June 2019			
High School Achievements	LHS	CLS	Total	
Credits Earned	467	57	524	
Diplomas Awarded	2	0	2	

24

2

26

Division of Juvenile Corrections



Corrections at a Glance

March 2020

For further information, contact:

Equivalency Diplomas Awarded

Wisconsin Department of Corrections 3099 East Washington Avenue Post Office Box 8930 Madison, Wisconsin 53708-8930 Phone: (608) 240-5900 Fax: (608) 240-3371

Brochure available online at: www.doc.wi.gov/Pages/DataResearch/DataAndReports We Believe In YOU!

Youth

Our organization

Uniting families and communities

DJC: Building hope to develop healthy youth, caring professionals, strong families, and safe communities.