End of Month Inmate Population

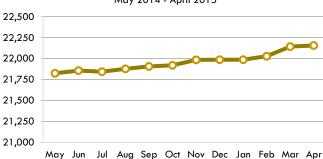
April	201	5
April	201	J

April 2015	
Facility	Population
Maximum Security	
Columbia CI	829
Dodge CI	1,591
Green Bay Cl	1,050
Taycheedah Cl	821
Waupun CI	1,248
Wisconsin Secure Program Facility	454
Medium Security	
Fox Lake CI	1,318
Jackson CI	967
Kettle Moraine Cl	1,182
Milwaukee Secure Detention Facility	441
New Lisbon CI	1,010
Oshkosh CI	2,050
Prairie Du Chien CI	516
Racine CI	1,598
Racine Youthful Offender	449
Redgranite CI	1,026
Stanley CI	1,511
Wisconsin Resource Center	373
Minimum Security	
Chippewa Valley CTF	475
Oakhill CI	667
Strutevant Transitional Facility	151
Correctional Centers male (14)	1,926
Correctional Centers female (3)	476
Contract Beds	27
Total Males	20,813
Total Females	1,343
Grand Total	22,156
*: -I -I O (I- : : DCI: (:	

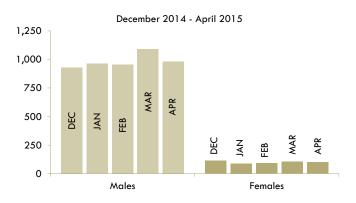
^{*}includes 2 female inmates in DCI infirmary

Monthly Inmate Population Trend

May 2014 - April 2015



Admissions to Prison

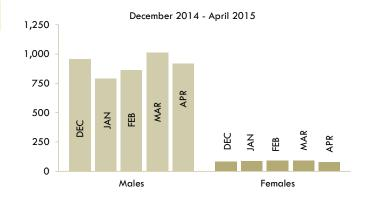


Admissions by Type

April 2015

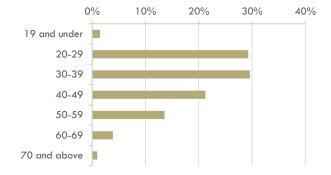
DCC Hold	36%
Revocation, No New Sentence	8%
New Sentence Only	22%
Revocation, New Sentence	29%
Alternative to Revocation	5%
Other	0%

Releases from Prison



Age

	Males	Females
Oldest Inmate	98	78
Youngest Inmate	15	17
Average Age	37.73	37.13



Race and Ethnicity

	Males	Females
White	54%	70%
Black	42%	23%
American Indian/Alaskan Native	3%	6%
Asian or Pacific Islander	1%	1%
Ethnicity		
Hispanic or Latino	9%	3%

Mental Health

33% of Male inmates have a mental health condition. Of these \$8% have a serious condition $\!\!^*$

79% of Female inmates have a mental health condition. Of these 29% have a serious condition*

^{*}e.g. bipolar disorder, schizophrenia, personality disorder, severe depression

Inmate Programs and Activities

Pre-Release
Recreation
Religious Programs
Reentry Initiatives
Sex Offender Treatment
Work Programs

70% of inmates have alcohol or drug abuse (AODA) treatment needs

Education Programs

HSED/GED	English as a Second Language
Career & Technical Education	Special Education
Correspondence Courses	Title 1

Education Enrollment

	Current Enrollment
Academic	2,000
Career and Technical Education	481
Total	2,481

Cost per Inmate

July 1, 2013- June 30, 2014

	Daily	One Year
Males	\$88.29	\$32,313.08
Females	\$115.18	\$42,040.74
	Daily	One Year
Maximum	Daily \$107.06	One Year \$39,075.41
Maximum Medium	· · · · · · · · · · · · · · · · · · ·	

Division of Adult Institutions



Corrections at a Glance

April 2015

For further information, contact:

Wisconsin Department of Corrections 3099 East Washington Avenue Post Office Box 7925 Madison, Wisconsin 53707-7925

Phone: (608) 240-5104 Fax: (608) 240-3310 http://www.wi-doc.com The Division of Adult Institutions protects the public through secure and humane treatment of inmates committed to its custody and affords inmates the opportunity to gain skills and insight into their criminal behavior that are needed to support a crime-free life upon release to the community