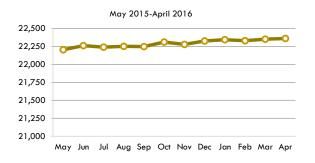
End of Month Inmate Population

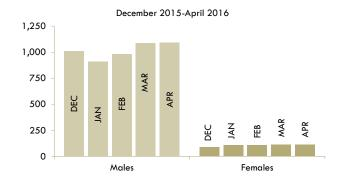
April 2016

Facility	Population
Maximum Security	
Columbia CI	826
Dodge CI	1,621
Green Bay Cl	1,067
Taycheedah CI	868
Waupun Cl	1,251
Wisconsin Secure Program Facility	417
Medium Security	
Fox Lake CI	1,326
Jackson CI	960
Kettle Moraine Cl	1,182
Milwaukee Secure Detention Facility	392
New Lisbon CI	1,028
Oshkosh CI	2,051
Prairie Du Chien Cl	516
Racine CI	1,663
Racine Youthful Offender	450
Redgranite CI	1,020
Stanley CI	1,573
Wisconsin Resource Center	362
Minimum Security	
Chippewa Valley CTF	488
Oakhill CI	677
Strutevant Transitional Facility	144
Correctional Centers male (14)	1,936
Correctional Centers female (3)	469
Contract Beds	73
Total Males	20,984
Total Females	1,376
Grand Total	22,360

Monthly Inmate Population Trend



Admissions to Prison

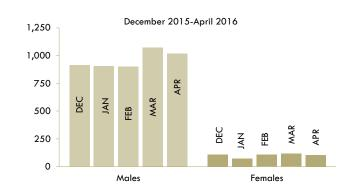


Admissions by Type

April 2016

DCC Hold	37%
Revocation, No New Sentence	9%
New Sentence Only	19%
Revocation, New Sentence	27%
Alternative to Revocation	7%
Other	0%

Releases from Prison



Age

			Males	Females
Oldest In	mate		99	79
Youngest I	nmate		16	17
Average	Age		37.89	36.84
0%	10%	20%	30%	40%
19 and under				
20-29				
30-39				
40-49				
50-59				
60-69				
70 and above				

Race and Ethnicity

	Males	Females
White	53%	70%
Black	42%	23%
American Indian/Alaskan Native	4%	6%
Asian or Pacific Islander	1%	1%
Ethnicity		
Hispanic or Latino	9%	3%

Mental Health

34% of Male inmates have a mental health condition. Of these \$8% have a serious condition*

81% of Female inmates have a mental health condition. Of these 30% have a serious condition*

*e.g. bipolar disorder, schizophrenia, personality disorder, severe depression

Inmate Programs and Activities

Anger Management	Pre-Release
AODA	Recreation
Cognitive Intervention	Religious Programs
Community Service	Reentry Initiatives
Domestic Violence	Sex Offender Treatment
Parenting	Work Programs

70% of inmates have alcohol or drug abuse (AODA) treatment needs

Education Programs

HSED/GED	English as a Second Language
Career & Technical Education	Special Education
Correspondence Courses	Title 1

Education Enrollment

	Current Enrollment
Academic	2,230
Career and Technical Education	548
Total	2,778

Cost per Inmate

July 1, 2014- June 30, 2015

	Daily	One Year
Males	\$88. <i>75</i>	\$32,394.71
Females	\$108.83	\$39,724.00
	Daily	One Year
Maximum	Daily \$101.95	One Year \$37,212.89
Maximum Medium		

Division of Adult Institutions



Corrections at a Glance

April 2016

For further information, contact:

Wisconsin Department of Corrections 3099 East Washington Avenue Post Office Box 7925 Madison, Wisconsin 53707-7925

Phone: (608) 240-5104 Fax: (608) 240-3310 http://www.wi-doc.com The Division of Adult Institutions protects the public through secure and humane treatment of inmates committed to its custody and affords inmates the opportunity to gain skills and insight into their criminal behavior that are needed to support a crime-free life upon release to the community