Admissions

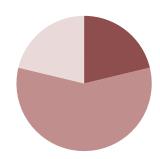
	Male	Female	Total
New Commitment (State)	9	1	10
Court order committing Youth to a juvenile correctional facility			
DJC Sanction/Hold	12	0	12
County Sanction/Hold	4	0	4
Transfer from DAI	3	0	0
Direct County Referral	1	0	1
Total	29	1	30

Age

	15 and Younger	16	17	18	Over 18
Facility	22.5%	27.2%	38.7%	4.7%	6.9%
Male	21.9%	24.5%	40.9%	5.1%	7.6%
Female	28.6%	57.2%	14.2%	0.0%	0.0%
Community	0.0%	7.6%	20.7%	13.1%	58.6%
Male	0.0%	7.2%	21.5%	14.3%	57.0%
Female	0.0%	11.6%	11.2%	0.0%	77.2%

New Commitments by County and Type

■Adult 21% ■ Juvenile 58% ■ SJO 21%



New commitments in April were from the following counties: Brown, Dane, Kenosha, Langlade, Milwaukee, Outagamie, Racine, and Rock

Releases

	Male	Female	Total
Transfer to Type 2	15	1	16
Expiration of Commitment	2	0	2
Discharge by Court Order	1	0	1
Release from a County Sanction/Hold	4	0	4
Release to County Supervision	8	1	9
Release to DAI	2	0	2
Total	32	2	34

Race

	Asian/ Pacific		North American		
	Islander	Black	Indian	White	Unknown
Facility	0.6%	66.3%	4.8%	26.5%	1.8%
Male	0.6%	67.8%	5.3%	24.3%	2.0%
Female	0.0%	50.0%	0.0%	50.0%	0.0%
Community	0.0%	56.9%	1.8%	40.4%	0.9%
Male	0.0%	57.0%	2.0%	40.0%	1.0%
Female	0.0%	55.6%	0.0%	44.4%	0.0%

Mental Health

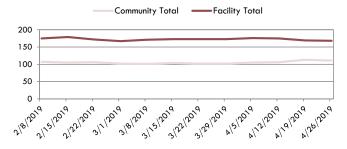
100% of Female Youth at Copper Lake have a mental health condition*. Of the total female population, 85% have a serious condition.

73% of Male Youth at Lincoln Hills have a mental health condition*. Of the total male population, 21% have a serious condition.

*e.g. personality disorder, severe depression

Population Trends

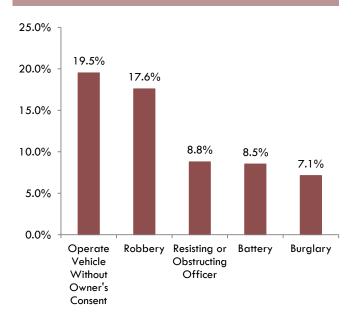
Youth Under DJC Supervision



Community numbers include only those youth supervised by DJC upon release.

Facility numbers include both long term (commitments) and short term (sanctions & detention) placements at CLS, LHS, Grow, and MJTC.

Prominent Offenses for Youth in a Facility



Youth by County of Commitment (as of 4/30/2019)

County	CLS	LHS	Total
Adams	0	1	1
Brown	0	11	11
Dane	2	14	16
Fond Du Lac	0	1	1
Kenosha	0	6	6
Langlade	1	0	1
Manitowoc	0	1	1
Marathon	1	0	1
Marinette	1	1	2
Milwaukee	4	75	79
Onedia	1	0	1
Outagamie	0	4	4
Portage	0	1	1
Racine	0	4	4
Rock	0	2	2
Sheboygan	0	1	1
St. Croix	0	1	1
Taylor	0	1	1
Waukesha	2	1	3
Wood	0	1	1
Total	12	126	138

To select one county of commitment for the youth, a hierarchy of commitment types were developed:

Adult Prison, Serious Juvenile Offense, Juvenile, Tribal, Other State, and Adult Probation

Grow Academy Sales

The Grow Academy is a residential correctional program consisting of an agriculturally based educational curriculum, community partnerships, and cognitive behavioral treatment.

Grow Sales				
April-June 2018	\$2,228.80			
July-September 2018	\$3,138.25			
October-December 2018	\$1,586.50			
January-March 2019	\$1,212.00			

Education at CLS/LHS

July 2017 - June 2018

High School Achievements	LHS	CLS	Total
Credits Earned	248.75	38.5	287.25
Diplomas Awarded	1	1	2
Equivalency Diplomas Awarded	26	1	27

Division of Juvenile Corrections



Corrections at a Glance

April 2019

For further information, contact:

Fax: (608) 240-3371

Wisconsin Department of Corrections 3099 East Washington Avenue Post Office Box 8930 Madison, Wisconsin 53708-8930 Phone: (608) 240-5900

Brochure available online at: www.doc.wi.gov/Pages/DataResearch/DataAndReports We Believe In YOU!

Youth

Our organization

Uniting families and communities

DJC: Building hope to develop healthy youth, caring professionals, strong families, and safe communities.