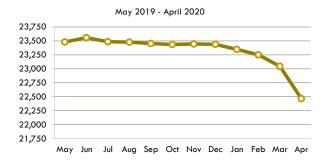
End of Month Persons in our Care Population*

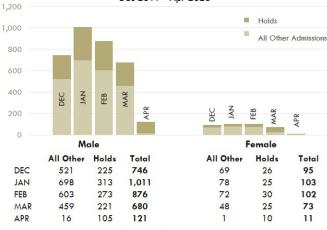
April 2020	
Facility	Population
Maximum Security	
Columbia Cl	811
Dodge Cl	1,622
Green Bay Cl	1,059
Taycheedah Cl	867
Waupun Cl	1,216
Wisconsin Secure Program Facility	468
Wisconsin Resource Center	357
Medium Security	
Fox Lake CI	1,309
Jackson Cl	970
Kettle Moraine Cl	1,161
Milwaukee Secure Detention Facility	437
New Lisbon Cl	1,025
Oshkosh Cl	1,998
Prairie du Chien Cl	508
Racine Cl	1,603
Racine Youthful Offender CF	423
Redgranite Cl	992
Stanley Cl	1,518
Minimum Security	
Chippewa Valley CTF	409
Oakhill Cl	735
Sturtevant Transitional Facility	130
Correctional Centers male (14)	1,857
Correctional Centers female (2)	493
Contract Beds	496
Grand Total	22,464
Total Males	21,063
Total Females	1,401

Monthly Persons in our Care Population Trend





Dec 2019 - Apr 2020



In response to the COVID-19 health crisis, regular admissions were suspended March 22nd with limited admissions resuming on June 1st. Any non-hold admissions during this time started as holds and then were updated to reflect a revocation admission.

Releases from Prison

MAR

APR

776

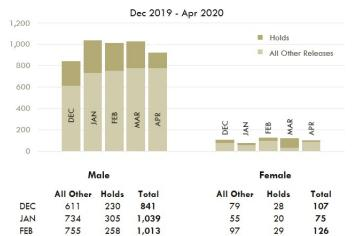
778

251

147

1,027

925



91

88

32

13

123

101

Total Releases	1,026
Mandatory Release/Extended Supervision	59%
Released from DCC Hold	16%
Released from ATR	19%
Discharged from Sentence	2%
Paroled	3%

Age

	Males	Females
Oldest Person in our Care	96	80
Youngest Person in our Care	18	18
Average Age	39	37
Category		
19 and younger	214	8
20-29	5,205	353
30-39	6,635	523
40-49	4,469	280
50-59	2,864	163
60-69	1,232	45
70 and older	312	10

Race and Ethnicity

	Males	Females
White	51%	69%
Black	44%	22%
American Indian/Alaskan Native	4%	8%
Asian or Pacific Islander	1%	1%
Ethnicity		
Hispanic or Latino	8%	3%

Highest Grade Completed

	Males	Females
< 9th Grade	4%	3%
9th - 12th Grade no HSED	25%	23%
HSED/GED	46%	42%
Some Grad or Voc.	18%	24%
Associates, Bachelors, Masters, or PhD.	6%	8%
Unknown	1%	1%

*As of the last Friday of each month

Mental Health

39% of Male Persons in our Care have a mental health condition. Of these, 7% have a serious condition.*

39% of Female Persons in our Care have a mental health condition. Of these, 34% have a serious condition.*

*e.g. bipolar disorder, schizophrenia, personality disorder, severe depression

Education

	Awards
HSED	16
GED	3
Total	19

Programs and Activities

Adult Basic Education	Pre-Release
Anger Management	Recreation
Career Technical Education	Reentry Initiatives
Cognitive Behavioral Programs	Religious Programs
Community Service	Sex Offender Treatment
Domestic Violence	Substance Use Disorder
Parenting	Work Programs

Cost per Person

July 1, 2018 - June 30, 2019

	Daily	One Year
Males	\$90	\$32,767
Females	\$103	\$37,743
Facilities by Security Level	Daily	One Year
Facilities by Security Level Maximum	Daily \$110	One Year \$40,175

For further information, contact:

Wisconsin Department of Corrections 3099 East Washington Avenue Post Office Box 7925 Madison, Wisconsin 53707-7925

Phone: (608) 240-5104 Fax: (608) 240-3310 https://doc.wi.gov

Division of Adult Institutions



Corrections at a Glance

April 2020

The Division of Adult Institutions protects the public through secure and humane treatment of Persons in Our Cares committed to its custody and affords Persons in Our Cares the opportunity to gain skills and insight into their criminal behavior that are needed to support a crime-free life upon release to the community.