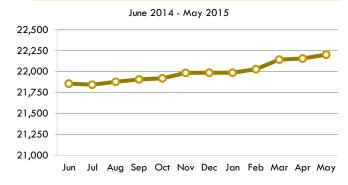
End of Month Inmate Population

May 2015

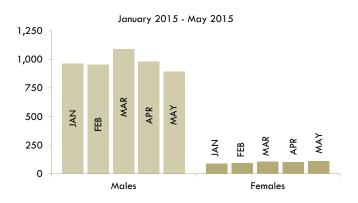
May 2015	
Facility	Population
Maximum Security	
Columbia CI	819
Dodge CI	1,621
Green Bay Cl	1,042
Taycheedah CI	860
Waupun Cl	1,246
Wisconsin Secure Program Facility	441
Medium Security	
Fox Lake CI	1,304
Jackson CI	962
Kettle Moraine Cl	1,183
Milwaukee Secure Detention Facility	431
New Lisbon CI	1,016
Oshkosh CI	2,049
Prairie Du Chien Cl	513
Racine CI	1,607
Racine Youthful Offender	450
Redgranite CI	1,028
Stanley CI	1,511
Wisconsin Resource Center	364
Minimum Security	
Chippewa Valley CTF	493
Oakhill Cl	681
Strutevant Transitional Facility	152
Correctional Centers male (14)	1,922
Correctional Centers female (3)	480
Contract Beds	28
Total Males	20,820
Total Females	1,383
Grand Total	22,203
** .	

^{*}includes 2 female inmates in DCI infirmary

Monthly Inmate Population Trend



Admissions to Prison

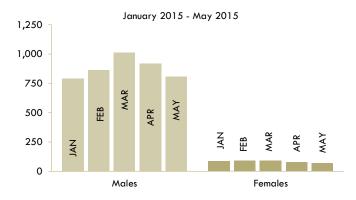


Admissions by Type

May 2015

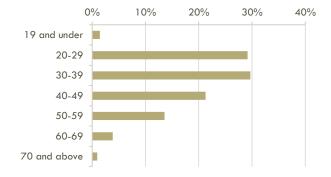
DCC Hold	36%
Revocation, No New Sentence	10%
New Sentence Only	22%
Revocation, New Sentence	30%
Alternative to Revocation	3%
Other	0%

Releases from Prison



Age

	Males	Females
Oldest Inmate	98	78
Youngest Inmate	15	18
Average Age	37.75	37.09



Race and Ethnicity

	Males	Females
White	54%	70%
Black	42%	23%
American Indian/Alaskan Native	3%	6%
Asian or Pacific Islander	1%	1%
Ethnicity		
Hispanic or Latino	10%	3%

Mental Health

34% of Male inmates have a mental health condition. Of these \$8% have a serious condition $\!\!^*$

79% of Female inmates have a mental health condition. Of these 28% have a serious condition*

^{*}e.g. bipo lar disorder, schizophrenia, personality disorder, severe depression

Inmate Programs and Activities

Pre-Release
Recreation
Religious Programs
Reentry Initiatives
Sex Offender Treatment
Work Programs

70% of inmates have alcohol or drug abuse (AODA) treatment needs

Education Programs

HSED/GED	English as a Second Language
Career & Technical Education	Special Education
Correspondence Courses	Title 1

Education Enrollment

	Current Enrollment
Academic	1,999
Career and Technical Education	479
Total	2,478

Cost per Inmate

July 1, 2013- June 30, 2014

	Daily	One Year
Males	\$88.29	\$32,313.08
Females	\$115.18	\$42,040.74
	Daily	One Year
Maximum	Daily \$107.06	One Year \$39,075.41
Maximum Medium	· · · · · · · · · · · · · · · · · · ·	

Division of Adult Institutions



Corrections at a Glance

May 2015

For further information, contact:

Wisconsin Department of Corrections 3099 East Washington Avenue Post Office Box 7925 Madison, Wisconsin 53707-7925

Phone: (608) 240-5104 Fax: (608) 240-3310 http://www.wi-doc.com The Division of Adult Institutions protects the public through secure and humane treatment of inmates committed to its custody and affords inmates the opportunity to gain skills and insight into their criminal behavior that are needed to support a crime-free life upon release to the community