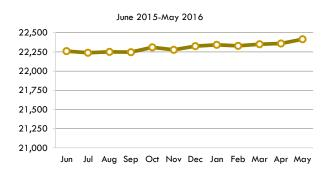
#### **End of Month Inmate Population**

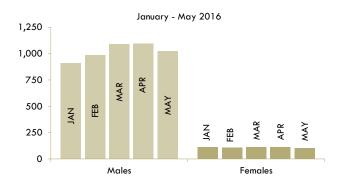
May 2016

Facility	Population
Maximum Security	
Columbia CI	830
Dodge CI	1,624
Green Bay Cl	1,072
Taycheedah CI	869
Waupun Cl	1,239
Wisconsin Secure Program Facility	409
Medium Security	
Fox Lake CI	1,341
Jackson CI	981
Kettle Moraine Cl	1,182
Milwaukee Secure Detention Facility	390
New Lisbon CI	1,026
Oshkosh CI	2,064
Prairie Du Chien Cl	515
Racine CI	1,677
Racine Youthful Offender	449
Redgranite CI	1,018
Stanley CI	1,568
Wisconsin Resource Center	357
Minimum Security	
Chippewa Valley CTF	500
Oakhill CI	678
Strutevant Transitional Facility	149
Correctional Centers male (14)	1,916
Correctional Centers female (3)	486
Contract Beds	74
Total Males	21,020
Total Females	1,394
Grand Total	22,414

#### Monthly Inmate Population Trend



#### Admissions to Prison

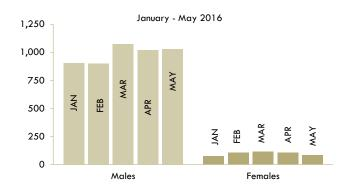


### Admissions by Type

May 2016

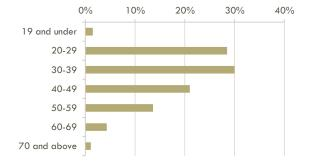
DCC Hold	35%
Revocation, No New Sentence	9%
New Sentence Only	21%
Revocation, New Sentence	30%
Alternative to Revocation	4%
Other	0%

#### Releases from Prison



#### Age

	Males	Females
Oldest Inmate	91	79
Youngest Inmate	16	1 <i>7</i>
Average Age	37.89	36.75



## Race and Ethnicity

	Males	Females
White	53%	70%
Black	42%	23%
American Indian/Alaskan Native	4%	6%
Asian or Pacific Islander	1%	1%
Ethnicity		
Hispanic or Latino	9%	3%

#### Mental Health

34% of Male inmates have a mental health condition. Of these \$8%\$ have a serious condition\*

81% of Female inmates have a mental health condition. Of these 29% have a serious condition\*

\*e.g. bipolar disorder, schizophrenia, personality disorder, severe depression

#### Inmate Programs and Activities

Anger Management	Pre-Release
AODA	Recreation
Cognitive Intervention	Religious Programs
Community Service	Reentry Initiatives
Domestic Violence	Sex Offender Treatment
Parenting	Work Programs

70% of inmates have alcohol or drug abuse (AODA) treatment needs

### **Education Programs**

HSED/GED	English as a Second Language
Career & Technical Education	Special Education
Correspondence Courses	Title 1

#### **Education Enrollment**

	Current Enrollment
Academic	2,272
Career and Technical Education	584
Total	2,856

#### Cost per Inmate

July 1, 2014- June 30, 2015

	Daily	One Year
Males	\$88.75	\$32,394.71
Females	\$108.83	\$39,724.00
	Daily	One Year
Maximum	\$101.95	\$37,212.89
Maximum Medium	\$101.95 \$82.41	\$37,212.89 \$30,080.87

# Division of Adult Institutions



# Corrections at a Glance

May 2016

#### For further information, contact:

Wisconsin Department of Corrections 3099 East Washington Avenue Post Office Box 7925 Madison, Wisconsin 53707-7925

Phone: (608) 240-5104 Fax: (608) 240-3310 http://www.wi-doc.com The Division of Adult Institutions protects the public through secure and humane treatment of inmates committed to its custody and affords inmates the opportunity to gain skills and insight into their criminal behavior that are needed to support a crime-free life upon release to the community