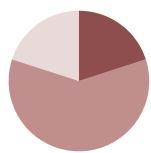
### Admissions

	Male	Female	Total		
New Commitment (State)	9	1	10		
Court order committing Youth to a juveni	Court order committing Youth to a juvenile correctional facility				
Change of Placement	1	0	1		
Youth returning to a facility without a new commitment					
DJC Sanction/Hold	7	1	8		
County Sanction/Hold	1	0	1		
Direct County Referral	2	0	2		
Transfer from a non-DJC Type 1 Facility	0	1	1		
Total	20	3	23		

# New Commitments by County and Type

■ Adult 20% ■ Juvenile 60% ■ SJO 20%



New commitments in May were from the following counties: Brown, Dane, Milwaukee, Racine, Shawano, and St. Croix

## Releases

	Male	Female	Total
Transfer to Type 2	10	0	10
Discharge by Court Order	1	0	1
Expiration of Commitment	3	0	3
Release to County Supervision	5	1	6
Release to DAI	3	0	3
Total	12	1	13

## Age

	15 and Younger	16	17	18	Over 18
Facility	20.1%	28.2%	39.7%	6.3%	5.8%
Male	18.4%	27.9%	41.8%	7.0%	5.1%
Female	37.5%	31.3%	18.8%	0.0%	12.5%
Community	3.7%	4.4%	7.4%	31.6%	52.9%
Male	3.9%	3.9%	7.9%	30.7%	53.5%
Female	0.0%	11.1%	0.0%	44.4%	44.4%

### Race

	Asian/ Pacific		North American		
	Islander	Black	Indian	White	Unknown
Facility	0.0%	73.0%	1.2%	25.3%	0.6%
Male	0.0%	74.1%	0.0%	25.3%	0.6%
Female	0.0%	62.5%	12.5%	25.0%	0.0%
Community	0.7%	53.7%	2.9%	41.2%	1.5%
Male	0.8%	54.3%	3.2%	40.2%	1.6%
Female	0.0%	44.4%	0.0%	55.6%	0.0%

### Mental Health

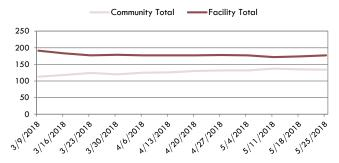
94% of Female Youth at Copper Lake have a mental health condition\*. Of the total female population, 75% have a serious condition.

76% of Male Youth at Lincoln Hills have a mental health condition\*. Of the total male population, 26% have a serious condition.

\*e.g. personality disorder, severe depression

# **Population Trends**

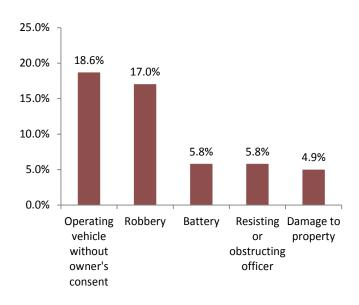
#### Youth Under DJC Supervision



Community numbers include only those youth supervised by DJC upon release.

Facility numbers include both long term (commitments) and short term (sanctions & detention) placements at CLS, LHS, Grow, and MJTC.

# Prominent Offenses for Youth in a Facility



# Youth by County of Commitment (as of 5/31/2018)

County	CLS	LHS	Total
Brown	0	7	7
Calumet	0	1	1
Dane	1	5	6
Douglas	0	1	1
Fond Du Lac	0	3	3
Kenosha	1	6	7
Manitowoc	0	1	1
Marinette	1	0	1
Milwaukee	8	81	89
Monroe	0	1	1
Oconto	1	2	3
Portage	1	2	3
Racine	1	5	6
Rock	0	2	2
Sauk	0	1	1
Shawano	1	0	1
Sheboygan	0	1	1
St. Croix	0	1	1
Walworth	0	1	1
Washington	0	1	1
Waukesha	1	4	5
Wood	0	1	1
Total	16	127	143

To select one county of commitment for the youth, a hierarchy of commitment types was developed:

Adult Prison, Serious Juvenile Offense, Juvenile, Tribal, Other State, and Adult Probation

# **Grow Academy Sales**

The Grow Academy is a residential correctional program consisting of an agriculturally based educational curriculum, community partnerships and cognitive behavioral treatment.

2017-18 Grow Sales			
April-June 2017	\$2,413.00		
July-September 2017	\$1,405.50		
October-December 2017	\$1 <i>,</i> 792.28		
January-March 2018	\$1,165.25		

Division of Juvenile Corrections

June 2017

High School Achievements	LHS	CLS	Total
Credits Earned	484.5	75.25	559.75
Diplomas Awarded	7	1	8
Equivalency Diplomas Awarded	21	5	26



# Corrections at a Glance

May 2018

#### For further information, contact:

Wisconsin Department of Corrections 3099 East Washington Avenue Post Office Box 8930 Madison, Wisconsin 53708-8930

Phone: (608) 240-5900 Fax: (608) 240-3371

Brochure available online at: www.doc.wi.gov/Pages/DataResearch/DataAndReports

We Believe In **YOU!** 

Youth

Our organization

**U**niting families and communities

DJC: Building hope to develop healthy youth, caring professionals, strong families, and safe communities.