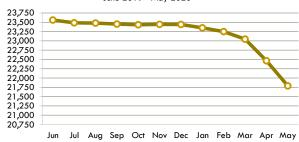
End of Month Persons in our Care Population*

May	2020
-----	------

may 2020	
Facility	Population
Maximum Security	
Columbia CI	786
Dodge CI	1,475
Green Bay Cl	1,041
Taycheedah CI	795
Waupun CI	1,209
Wisconsin Secure Program Facility	464
Wisconsin Resource Center	350
Medium Security	
Fox Lake CI	1,292
Jackson CI	944
Kettle Moraine CI	1,144
Milwaukee Secure Detention Facility	458
New Lisbon CI	999
Oshkosh CI	1,952
Prairie du Chien Cl	496
Racine CI	1,597
Racine Youthful Offender CF	400
Redgranite CI	982
Stanley CI	1,504
Minimum Security	
Chippewa Valley CTF	390
Oakhill CI	671
Sturtevant Transitional Facility	124
Correctional Centers male (14)	1,749
Correctional Centers female (2)	508
Contract Beds	458
Grand Total	21,788
Total Males	20,440
Total Females	1,348

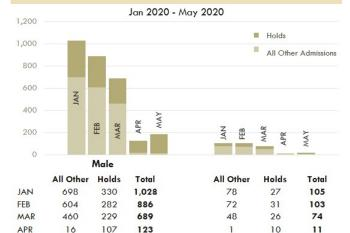
Monthly Persons in our Care Population Trend





^{*}As of the last Friday of each month

Admissions to Prison



In response to the COVID-19 health crisis, regular admissions were suspended March 23rd with limited admissions resuming on June 1st. Any non-hold admissions during this time started as holds and then were updated to reflect a revocation admission.

186

15

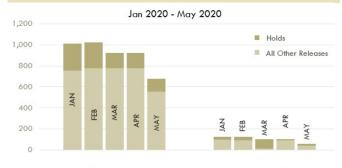
16

Releases from Prison

13

173

MAY



	M	lale			Female	
	All Other	Holds	Total	All Other	Holds	Total
JAN	734	322	1,056	55	22	77
FEB	755	268	1,023	97	30	127
MAR	776	260	1,036	91	33	124
APR	778	149	927	88	13	101
MAY	553	125	678	40	15	55

Total Releases	733
Mandatory Release/Extended Supervision	71%
Released from DCC Hold	19%
Released from ATR	1%
Discharged from Sentence	5%
Paroled	3%

Age

	Males	Females
Oldest Person in our Care	96	81
Youngest Person in our Care	18	18
Average Age	39	37
Category		
19 and younger	190	7
20-29	5,009	338
30-39	6,489	511
40-49	4,384	277
50-59	2,821	161
60-69	1,220	46
70 and older	311	10

Race and Ethnicity

	Males	Females
White	51%	69%
Black	44%	23%
American Indian/Alaskan Native	4%	8%
Asian or Pacific Islander	1%	1%
Ethnicity		
Hispanic or Latino	8%	3%

Highest Grade Completed

	Males	Females
< 9th Grade	4%	3%
9th - 12th Grade no HSED	25%	23%
HSED/GED	46%	42%
Some Grad or Voc.	18%	24%
Associates, Bachelors, Masters, or PhD.	6%	7%
Unknown	1%	1%

Mental Health

39% of Male Persons in our Care have a mental health condition.

Of these, 7% have a serious condition.*

39% of Female Persons in our Care have a mental health condition. Of these, 34% have a serious condition.*

*e.g. bipolar disorder, schizophrenia, personality disorder, severe depression

Education

	Awards
HSED	14
GED	3
Total	17

Programs and Activities

Adult Basic Education	Pre-Release
Anger Management	Recreation
Career Technical Education	Reentry Initiatives
Cognitive Behavioral Programs	Religious Programs
Community Service	Sex Offender Treatment
Domestic Violence	Substance Use Disorder
Parenting	Work Programs

Cost per Person

July 1, 2018 - June 30, 2019

	Daily	One Year
Males	\$90	\$32,767
Females	\$103	\$37,743
Facilities by Security Level	Daily	One Year
Facilities by Security Level	Daily \$110	One Year \$40,175
, ,		

Division of Adult Institutions



Corrections at a Glance

May 2020

For further information, contact:

Wisconsin Department of Corrections 3099 East Washington Avenue Post Office Box 7925 Madison, Wisconsin 53707-7925

Phone: (608) 240-5104 Fax: (608) 240-3310 https://doc.wi.gov The Division of Adult Institutions protects the public through secure and humane treatment of Persons in Our Cares committed to its custody and affords Persons in Our Cares the opportunity to gain skills and insight into their criminal behavior that are needed to support a crime-free life upon release to the community.

State of Wisconsin Department of Corrections