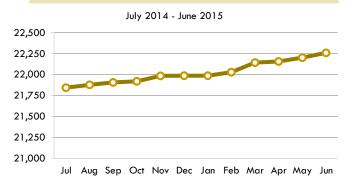
End of Month Inmate Population

June 2015

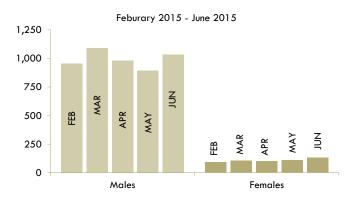
June 2015	
Facility	Population
Maximum Security	
Columbia CI	825
Dodge CI	1,635
Green Bay Cl	1,041
Taycheedah CI	877
Waupun CI	1,246
Wisconsin Secure Program Facility	438
Medium Security	
Fox Lake CI	1,308
Jackson CI	980
Kettle Moraine Cl	1,180
Milwaukee Secure Detention Facility	423
New Lisbon CI	1,010
Oshkosh CI	2,052
Prairie Du Chien Cl	515
Racine CI	1,609
Racine Youthful Offender	450
Redgranite CI	1,028
Stanley CI	1,534
Wisconsin Resource Center	366
Minimum Security	
Chippewa Valley CTF	488
Oakhill CI	679
Strutevant Transitional Facility	153
Correctional Centers male (14)	1,912
Correctional Centers female (3)	481
Contract Beds	30
Total Males	20,859
Total Females	1,401
Grand Total	22,260
* - I I I - 2 (I - t t - DCI - t	

^{*}includes 3 female inmates in DCI infirmary

Monthly Inmate Population Trend



Admissions to Prison

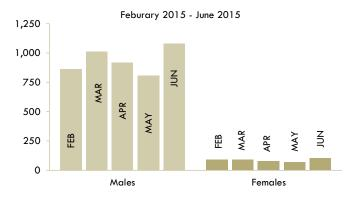


Admissions by Type

June 2015

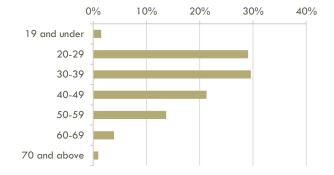
DCC Hold	37%
Revocation, No New Sentence	8%
New Sentence Only	21%
Revocation, New Sentence	26%
Alternative to Revocation	7%
Other	1%

Releases from Prison



Age

	Males	Females
Oldest Inmate	98	<i>7</i> 9
Youngest Inmate	15	16
Average Age	37.78	37.05



Race and Ethnicity

	Males	Females
White	54%	70%
Black	42%	23%
American Indian/Alaskan Native	3%	6%
Asian or Pacific Islander	1%	1%
Ethnicity		
Hispanic or Latino	9%	3%

Mental Health

33% of Male inmates have a mental health condition. Of these \$8% have a serious condition $\!\!^*$

79% of Female inmates have a mental health condition. Of these 29% have a serious condition*

^{*}e.g. bipo lar disorder, schizo phrenia, perso nality disorder, severe depression

Inmate Programs and Activities

Anger Management	Pre-Release
AODA	Recreation
Cognitive Intervention	Religious Programs
Community Service	Reentry Initiatives
Domestic Violence	Sex Offender Treatment
Parenting	Work Programs

70% of inmates have alcohol or drug abuse (AODA) treatment needs

Education Programs

HSED/GED	English as a Second Language
Career & Technical Education	Special Education
Correspondence Courses	Title 1

Education Enrollment

	Current Enrollment
Academic	2,050
Career and Technical Education	466
Total	2,516

Cost per Inmate

July 1, 2013- June 30, 2014

	Daily	One Year
Males	\$88.29	\$32,313.08
Females	\$115.18	\$42,040.74
	Daily	One Year
Maximum	Daily \$107.06	One Year \$39,075.41
Maximum Medium		

Division of Adult Institutions



Corrections at a Glance

June 2015

For further information, contact:

Wisconsin Department of Corrections 3099 East Washington Avenue Post Office Box 7925 Madison, Wisconsin 53707-7925

Phone: (608) 240-5104 Fax: (608) 240-3310 http://www.wi-doc.com The Division of Adult Institutions protects the public through secure and humane treatment of inmates committed to its custody and affords inmates the opportunity to gain skills and insight into their criminal behavior that are needed to support a crime-free life upon release to the community