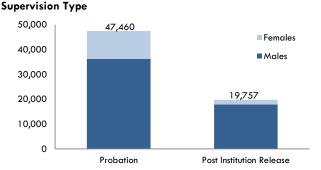
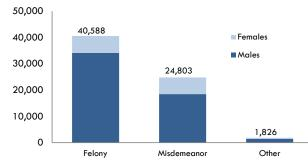
# **Community Corrections Population**

The total overall population as of June 30, 2015, was 67,217.

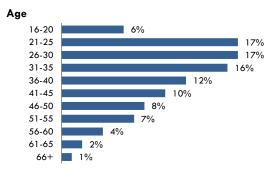


Post Institution Release: Offenders on active community supervision after release from prison.

#### Offense Severity



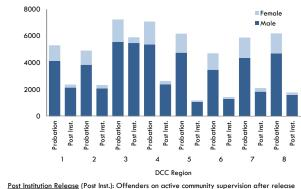
<u>Other</u>: Includes interstate compact, probation deferred, supervised release, and conditional release type offenders.



#### Race & Ethnicity\*

|                                | Males | Females |
|--------------------------------|-------|---------|
| White                          | 69%   | 75%     |
| Black                          | 26%   | 18%     |
| American Indian/Alaskan Native | 3%    | 6%      |
| Asian or Pacific Islander      | 1%    | <1%     |
| No Data/Unknown                | <1%   | <1%     |
| *Hispanic or Latino Ethnicity  | 7%    | 3%      |

# Offender Population By Region



<u>Post Institution Release</u> (Post Inst.): Offenders on active community supervision after releas from prison.

# **Special Populations**

Sex Offender Registry Program (SORP) As of June 30, 2015

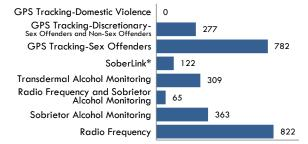
Sex Offender Registry Program (SORP) is responsible for monitoring and tracking individuals convicted of sex crimes. In addition, SORP provides information to promote community awareness and increase public safety.

| Type of Conviction<br>Total           | # of Registrants 23,776 |
|---------------------------------------|-------------------------|
| Adult Conviction                      | 22,514                  |
| Juvenile Adjudication or Minor        | 1,262                   |
| Supervision Status                    | # of Registrants        |
| Total                                 | 23,776                  |
| Incarcerated                          | 5,853                   |
| Not Incarcerated                      | 17,923                  |
| Active Community Supervision          | 5,690                   |
| Terminated from Community Supervision | 12,233                  |

#### **Offender Monitoring Population**

As of June 30, 2015

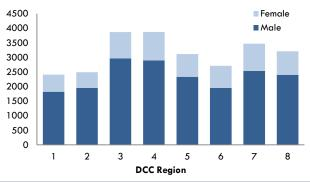
The DOC Electronic Monitoring Center provides centralized electronic monitoring services for offenders as an alternative to incarceration.



\*SoberLink is a mobile breathalyzer system for alcohol monitoring and was piloted in DCC.

# New Probation Case Count by Offender

The total count of offenders with probation cases that started in fiscal year 2015 was 25,125. Of these, 11,647 offenders were new intakes to DOC.



# Offender Risk Level and Criminogenic Needs

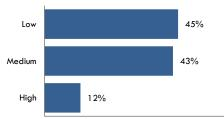
The offender risk level represents a calculated likelihood of the risk to re-offend and is used, in part, to determine how closely offenders are supervised.

Criminogenic needs are attributes of offenders that are directly linked to criminal behavior. Effective correctional treatment targets these dynamic criminogenic needs through interventions and case plans.

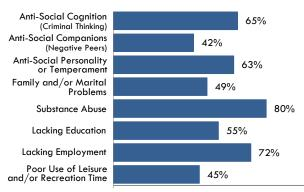
The following graphs show 15,999 total offenders on probation who completed an intake assessment\* between July 1, 2014, and June 30, 2015.

\*COMPAS, a research-based risk assessment tool, is used to identify offenders' risk level and criminogenic needs.

#### **Offender Risk Level**



#### **Criminogenic Needs**



#### Programs

Sometimes called Purchase of Offender Goods and Services (POGS), these funds are used to buy products or services for the benefit of offenders. Fiscal Year (FY) 2015:

| Description                              | Amount |           | %     |
|--|--------|-----------|-------|
| Residential Services Programs*           | \$1    | 4,388,643 | 48.3% |
| Transitional Housing                     | \$     | 4,245,495 | 14.2% |
| Alcohol & Other Drug Abuse Services      | \$     | 2,015,963 | 6.8%  |
| Sex Offender Program Services            | \$     | 1,966,726 | 6.6%  |
| Day Report Centers                       | \$     | 1,524,863 | 5.1%  |
| Emergency Housing                        | \$     | 1,181,293 | 4.0%  |
| Employment/Community Service &           |        |           |       |
| Vocational Programs                      | \$     | 900,900   | 3.0%  |
| Cognitive Intervention                   | \$     | 857,980   | 2.9%  |
| Domestic Violence Services               | \$     | 579,869   | 1.9%  |
| Miscellaneous Offender Goods & Services  | \$     | 550,725   | 1.8%  |
| OWI Courts                               | \$     | 432,106   | 1.5%  |
| County Jail Alternative to Revocation    |        |           |       |
| Programs                                 | \$     | 337,215   | 1.1%  |
| Urinalysis Screening                     | \$     | 313,448   | 1.0%  |
| Goodwill Circles of Support              | \$     | 295,913   | 1.0%  |
| Anger Management Services                | \$     | 90,890    | 0.3%  |
| Community Reintegration Services         | \$     | 85,060    | 0.3%  |
| Wisconsin Tribal Community Reintegration |        |           |       |
| Program (WTCRP)                          | \$     | 50,000    | 0.2%  |
| Total                                    | \$ 2   | 9,817,089 | 100%  |
|  |        |           |       |

# **Payments Collected from Offenders**

#### **Court Obligations**

Any payment ordered by a court in connection with a criminal case is collected by either the court itself or by the Department and reissued as statutorily required. Some payments are held until a payee can be identified. Other payments are used to cover administrative costs.

| Type of Court Obligation                           | Amount           |
|--|------------------|
| (July 1, 2014 – June 30, 2015)                     | Collected        |
| Restitution  | \$<br>7,931,213  |
| Court, Attorney Fees, Fines & Other Court<br>Costs | \$<br>5,139,544  |
| Victim/Witness & DNA                               | \$<br>1,955,380  |
| Surcharge & General Funds                          | \$<br>727,701    |
| Total  | \$<br>15,753,838 |

#### **Supervision Fee Payments**

Offenders are required to make monthly payments while under supervision. These funds are used (in lieu of tax dollars) to fund the Division of Community Corrections.

| Type of Payment                                 |    | Amount    |
|---|----|-----------|
| (July 1, 2014 – June 30, 2015)                  |    | Collected |
| Regular   | \$ | 5,199,403 |
| Monthly payments received from offenders        |    |           |
| Tax Refund Intercept                            | \$ | 2,671,429 |
| Wisconsin tax refund and state lottery winnings |    |           |
|   |    |           |

| Total | \$ | 7,870,832 |
|-------|----|-----------|
|-------|----|-----------|

# Division of Community Corrections



# Corrections at a Glance

## FY 2015

The Division of Community Corrections (DCC) enhances public safety through the management and reduction of offender risk by providing supervision and collaboration with community partners to assist offenders to change their behavior and repair the harm they have done.

# State of Wisconsin Department of Corrections

\*Residential Services Programs includes Community and Residential Programs (CRP) and Half Way Housing (HWH).

## Budget

Total amount of General Purpose Revenue (i.e. tax dollars) allocated to the Division as well as revenue earned (i.e. offender's supervision fees collected) to support operations.

| Division of<br>Community Corrections | General Purpose<br>Revenue | Program<br>Revenue | Total     |
|--------------------------------------|----------------------------|--------------------|-----------|
| FY2015 Budget                        | \$194.5 M                  | \$15.6 M           | \$210.1 M |
| Offender Daily Cost                  | \$7.30                     | \$0.31             | \$7.61    |
| Full Time Equivalency<br>(Positions) | 1,889.08                   | 15.7               | 1,904.78  |

#### For further information, contact:

Wisconsin Department of Corrections 3099 East Washington Avenue Post Office Box 7925 Madison, Wisconsin 53707-7925

Phone: (608) 240-5300 Fax: (608) 240-3330 www.doc.wi.gov