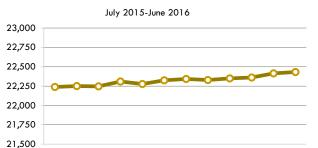
#### End of Month Inmate Population

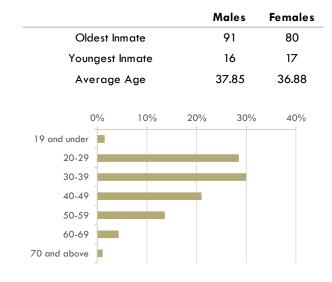
June 2016	
Facility	Population
Maximum Security	
Columbia Cl	830
Dodge Cl	1,619
Green Bay Cl	1,083
Taycheedah Cl	860
Waupun Cl	1,230
Wisconsin Secure Program Facility	416
Medium Security	
Fox Lake Cl	1,325
Jackson Cl	980
Kettle Moraine Cl	1,177
Milwaukee Secure Detention Facility	399
New Lisbon Cl	1,037
Oshkosh Cl	2,049
Prairie Du Chien Cl	515
Racine Cl	1,674
Racine Youthful Offender	450
Redgranite Cl	1,018
Stanley Cl	1,574
Wisconsin Resource Center	357
Minimum Security	
Chippewa Valley CTF	495
Oakhill Cl	681
Strutevant Transitional Facility	150
Correctional Centers male (14)	1,928
Correctional Centers female (3)	487
Contract Beds	97
Total Males	21,042
Total Females	1,389
Grand Total	22,431

## Monthly Inmate Population Trend



# Admissions to Prison





# Race and Ethnicity

	Males	Females
White	53%	70%
Black	43%	22%
American Indian/Alaskan Native	4%	6%
Asian or Pacific Islander	1%	1%
Ethnicity		
Hispanic or Latino	21%	9%

## Mental Health

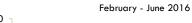
84% of M	ale inmates have a mental health condition	on. Of these
	7% have a serious condition*	

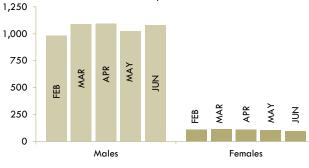
81% of Female inmates have a mental health condition. Of these 29% have a serious condition\*

\*e.g. bipolar disorder, schizophrenia, personality disorder, severe depression



Jul Aug Sep Oct Nov Dec Jan Feb Mar Apr May Jun



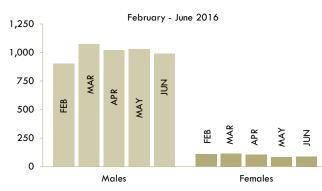


# Admissions by Type

# June 2016

DCC Hold	36%
Revocation, No New Sentence	10%
New Sentence Only	23%
Revocation, New Sentence	26%
Alternative to Revocation	4%
Other	0%

# **Releases from Prison**



# **Inmate Programs and Activities**

Anger Management	Pre-Release
AODA	Recreation
Cognitive Intervention	Religious Programs
Community Service	Reentry Initiatives
Domestic Violence	Sex Offender Treatment
Parenting	Work Programs

70% of inmates have alcohol or drug abuse (AODA) treatment needs

#### **Education Programs**

HSED/GED	English as a Second Language
Career & Technical Education	Special Education
Correspondence Courses	Title 1

## **Education Enrollment**

	Current Enrollment
Academic	2,272
Career and Technical Education	584
Total	2,856

### Cost per Inmate

#### July 1, 2014- June 30, 2015

	Daily	One Year
Males	\$88.75	\$32,394.71
Females	\$108.83	\$39,724.00
	Daily	One Year
Maximum	<b>Daily</b> \$101.95	<b>One Year</b> \$37,212.89
Maximum Medium		

# Division of Adult Institutions



For further information, contact:

3099 East Washington Avenue

Madison, Wisconsin 53707-7925

Post Office Box 7925

Phone: (608) 240-5104 Fax: (608) 240-3310 http://www.wi-doc.com

Wisconsin Department of Corrections

# Corrections at a Glance

#### June 2016

#### The Division of Adult Institutions protects the public through secure and humane treatment of inmates committed to its custody and affords inmates the opportunity to gain skills and insight into their criminal behavior that are needed to support a crime-free life upon release to the community

State of Wisconsin Department of Corrections