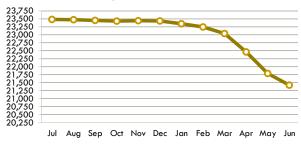
End of Month Persons in our Care Population*

I	u	n	6	2	O	2	O

769 1,389 1,034 833 1,198 463
1,389 1,034 833 1,198 463
1,389 1,034 833 1,198 463
1,034 833 1,198 463
833 1,198 463
1,198 463
463
_
347
1,275
956
1,133
470
993
1,960
486
1,585
405
969
1,492
392
652
113
1,608
458
440
21,420
21,420 20,086

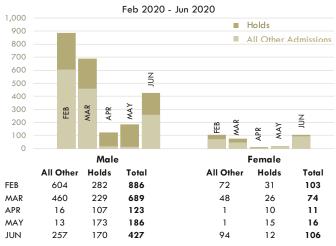
$Monthly\ Persons\ in\ our\ Care\ Population\ Trend$

July 2019 - June 2020



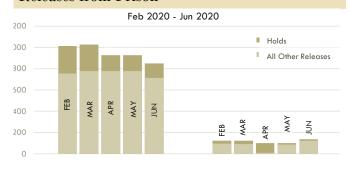
^{*}As of the last Friday of each month

Admissions to Prison



In response to the COVID-19 health crisis, regular admissions were suspended March 23rd with limited admissions resuming on June 1st. Any non-hold admissions during this time started as holds and then were updated to reflect a revocation admission.

Releases from Prison



	IV	laie			remaie	
	All Other	Holds	Total	All Other	Holds	Total
FEB	755	268	1,013	97	30	126
MAR	776	260	1,027	91	33	123
APR	778	149	925	88	13	101
MAY	553	125	925	40	15	101
JUN	716	136	852	123	13	136

Total Releases	988
Mandatory Release/Extended Supervision	76%
Released from DCC Hold	15%
Released from ATR	1%
Discharged from Sentence	3%
Paroled	4%

Age

	Males	Females
Oldest Person in our Care	96	81
Youngest Person in our Care	18	18
Average Age	39	38
Category		
19 and younger	172	6
20-29	4,850	340
30-39	6,340	504
40-49	4,312	271
50-59	2,788	154
60-69	1,227	47
70 and older	313	9

Race and Ethnicity

	Males	Females
White	50%	69%
Black	44%	22%
American Indian/Alaskan Native	4%	8%
Asian or Pacific Islander	1%	1%
Ethnicity		
Hispanic or Latino	8%	3%

Highest Grade Completed

	Males	Females
< 9th Grade	4%	4%
9th - 12th Grade no HSED	25%	23%
HSED/GED	46%	42%
Some Grad or Voc.	18%	23%
Associates, Bachelors, Masters, or PhD.	6%	7%
Unknown	1%	1%

Mental Health

39% of Male Persons in our Care have a mental health condition.

Of these, 7% have a serious condition.*

89% of Female Persons in our Care have a mental health condition $Of \ these, 35\% \ have \ a \ serious \ condition.*$

*e.g. bipolar disorder, schizophrenia, personality disorder, severe depression

Education

	Awards
HSED	14
GED	11
Total	25

Programs and Activities

Adult Basic Education	Pre-Release
Anger Management	Recreation
Career Technical Education	Reentry Initiatives
Cognitive Behavioral Programs	Religious Programs
Community Service	Sex Offender Treatment
Domestic Violence	Substance Use Disorder
Parenting	Work Programs

Cost per Person

July 1, 2018 - June 30, 2019

	Daily	One Year
Males	\$90	\$32,767
Females	\$103	\$37,743
Facilities by Security Level	Daily	One Year
Facilities by Security Level	Daily \$110	One Year \$40,175
• •	•	

Division of Adult Institutions



Corrections at a Glance

June 2020

For further information, contact:

Wisconsin Department of Corrections 3099 East Washington Avenue Post Office Box 7925 Madison, Wisconsin 53707-7925

Phone: (608) 240-5104 Fax: (608) 240-3310 https://doc.wi.gov The Division of Adult Institutions protects the public through secure and humane treatment of Persons in Our Cares committed to its custody and affords Persons in Our Cares the opportunity to gain skills and insight into their criminal behavior that are needed to support a crime-free life upon release to the community.

State of Wisconsin Department of Corrections