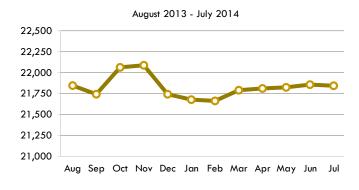
End of Month Inmate Population

July 2014

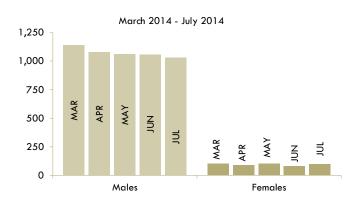
Facility	Population
Maximum Security	
Columbia CI	840
Dodge CI*	1,604
Green Bay Cl	1,095
Taycheedah CI	765
Waupun Cl	1,237
Wisconsin Secure Program Facility	459
Medium Security	
Fox Lake CI	1,326
Jackson CI	985
Kettle Moraine Cl	1,175
Milwaukee Secure Detention Facility	354
New Lisbon CI	1,015
Oshkosh CI	2,038
Prairie Du Chien Cl	516
Racine CI	1,576
Racine Youthful Offender	448
Redgranite CI	1,026
Stanley CI	1,508
Wisconsin Resource Center	341
Minimum Security	
Chippewa Valley CTF	482
Oakhill Cl	665
Strutevant Transitional Facility	150
Correctional Centers male (14)	1,748
Correctional Centers female (3)	458
Contract Beds	33
Total Males	20,582
Total Females	1,262
Grand Total	21,844
*·	

^{*}includes 1 female inmates in DCI infirmary

Monthly Inmate Population Trend



Admissions to Prison

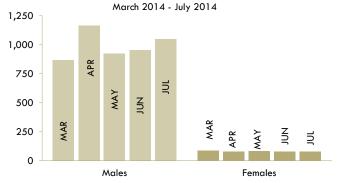


Admissions by Type

July 2014

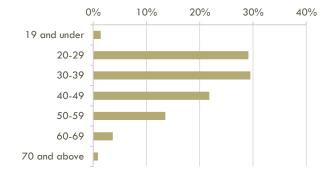
DCC Hold	38%
Revocation, No New Sentence	9%
New Sentence, No Revocation	24%
Revocation, New Sentence	24%
Alternative to Revocation	5%
Other	0%

Releases from Prison



Age

	Males	Females
Oldest Inmate	97	85
Youngest Inmate	15	17
Average Age	37.60	36.95



Race and Ethnicity

	Males	Females
White	54%	69%
Black	42%	23%
American Indian/Alaskan Native	3%	7%
Asian or Pacific Islander	1%	1%
Ethnicity		
Hispanic or Latino	9%	3%

Mental Health

33% of Male inmates have a mental health condition. Of these 8% have a serious condition*

76% of Female inmates have a mental health condition. Of these 27% have a serious condition*

^{*}e.g. bipolar disorder, schizophrenia, personality disorder, severe depression

Inmate Programs and Activities

Pre-Release
Recreation
Religious Programs
Reentry Initiatives
Sex Offender Treatment
Work Programs

70% of inmates have alcohol or drug abuse (AODA) treatment needs

Education Programs

HSED/GED	English as a Second Language
Career & Technical Education	Special Education
Correspondence Courses	Title 1

Education Enrollment

	Current Enrollment
Academic	1,788
Career and Technical Education	549
Total	2,337

Cost per Inmate

July 1, 2012- June 30, 2013

	Daily	One Year
Males	\$86.42	\$32,582.74
Females	\$113.44	\$41,404.73
	Daily	One Year
Maximum	Daily \$104.44	One Year \$38,225.08
Maximum Medium	•	

Division of Adult Institutions



Corrections at a Glance

July 2014

For further information, contact:

Wisconsin Department of Corrections 3099 East Washington Avenue Post Office Box 7925 Madison, Wisconsin 53707-7925

Phone: (608) 240-5104 Fax: (608) 240-3310 http://www.wi-doc.com The Division of Adult Institutions protects the public through secure and humane treatment of inmates committed to its custody and affords inmates the opportunity to gain skills and insight into their criminal behavior that are needed to support a crime-free life upon release to the community