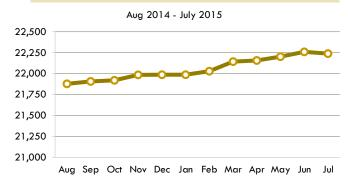
#### **End of Month Inmate Population**

**July 2015** 

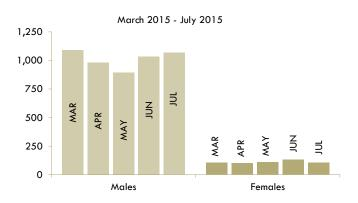
July 2015	
Facility	Population
Maximum Security	
Columbia CI	820
Dodge CI	1,634
Green Bay Cl	1,028
Taycheedah CI	887
Waupun Cl	1,245
Wisconsin Secure Program Facility	437
Medium Security	
Fox Lake CI	1,321
Jackson CI	980
Kettle Moraine Cl	1,183
Milwaukee Secure Detention Facility	415
New Lisbon CI	1,026
Oshkosh CI	2,035
Prairie Du Chien Cl	512
Racine CI	1,615
Racine Youthful Offender	449
Redgranite CI	1,018
Stanley CI	1,537
Wisconsin Resource Center	365
Minimum Security	
Chippewa Valley CTF	494
Oakhill CI	681
Strutevant Transitional Facility	152
Correctional Centers male (14)	1,895
Correctional Centers female (3)	478
Contract Beds	32
Total Males	20,833
Total Females	1,406
Grand Total	22,239
*	

<sup>\*</sup>includes 1 female inmates in DCI infirmary

#### Monthly Inmate Population Trend



#### **Admissions to Prison**

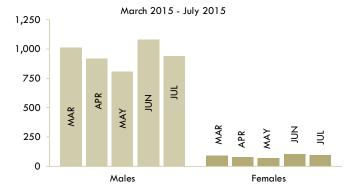


#### Admissions by Type

July 2015

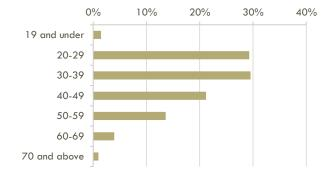
DCC Hold	39%
Revocation, No New Sentence	7%
New Sentence Only	23%
Revocation, New Sentence	25%
Alternative to Revocation	5%
Other	0%

#### Releases from Prison



#### Age

	Males	Females
Oldest Inmate	98	79
Youngest Inmate	15	16
Average Age	37.78	36.87



### Race and Ethnicity

	Males	Females
White	54%	70%
Black	42%	23%
American Indian/Alaskan Native	3%	6%
Asian or Pacific Islander	1%	1%
Ethnicity		
Hispanic or Latino	10%	3%

#### Mental Health

33% of Male inmates have a mental health condition. Of these \$8% have a serious condition  $\!\!^*$ 

78% of Female inmates have a mental health condition. Of these 28% have a serious condition\*

<sup>\*</sup>e.g. bipolar disorder, schizophrenia, personality disorder, severe depression

#### **Inmate Programs and Activities**

Anger Management	Pre-Release
AODA	Recreation
Cognitive Intervention	Religious Programs
Community Service	Reentry Initiatives
Domestic Violence	Sex Offender Treatment
Parenting	Work Programs

70% of inmates have alcohol or drug abuse (AODA) treatment needs

#### **Education Programs**

HSED/GED	English as a Second Language
Career & Technical Education	Special Education
Correspondence Courses	Title 1

#### **Education Enrollment**

	Current Enrollment
Academic	2,020
Career and Technical Education	503
Total	2,523

#### Cost per Inmate

July 1, 2013- June 30, 2014

	Daily	One Year
Males	\$88.29	\$32,313.08
Females	\$115.18	\$42,040.74
	Daily	One Year
Maximum	<b>Daily</b> \$107.06	One Year \$39,075.41
Maximum Medium		

# Division of Adult Institutions



## Corrections at a Glance

July 2015

#### For further information, contact:

Wisconsin Department of Corrections 3099 East Washington Avenue Post Office Box 7925 Madison, Wisconsin 53707-7925

Phone: (608) 240-5104 Fax: (608) 240-3310 http://www.wi-doc.com The Division of Adult Institutions protects the public through secure and humane treatment of inmates committed to its custody and affords inmates the opportunity to gain skills and insight into their criminal behavior that are needed to support a crime-free life upon release to the community