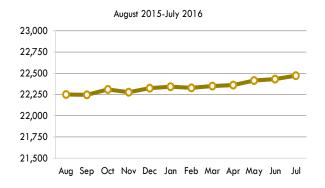
#### **End of Month Inmate Population**

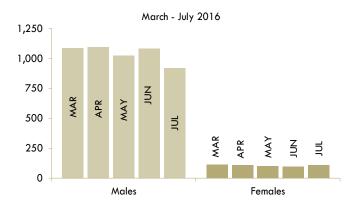
**July 2016** 

Facility	Population
Maximum Security	
Columbia CI	832
Dodge CI	1,633
Green Bay Cl	1,082
Taycheedah CI	862
Waupun CI	1,219
Wisconsin Secure Program Facility	412
Medium Security	
Fox Lake CI	1,344
Jackson CI	986
Kettle Moraine Cl	1,184
Milwaukee Secure Detention Facility	411
New Lisbon CI	1,032
Oshkosh CI	2,061
Prairie Du Chien Cl	515
Racine CI	1,676
Racine Youthful Offender	450
Redgranite CI	1,023
Stanley CI	1,566
Wisconsin Resource Center	367
Minimum Security	
Chippewa Valley CTF	500
Oakhill Cl	677
Strutevant Transitional Facility	148
Correctional Centers male (14)	1,876
Correctional Centers female (3)	475
Contract Beds	140
Total Males	21,090
Total Females	1,381
Grand Total	22,471

### Monthly Inmate Population Trend



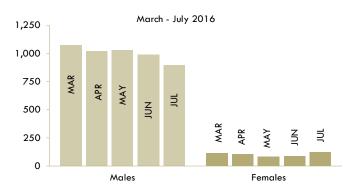
#### **Admissions to Prison**



#### Releases by Type

July 2016	
Mandatory Release/Extended Supervision	56%
Released from DCC Hold	28%
Released from ATR	10%
Discharged from Sentence	3%
Paroled	1%
Other	1%

#### Releases from Prison



#### Age

		M	ales	Females
Oldest	Inmate		92	80
Younges	t Inmate		15	17
Averag	je Age	3	7.86	36.82
0%	10%	20%	30%	40%
19 and under				
20-29				
30-39				
40-49				
50-59				
60-69	•			
70 and above				

#### Race and Ethnicity

	Males	Females
White	53%	70%
Black	43%	22%
American Indian/Alaskan Native	4%	7%
Asian or Pacific Islander	1%	1%
Ethnicity		
Hispanic or Latino	9%	3%

#### Mental Health

34% of Male inmates have a mental health condition. Of these 7% have a serious condition  $\!\!\!^*$ 

83% of Female inmates have a mental health condition. Of these 29% have a serious condition\*

<sup>\*</sup>e.g. bipolar disorder, schizophrenia, personality disorder, severe depression

#### **Inmate Programs and Activities**

Anger Management	Pre-Release
AODA	Recreation
Cognitive Intervention	Religious Programs
Community Service	Reentry Initiatives
Domestic Violence	Sex Offender Treatment
Parenting	Work Programs

70% of inmates have alcohol or drug abuse (AODA) treatment needs

#### **Education Programs**

HSED/GED	English as a Second Language
Career & Technical Education	Special Education
Correspondence Courses	Title 1

#### **Education Enrollment**

	Current Enrollment
Academic	2,280
Career and Technical Education	550
Total	2,830

#### Cost per Inmate

July 1, 2014- June 30, 2015

	Daily	One Year
Males	\$88.75	\$32,394.71
Females	\$108.83	\$39,724.00
	Daily	One Year
Maximum	\$101.95	\$37,212.89
Medium	\$82.41	\$30,080.87
Minimum/Centers	\$88.13	\$32,169.07

# Division of Adult Institutions



## Corrections at a Glance

July 2016

#### For further information, contact:

Wisconsin Department of Corrections 3099 East Washington Avenue Post Office Box 7925 Madison, Wisconsin 53707-7925

Phone: (608) 240-5104 Fax: (608) 240-3310 http://www.wi-doc.com The Division of Adult Institutions protects the public through secure and humane treatment of inmates committed to its custody and affords inmates the opportunity to gain skills and insight into their criminal behavior that are needed to support a crime-free life upon release to the community