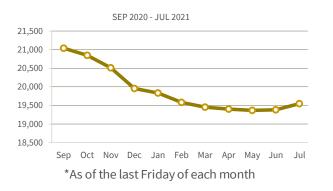
END OF MONTH PRISON POPULATION*

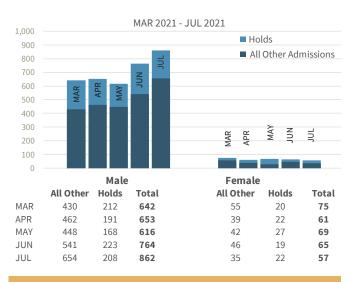
JULY 2021

Facility	Population
Maximum Security	
Columbia CI	682
Dodge CI	1,471
Green Bay CI	905
Taycheedah CI	734
Waupun Cl	939
Wisconsin Secure Program Facility	375
Wisconsin Resource Center	384
Medium Security	
Fox Lake CI	1,183
Jackson CI	895
Kettle Moraine CI	1,101
Milwaukee Secure Detention Facility	246
New Lisbon Cl	930
Oshkosh CI	1,891
Racine CI	1,569
Racine Youthful Offender CF	287
Redgranite CI	839
Stanley CI	1,374
Minimum Security	
Chippewa Valley CTF	365
Oakhill CI	632
Prairie du Chien Cl	442
Sturtevant Transitional Facility	125
Correctional Centers male (14)	1,456
Correctional Centers female (2)	430
Contract Beds	293
Grand Total	19,548
Total Males	18,340
Total Females	1,208

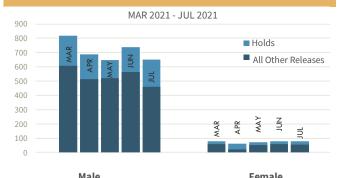
MONTHLY PRISON POPULATION TREND



ADMISSIONS TO PRISON



RELEASES FROM PRISON



	IVI a	ile		г	emate	
	All Other	Holds	Total	All Other	Holds	Total
MAR	608	210	818	58	20	78
APR	515	172	687	43	20	63
MAY	520	127	647	50	20	70
JUN	563	176	739	59	20	79
JUL	459	191	650	56	21	77

727	
451	62.0%
212	29.2%
3	0.4%
30	4.1%
25	3.4%
6	0.8%
	451 212 3 30 25

AGE

	Males	Females
Oldest Person in our Care	97	77
Youngest Person in our Care	18	18
Average Age	40	37
Category		
19 and younger	110	3
20-29	4,037	292
30-39	5,846	470
40-49	4,072	242
50-59	2,756	149
60-69	1,215	41
70 and older	322	11

RACE AND ETHNICITY

	Males	Females
	Mates	remates
White	51%	70%
Black	44%	21%
American Indian/Alaskan Native	4%	8%
Asian or Pacific Islander	1%	1%
Ethnicity		
Hispanic or Latino	10%	6%

HIGHEST GRADE COMPLETED

	Males	Females
< 9th Grade	4%	3%
9th - 12th Grade no HSED	25%	24%
HSED/GED	47%	41%
Some Grad or Voc.	18%	25%
Associates, Bachelors, Masters, or PhD	6%	7%
Unknown	1%	1%

MENTAL HEALTH

40% of Male Persons in our Care have a mental health condition.

Of these, 7% have a serious condition.*

92% of Female Persons in our Care have a mental health condition.

Of these, 38% have a serious condition.*

EDUCATION

	Awards
HSED	7
GED	13
Total	20

PROGRAMS AND ACTIVITIES

Adult Basic Education Pre-Release
Anger Management Recreation
Career Technical Education Reentry Initiatives
Cognitive Behavioral Programs
Community Service Sex Offender Treatment
Domestic Violence Substance Use Disorder
Parenting Work Programs

COST PER PERSON

July 1, 2019 - June 30, 2020

	Daily	One Year
Males	\$98	\$35,735
Females	\$113	\$41,121
Facilities by Security Level	Daily	One Year
Facilities by Security Level Maximum	\$122	One Year \$44,716



DIVISION OF ADULT INSTITUTIONS

CORRECTIONS AT A GLANCE

JULY 2021

For further information, contact:

Wisconsin Department of Corrections 3099 East Washington Avenue Post Office Box 7925 Madison, Wisconsin 53707-7925

Phone: (608) 240-5104 Fax: (608) 240-3310 https://doc.wi.gov The Division of Adult Institutions protects the public through secure and humane treatment of Persons in Our Cares committed to its custody and affords Persons in Our Cares the opportunity to gain skills and insight into their criminal behavior that are needed to support a crime-free life upon release to the community.

State of Wisconsin Department of Corrections

^{*}e.g. bipolar disorder, schizophrenia, personality disorder, severe depression