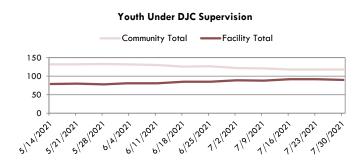
Admissions

| | Male | Female | Total | | |
|--|------|--------|-------|--|--|
| DJC Commitment | 2 | 2 | 4 | | |
| Youth admitted to a facility under a court ordered state juvenile commitment | | | | | |
| Change of Placement | 1 | 0 | 1 | | |
| Youth returning to a facility from County Supervison under a previous order | | | | | |
| Direct County Referral | 1 | 0 | 1 | | |
| Total | 4 | 2 | 6 | | |

Age

| | 15 and Younger | 16 | 17 | 18 | Over 18 |
|-----------|-------------------|----------------|---------------|---------------|---------|
| Facility | 32.5% | 1 9.6 % | 40 .1% | 4.5% | 3.3% |
| Male | 30.3% | 20.1% | 41.1% | 4.9% | 3.6% |
| Female | 57.1% | 14.3% | 28.6% | 0.0% | 0.0% |
| Community | 3.3% | 9.3 % | 13.3% | 29 .1% | 45.0% |
| Male | 2.7% | 6.4% | 12.7% | 31.8% | 46.4% |
| Female | 10.2% | 40.4% | 19.9% | 0.0% | 29.5% |

Population Trends

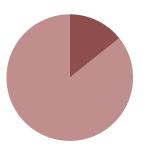


Community numbers include only those youth supervised by DJC upon release.

Facility numbers include both long term (commitments) and short term (sanctions & detention) placements at CLS, LHS, Grow, and MJTC.

New Commitments by County and Type





New commitments in July were from the following counties: Brown, Dane, Kenosha, Lincoln, Milwaukee

Releases

| | Male | Female | Total |
|-------------------------------|------|--------|-------|
| Expiration of Commitment | 3 | 2 | 5 |
| Release to County Supervision | 2 | 0 | 2 |
| Release to DAI | 1 | 0 | 1 |
| Release to Interstate Compact | 1 | 0 | 1 |
| Total | 7 | 2 | 9 |

Race

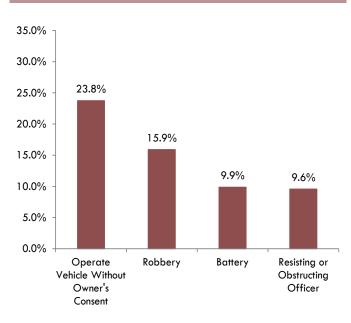
| | Asian/ Pacific Islander | Black | North American Indian | White | Unknown |
|-----------|-------------------------------|---------------|-----------------------------|-------|---------|
| Facility | 0.0% | 72.4 % | 5.8% | 21.8% | 0.0% |
| Male | 0.0% | 72.5% | 6.3% | 21.2% | 0.0% |
| Female | 0.0% | 71.5% | 0.0% | 28.5% | 0.0% |
| Community | 0.8% | 60.0% | 0.0% | 37.5% | 1.7% |
| Male | 0.9% | 60.9% | 0.0% | 36.4% | 1.8% |
| Female | 0.0% | 50.4% | 0.0% | 49.6% | 0.0% |

Mental Health

93% of Youth at Copper Lake/Lincoln Hills School have a mental health condition*. Of those youth, 25% have a serious condition.

*e.g. personality disorder, severe depression

Prominent Offenses for Youth in a Facility



Youth by County of Commitment (as of 7/31/2021)

| County | CLS | LHS | Total |
|------------|-----|-----|-------|
| Brown | 2 | 2 | 4 |
| Columbia | 0 | 1 | 1 |
| Dane | 0 | 8 | 8 |
| Kenosha | 3 | 8 | 11 |
| Marathon | 0 | 1 | 1 |
| Marinette | 0 | 1 | 1 |
| Milwaukee | 2 | 24 | 26 |
| Outagamie | 0 | 2 | 2 |
| Racine | 0 | 5 | 5 |
| Shawano | 1 | 0 | 1 |
| Sheboygan | 1 | 1 | 2 |
| Vilas | 0 | 1 | 1 |
| Walworth | 0 | 1 | 1 |
| Washington | 0 | 1 1 | |
| Total | 9 | 56 | 65 |

To select one county of commitment for the youth, a hierarchy of commitment types were developed:

Adult Prison, Serious Juvenile Offender, Juvenile, Tribal, Other State, and Adult Probation Education at CLS/LHS July 2019 – June 2020

| High School Achievements | LHS | CLS | Total |
|------------------------------|--------|-------|--------|
| Credits Earned | 277.25 | 43.50 | 320.75 |
| Diplomas Awarded | 3 | 1 | 4 |
| Equivalency Diplomas Awarded | 13 | 3 | 16 |

Division of Juvenile Corrections



Corrections at a Glance

July 2021

For further information, contact:

Wisconsin Department of Corrections 3099 East Washington Avenue Post Office Box 8930 Madison, Wisconsin 53708-8930 Phone: (608) 240-5900 Fax: (608) 240-3371

Brochure available online at: www.doc.wi.gov/Pages/DataResearch/DataAndReports We Believe In YOU!

Youth

Our organization

 ${\bf U} niting families and communities$

DJC: Building hope to develop healthy youth, caring professionals, strong families, and safe communities.