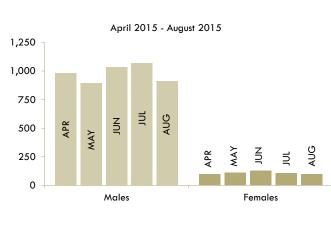
#### End of Month Inmate Population

August 2015	
Facility	Population
Maximum Security	
Columbia Cl	830
Dodge Cl	1,615
Green Bay Cl	1,035
Taycheedah Cl	884
Waupun Cl	1,245
Wisconsin Secure Program Facility	430
Medium Security	
Fox Lake CI	1,315
Jackson Cl	965
Kettle Moraine Cl	1,180
Milwaukee Secure Detention Facility	428
New Lisbon Cl	1,025
Oshkosh Cl	2,024
Prairie Du Chien Cl	513
Racine CI	1,602
Racine Youthful Offender	450
Redgranite Cl	1,024
Stanley Cl	1,548
Wisconsin Resource Center	372
Minimum Security	
Chippewa Valley CTF	479
Oakhill Cl	674
Strutevant Transitional Facility	152
Correctional Centers male (14)	1,949
Correctional Centers female (3)	482
Contract Beds	29
Total Males	20,843
Total Females	1,407
Grand Total	22,250

# Admissions to Prison

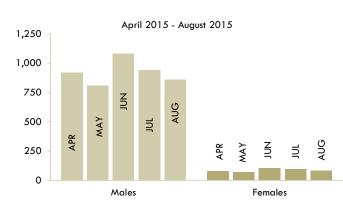


# Admissions by Type

#### August 2015

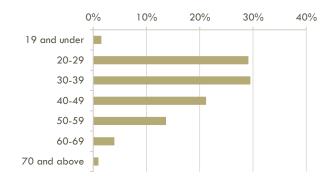
DCC Hold	36%
Revocation, No New Sentence	9%
New Sentence Only	24%
Revocation, New Sentence	26%
Alternative to Revocation	4%
Other	0%

### **Releases from Prison**



### Age

	Males	Females
Oldest Inmate	98	79
Youngest Inmate	15	16
Average Age	37.79	37.00



# Race and Ethnicity

	Males	Females
White	54%	71%
Black	42%	22%
American Indian/Alaskan Native	3%	6%
Asian or Pacific Islander	1%	1%
Ethnicity		
Hispanic or Latino	10%	3%

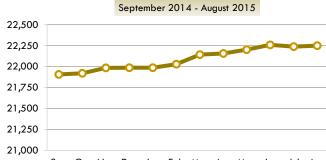
# Mental Health

33% of Male inmates have a mental health condition. Of these 8% have a serious condition\*

79% of Female inmates have a mental health condition. Of these 28% have a serious condition\*

\*e.g. bipolar disorder, schizophrenia, personality disorder, severe depression

# Monthly Inmate Population Trend



Sep Oct Nov Dec Jan Feb Mar Apr May Jun Jul Aug

# **Inmate Programs and Activities**

Anger Management	Pre-Release
AODA	Recreation
Cognitive Intervention	Religious Programs
Community Service	Reentry Initiatives
Domestic Violence	Sex Offender Treatment
Parenting	Work Programs

70% of inmates have alcohol or drug abuse (AODA) treatment needs

#### **Education Programs**

HSED/GED	English as a Second Language
Career & Technical Education	Special Education
Correspondence Courses	Title 1

### **Education Enrollment**

	Current Enrollment
Academic	2,025
Career and Technical Education	532
Total	2,557

#### Cost per Inmate

July 1, 2013- June 30, 2014

Daily	One Year
\$88.29	\$32,313.08
\$115.18	\$42,040.74
Daily	One Year
<b>Daily</b> \$107.06	<b>One Year</b> \$39,075.41
•	
	\$88.29

# Division of Adult Institutions



For further information, contact:

3099 East Washington Avenue

Madison, Wisconsin 53707-7925

Post Office Box 7925

Phone: (608) 240-5104 Fax: (608) 240-3310 http://www.wi-doc.com

Wisconsin Department of Corrections

# Corrections at a Glance

#### August 2015

The Division of Adult Institutions protects the public through secure and humane treatment of inmates committed to its custody and affords inmates the opportunity to gain skills and insight into their criminal behavior that are needed to support a crime-free life upon release to the community