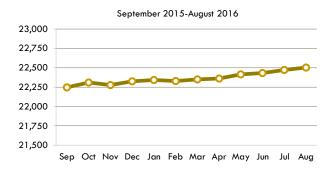
End of Month Inmate Population

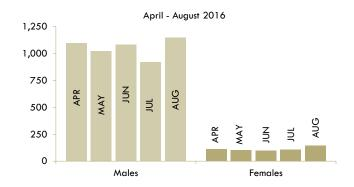
August 2016

Facility	Population
Maximum Security	
Columbia CI	829
Dodge CI	1,632
Green Bay Cl	1,087
Taycheedah Cl	873
Waupun CI	1,228
Wisconsin Secure Program Facility	415
Medium Security	
Fox Lake CI	1,347
Jackson CI	976
Kettle Moraine Cl	1,180
Milwaukee Secure Detention Facility	397
New Lisbon CI	1,040
Oshkosh CI	2,063
Prairie Du Chien Cl	514
Racine CI	1,670
Racine Youthful Offender	449
Redgranite CI	1,021
Stanley CI	1 , 577
Wisconsin Resource Center	359
Minimum Security	
Chippewa Valley CTF	488
Oakhill CI	683
Strutevant Transitional Facility	145
Correctional Centers male (14)	1,890
Correctional Centers female (3)	497
Contract Beds	143
Total Males	21,091
Total Females	1,412
Grand Total	22,503

Monthly Inmate Population Trend



Admissions to Prison

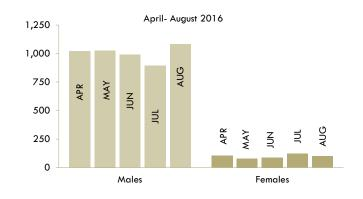


Releases by Type

August 2016

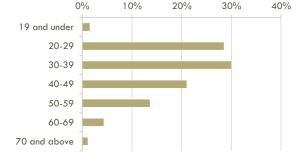
Mandatory Release/Extended Supervision	62%
Released from DCC Hold	26%
Released from ATR	8%
Discharged from Sentence	2%
Paroled	1%
Other	1%

Releases from Prison



Age

	Males	Females
Oldest Inmate	92	80
Youngest Inmate	15	17
Average Age	37.90	36.86



Race and Ethnicity

	Males	Females
White	52%	71%
Black	43%	22%
American Indian/Alaskan Native	4%	6%
Asian or Pacific Islander	1%	1%
Ethnicity		
Hispanic or Latino	9%	3%

Mental Health

34% of Male inmates have a mental health condition. Of these $\,\,7\%$ have a serious condition*

82% of Female inmates have a mental health condition. Of these 28% have a serious condition*

*e.g. bipolar disorder, schizophrenia, personality disorder, severe depression

Inmate Programs and Activities

Anger Management	Pre-Release
AODA	Recreation
Cognitive Intervention	Religious Programs
Community Service	Reentry Initiatives
Domestic Violence	Sex Offender Treatment
Parenting	Work Programs

70% of inmates have alcohol or drug abuse (AODA) treatment needs

Education Programs

HSED/GED	English as a Second Language
Career & Technical Education	Special Education
Correspondence Courses	Title 1

Education Enrollment

	Current Enrollment	
Academic	2,282	
Career and Technical Education	554	
Total	2,836	

Cost per Inmate

July 1, 2014- June 30, 2015

	Daily	One Year
Males	\$88.75	\$32,394.71
Females	\$108.83	\$39,724.00
	Daily	One Year
Maximum	\$101.95	\$37,212.89
Medium	\$82.41	\$30,080.87
Minimum/Centers	\$88.13	\$32,169.07

Division of Adult Institutions



Corrections at a Glance

August 2016

For further information, contact:

Wisconsin Department of Corrections 3099 East Washington Avenue Post Office Box 7925 Madison, Wisconsin 53707-7925

Phone: (608) 240-5104 Fax: (608) 240-3310 http://www.wi-doc.com The Division of Adult Institutions protects the public through secure and humane treatment of inmates committed to its custody and affords inmates the opportunity to gain skills and insight into their criminal behavior that are needed to support a crime-free life upon release to the community