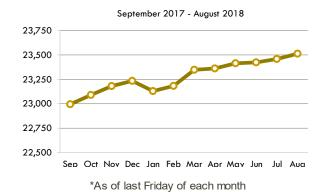
End of Month Inmate Population*

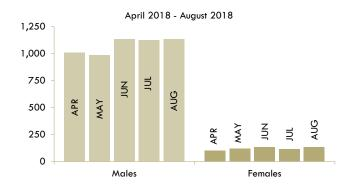
August 2018

Facility	Population
Maximum Security	
Columbia CI	849
Dodge CI	1,672
Green Bay Cl	1,098
Taycheedah Cl	945
Waupun Cl	1,265
Wisconsin Secure Program Facility	481
Medium Security	
Fox Lake CI	1,350
Jackson CI	993
Kettle Moraine Cl	1,18 <i>7</i>
Milwaukee Secure Detention Facility	471
New Lisbon CI	1,047
Oshkosh CI	2,053
Prairie Du Chien CI	512
Racine CI	1,672
Racine Youthful Offender CF	460
Redgranite CI	1,026
Stanley CI	1,602
Wisconsin Resource Center	356
Minimum Security	
Chippewa Valley CTF	500
Oakhill CI	754
Strutevant Transitional Facility	142
Correctional Centers male (14)	2,007
Correctional Centers female (2)	555
Contract Beds	515
Total Males	21,967
Total Females	1,545
Grand Total	23,512

Monthly Inmate Population Trend



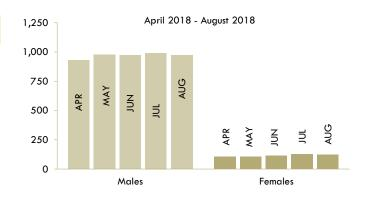
Admissions to Prison



Releases by Type

Total Releases	1,094
Mandatory Release/Extended Supervision	58%
Released from DCC Hold	23%
Released from ATR	11%
Discharged from Sentence	4%
Paroled	3%
Other	<1%

Releases from Prison



Age

	Males	Females
Oldest Inmate	94	79
Youngest Inmate	15	1 <i>7</i>
Average Age	38.27	36.59
Category	Count	% of Total Population
19 and under	371	2%
20-29	6,298	29%
30-39	7,549	30%
40-49	4,804	21%
50-59	3,121	14%
60-69	1,142	4%
70 and above	287	1%

Race and Ethnicity

	Males	Females
White	52%	68%
Black	43%	22%
American Indian/Alaskan Native	4%	8%
Asian or Pacific Islander	1%	1%
Ethnicity		
Hispanic or Latino	8%	3%

Highest Grade Completed

	Males	Females
< 9th Grade	4%	4%
9th - 12th Grade no HSED	26%	21%
HSED/GED	46%	45%
Some Grad or Voc.	17%	23%
Associates, Bachelors, Masters, or PhD.	5%	6%
Unknown	2%	1%

Mental Health

38% of Male inmates have a mental health condition. Of these 8% have a serious condition*

83% of Female inmates have a mental health condition. Of these 28% have a serious condition*

*e.g. bipolar disorder, schizophrenia, personality disorder, severe depression

Education

	Awards This Month
HSED	23
GED	13
Total	36

Inmate Programs and Activities

Anger Management	Pre-Release
SUD/AODA	Recreation
Cognitive Intervention	Religious Programs
Community Service	Reentry Initiatives
Domestic Violence	Sex Offender Treatment
Parenting	Work Programs

Cost per Inmate

July 1, 2016 - June 30, 2017

	Daily	One Year
Males	\$89	\$32,340
Females	\$106	\$38,643
Facilities by Security Level	Daily	One Year
Facilities by Security Level Maximum	Daily \$105	One Year \$233,409,387

Division of Adult Institutions



Corrections at a Glance

August 2018

For further information, contact:

Wisconsin Department of Corrections 3099 East Washington Avenue Post Office Box 7925 Madison, Wisconsin 53707-7925

Phone: (608) 240-5104 Fax: (608) 240-3310 https://doc.wi.gov The Division of Adult Institutions protects the public through secure and humane treatment of inmates committed to its custody and affords inmates the opportunity to gain skills and insight into their criminal behavior that are needed to support a crime-free life upon release to the community