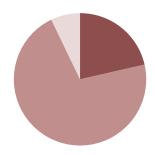
Admissions

	Male	Female	Total	
New Commitment (State)	11	3	14	
Court order committing Youth to a juveni	le correctio	nal facility		
Change of Placement	2	0	2	
Youth returning to a facility without a new commitment				
DJC Sanction/Hold	12	0	12	
County Sanction/Hold	2	0	2	
Direct County Referral	2	0	2	
Transfer from DAI	1	0	1	
Total	30	3	33	

New Commitments by County and Type





New commitments in August were from the following counties: Brown, Dane, Milwaukee, Price, Sheboygan, and Waushara

Releases

	Male	Female	Total
Transfer to Type 2	16	0	16
Expiration of Commitment	5	0	5
Release from a County Sanction/Hold	1	0	1
Release to County Supervision	6	0	6
Release to DAI	1	0	1
Graduated from Grow Program	1	0	1
Terminated from Grow Program	1	0	1
Total	31	0	31

Age

	15 and				
	Younger	16	17	18	Over 18
Facility	16.8%	26.7%	42.9%	5.0%	8.7%
Male	15.5%	25.4%	45.1%	5.6%	8.5%
Female	26.3%	36.8%	26.3%	0.0%	10.5%
Community	3.8%	6.8%	10.6%	28.8%	50.0%
Male	4.0%	5.7%	11.3%	28.2%	50.8%
Female	0.0%	25.0%	0.0%	37.5%	37.5%

Race

	Asian/ Pacific Islander	Black	North American Indian	White	Unknown
Facility	0.0%	72.1%	2.5%	24.8%	0.6%
Male	0.0%	73.9%	0.7%	24.7%	0.7%
Female	0.0%	57.9%	15.8%	26.3%	0.0%
Community	0.8%	50.8%	3.0%	42.4%	3.0%
Male	0.8%	51.6%	3.2%	41.1%	3.2%
Female	0.0%	37.5%	0.0%	62.5%	0.0%

Mental Health

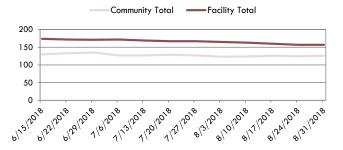
89% of Female Youth at Copper Lake have a mental health condition*. Of the total female population, 79% have a serious condition.

83% of Male Youth at Lincoln Hills have a mental health condition*. Of the total male population, 24% have a serious condition.

*e.g. personality disorder, severe depression

Population Trends

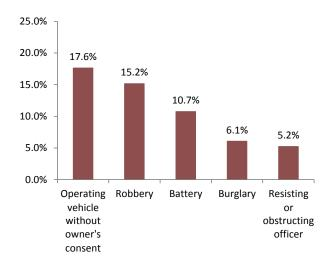
Youth Under DJC Supervision



Community numbers include only those youth supervised by DJC upon release.

Facility numbers include both long term (commitments) and short term (sanctions & detention) placements at CLS, LHS, Grow, and MJTC.

Prominent Offenses for Youth in a Facility



Youth by County of Commitment (as of 8/31/2018)

County	CLS	LHS	Total
Brown	0	9	9
Calumet	0	1	1
Dane	2	4	6
Fond Du Lac	0	1	1
Kenosha	1	3	4
Manitowoc	0	1	1
Marathon	0	1	1
Marinette	1	1	2
Milwaukee	8	73	81
Oconto	1	1	2
Outagamie	0	1	1
Ozaukee	1	0	1
Portage	1	2	3
Price	0	1	1
Racine	1	5	6
Rock	0	1	1
Shawano	2	0	2
Sheboygan	0	2	2
Walworth	0	1	1
Waukesha	1	3	4
Total	19	111	130

To select one county of commitment for the youth, a hierarchy of commitment types was developed:

Adult Prison, Serious Juvenile Offense, Juvenile, Tribal, Other State, and Adult Probation

Grow Academy Sales

The Grow Academy is a residential correctional program consisting of an agriculturally based educational curriculum, community partnerships and cognitive behavioral treatment.

2017-18 Grow Sales			
July-September 2017	\$1,405.50		
October-December 2017	\$1 <i>,</i> 792.28		
January-March 2018	\$1,165.25		
April-June 2018	\$2,228.80		

Division of Juvenile Corrections

Education at CLS/LHS	July 2017 — June 20
----------------------	---------------------

High School Achievements	LHS	CLS	Total
Credits Earned	248.75	38.5	287.25
Diplomas Awarded	1	1	2
Equivalency Diplomas Awarded	26	1	27



Corrections at a Glance

August 2018

For further information, contact:

Wisconsin Department of Corrections 3099 East Washington Avenue Post Office Box 8930 Madison, Wisconsin 53708-8930 Phone: (608) 240-5900

Phone: (608) 240-590 Fax: (608) 240-3371

Brochure available online at: www.doc.wi.gov/Pages/DataResearch/DataAndReports

We Believe In YOU!

Youth

Our organization

Uniting families and communities

DJC: Building hope to develop healthy youth, caring professionals, strong families, and safe communities.