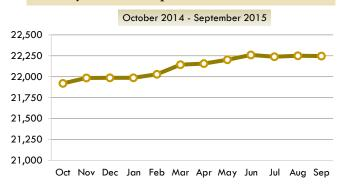
End of Month Inmate Population

September 2015

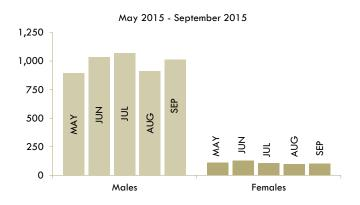
September 2015	
Facility	Population
Maximum Security	
Columbia Cl	829
Dodge CI	1,594
Green Bay Cl	1,048
Taycheedah CI	888
Waupun Cl	1,248
Wisconsin Secure Program Facility	415
Medium Security	
Fox Lake CI	1,317
Jackson CI	969
Kettle Moraine Cl	1,177
Milwaukee Secure Detention Facility	396
New Lisbon CI	1,025
Oshkosh CI	2,044
Prairie Du Chien Cl	515
Racine CI	1,618
Racine Youthful Offender	449
Redgranite CI	1,025
Stanley CI	1,553
Wisconsin Resource Center	370
Minimum Security	
Chippewa Valley CTF	493
Oakhill CI	673
Strutevant Transitional Facility	152
Correctional Centers male (14)	1,943
Correctional Centers female (3)	475
Contract Beds	30
Total Males	20,841
Total Females	1,405
Grand Total	22,246

^{*}includes 2 female inmates in DCI infirmary

Monthly Inmate Population Trend



Admissions to Prison

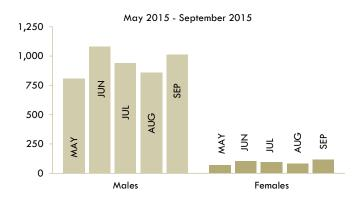


Admissions by Type

September 2015

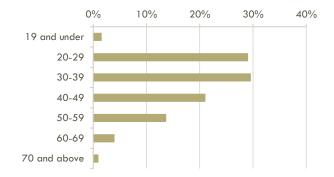
DCC Hold	37%
Revocation, No New Sentence	9%
New Sentence Only	22%
Revocation, New Sentence	26%
Alternative to Revocation	6%
Other	0%

Releases from Prison



Age

	Males	Females
Oldest Inmate	98	79
Youngest Inmate	15	16
Average Age	37.79	36.92



Race and Ethnicity

	Males	Females
White	54%	70%
Black	42%	23%
American Indian/Alaskan Native	3%	6%
Asian or Pacific Islander	1%	1%
Ethnicity		
Hispanic or Latino	9%	3%

Mental Health

33% of Male inmates have a mental health condition. Of these \$8% have a serious condition $\!\!^*$

75% of Female inmates have a mental health condition. Of these 27% have a serious condition*

^{*}e.g. bipo lar disorder, schizophrenia, personality disorder, severe depression

Inmate Programs and Activities

Anger Management	Pre-Release
AODA	Recreation
Cognitive Intervention	Religious Programs
Community Service	Reentry Initiatives
Domestic Violence	Sex Offender Treatment
Parenting	Work Programs

70% of inmates have alcohol or drug abuse (AODA) treatment needs

Education Programs

HSED/GED	English as a Second Language
Career & Technical Education	Special Education
Correspondence Courses	Title 1

Education Enrollment

	Current Enrollment
Academic	2,041
Career and Technical Education	475
Total	2,516

Cost per Inmate

July 1, 2014- June 30, 2015

	Daily	One Year
Males	\$88.75	\$32,394.71
Females	\$108.83	\$39,724.00
	Daily	One Year
Maximum	Daily \$101.95	One Year \$37,212.89
Maximum Medium		

Division of Adult Institutions



Corrections at a Glance

September 2015

For further information, contact:

Wisconsin Department of Corrections 3099 East Washington Avenue Post Office Box 7925 Madison, Wisconsin 53707-7925

Phone: (608) 240-5104 Fax: (608) 240-3310 http://www.wi-doc.com The Division of Adult Institutions protects the public through secure and humane treatment of inmates committed to its custody and affords inmates the opportunity to gain skills and insight into their criminal behavior that are needed to support a crime-free life upon release to the community