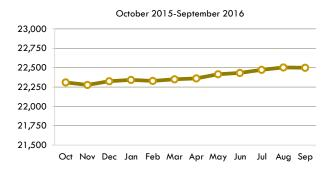
## **End of Month Inmate Population**

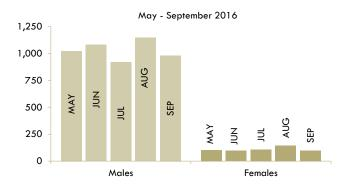
#### September 2016

Facility	Population
Maximum Security	
Columbia CI	831
Dodge CI	1,618
Green Bay Cl	1,082
Taycheedah Cl	848
Waupun Cl	1,237
Wisconsin Secure Program Facility	424
Medium Security	
Fox Lake CI	1,332
Jackson CI	984
Kettle Moraine Cl	1,181
Milwaukee Secure Detention Facility	368
New Lisbon CI	1,037
Oshkosh CI	2,067
Prairie Du Chien CI	510
Racine CI	1,665
Racine Youthful Offender	450
Redgranite CI	1,013
Stanley CI	1,574
Wisconsin Resource Center	362
Minimum Security	
Chippewa Valley CTF	483
Oakhill CI	680
Strutevant Transitional Facility	146
Correctional Centers male (14)	1,910
Correctional Centers female (3)	537
Contract Beds	160
Total Males	21,069
Total Females	1,430
Grand Total	22,499

# Monthly Inmate Population Trend



#### Admissions to Prison

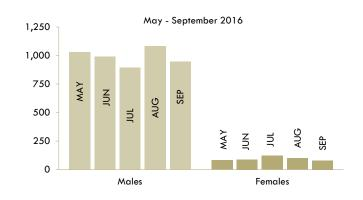


#### Releases by Type

#### September 2016

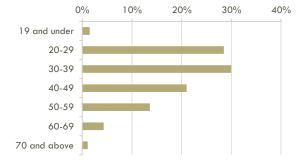
Mandatory Release/Extended Supervision	59%
Released from DCC Hold	32%
Released from ATR	4%
Discharged from Sentence	2%
Paroled	2%
Other	0%

#### Releases from Prison



## Age

	Males	Females
Oldest Inmate	92	80
Youngest Inmate	16	17
Average Age	37.91	36.97



# Race and Ethnicity

	Males	Females
White	52%	71%
Black	43%	22%
American Indian/Alaskan Native	4%	7%
Asian or Pacific Islander	1%	1%
Ethnicity		
Hispanic or Latino	9%	3%

#### Mental Health

34% of Male inmates have a mental health condition. Of these 7% have a serious condition\*

81% of Female inmates have a mental health condition. Of these 27% have a serious condition\*

\*e.g. bipolar disorder, schizophrenia, personality disorder, severe depression

# **Inmate Programs and Activities**

Anger Management	Pre-Release
AODA	Recreation
Cognitive Intervention	Religious Programs
Community Service	Reentry Initiatives
Domestic Violence	Sex Offender Treatment
Parenting	Work Programs

70% of inmates have alcohol or drug abuse (AODA) treatment needs

#### **Education Programs**

HSED/GED	English as a Second Language
Career & Technical Education	Special Education
Correspondence Courses	Title 1

#### **Education Enrollment**

	Current Enrollment	
Academic	2,259	
Career and Technical Education	546	
Total	2,805	

## Cost per Inmate

July 1, 2014- June 30, 2015

	Daily	One Year
Males	\$88.75	\$32,394.71
Females	\$108.83	\$39,724.00
	Daily	One Year
Maximum	\$101.95	\$37,212.89
Medium	\$82.41	\$30,080.87
Minimum/Centers	\$88.13	\$32,169.07

# Division of Adult Institutions



# Corrections at a Glance

#### September 2016

#### For further information, contact:

Wisconsin Department of Corrections 3099 East Washington Avenue Post Office Box 7925 Madison, Wisconsin 53707-7925

Phone: (608) 240-5104 Fax: (608) 240-3310 http://www.wi-doc.com The Division of Adult Institutions protects the public through secure and humane treatment of inmates committed to its custody and affords inmates the opportunity to gain skills and insight into their criminal behavior that are needed to support a crime-free life upon release to the community