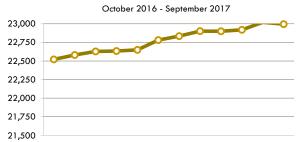
### End of Month Inmate Population

Facility	Population
Maximum Security	
Columbia Cl	830
Dodge Cl	1,599
Green Bay Cl	1,098
Taycheedah Cl	907
Waupun Cl	1,256
Wisconsin Secure Program Facility	456
Medium Security	
Fox Lake CI	1,340
Jackson Cl	965
Kettle Moraine Cl	1,180
Milwaukee Secure Detention Facility	418
New Lisbon Cl	1,036
Oshkosh Cl	2,036
Prairie Du Chien Cl	516
Racine Cl	1,673
Racine Youthful Offender CF	449
Redgranite Cl	1,025
Stanley Cl	1,570
Wisconsin Resource Center	364
Minimum Security	
Chippewa Valley CTF	491
Oakhill Cl	702
Strutevant Transitional Facility	147
Correctional Centers male (14)	1,946
Correctional Centers female (2)	586
Contract Beds	404
Total Males	21,459
Total Females	1,535
Grand Total	22,994

#### Monthly Inmate Population Trend

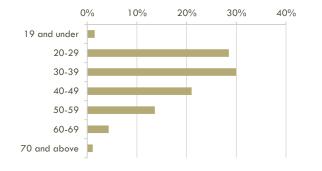


Oct Nov Dec Jan Feb Mar Apr May Jun Jul Aug Sep

### Admissions to Prison



	Males	Females
Oldest Inmate	93	81
Youngest Inmate	15	17
Average Age	38.08	36.36

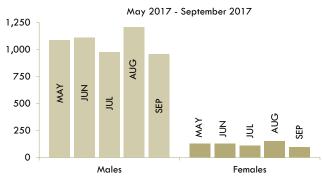


### Race and Ethnicity

	Males	Females
White	52%	69%
Black	43%	21%
American Indian/Alaskan Native	4%	8%
Asian or Pacific Islander	1%	1%
Ethnicity		
Hispanic or Latino	9%	3%

#### Highest Grade Completed

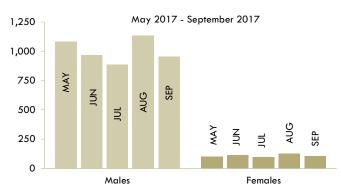
	Males	Females
< 9th Grade	4%	3%
9th - 12th Grade no HSED	26%	23%
HSED/GED	47%	44%
Some Grad or Voc.	17%	24%
Associates, Bachelors, Masters, or PhD.	5%	5%
Unknown	2%	1%



## Releases by Type

Total Releases		1,056
Mandatory Release/Exten	ided Supervision	61%
Released from DCC Hold		30%
Released from ATR		5%
Discharged from Sentence		2%
Paroled		2%
Other		<1%

### **Releases from Prison**



#### Mental Health

36% of Male inmates have a mental health condition. Of these 8% have a serious condition\*

83% of Female inmates have a mental health condition. Of these 27% have a serious condition\*

\*e.g. bipolar disorder, schizophrenia, personality disorder, severe depression

#### **Education Enrollment**

	Current Enrollment
Academic	2,232
Career and Technical Education	580
Total	2,812

#### **Inmate Programs and Activities**

Anger Management	Pre-Release
AODA	Recreation
Cognitive Intervention	Religious Programs
Community Service	Reentry Initiatives
Domestic Violence	Sex Offender Treatment
Parenting	Work Programs

70% of inmates have alcohol or drug abuse (AODA) treatment needs

#### Cost per Inmate

#### July 1, 2015- June 30, 2016

	Daily	One Year
Males	\$87.42	\$31,908.45
Females	\$105.87	\$38,642.59
Male Facilities	Daily	One Year
Male Facilities	<b>Daily</b> \$93.21	One Year \$34,021.29
	,	

#### For further information, contact:

Wisconsin Department of Corrections 3099 East Washington Avenue Post Office Box 7925 Madison, Wisconsin 53707-7925

Phone: (608) 240-5104 Fax: (608) 240-3310 https://doc.wi.gov

## Division of Adult Institutions



# Corrections at a Glance

#### September 2017

The Division of Adult Institutions protects the public through secure and humane treatment of inmates committed to its custody and affords inmates the opportunity to gain skills and insight into their criminal behavior that are needed to support a crime-free life upon release to the community