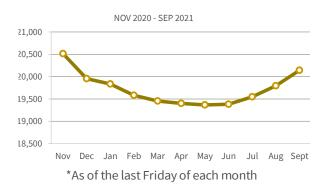
### END OF MONTH PRISON POPULATION\*

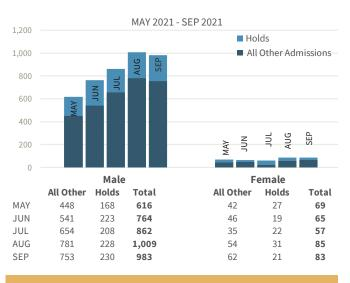
### **SEPTEMBER 2021**

Facility	Population
Maximum Security	. opulation
Columbia CI	651
Dodge CI	1,557
Green Bay CI	917
Taycheedah CI	754
Waupun CI	966
Wisconsin Secure Program Facility	350
Wisconsin Resource Center	361
Medium Security	
Fox Lake CI	1,206
Jackson CI	931
Kettle Moraine CI	1,087
Milwaukee Secure Detention Facility	265
New Lisbon CI	991
Oshkosh CI	1,994
Racine CI	1,572
Racine Youthful Offender CF	299
Redgranite CI	910
Stanley CI	1,483
Minimum Security	
Chippewa Valley CTF	400
Oakhill CI	686
Prairie du Chien CI	451
Sturtevant Transitional Facility	137
Correctional Centers male (14)	1,640
Correctional Centers female (2)	412
Contract Beds	122
Grand Total	20,142
Total Males	18,939
Total Females	1,203

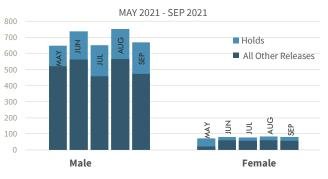
### MONTHLY PRISON POPULATION TREND



### **ADMISSIONS TO PRISON**



### **RELEASES FROM PRISON**



	All Other	Holds	Total	All Other	Holds	Total
MAY	520	127	647	50	20	70
JUN	563	176	739	59	20	79
JUL	459	191	650	56	21	77
AUG	564	189	753	60	23	83
SEP	472	198	670	56	23	79

TOTAL RELEASES	749	
Mandatory Release/Extended Supervision	471	62.9%
Released from DCC Hold	221	29.5%
Released from ATR	3	0.4%
Discharged from Sentence	26	3.5%
Paroled	19	2.5%
Other	9	1.2%

### AGE

	Males	Females
Oldest Person in our Care	97	78
Youngest Person in our Care	18	18
Average Age	40	38
Category		
19 and younger	108	3
20-29	4,080	294
30-39	5,926	465
40-49	4,137	243
50-59	2,784	146
60-69	1,225	39
70 and older	330	11

### RACE AND ETHNICITY

	Males	Females
White	51%	71%
Black	43%	20%
American Indian/Alaskan Native	5%	8%
Asian or Pacific Islander	1%	1%
Ethnicity		
Hispanic or Latino	10%	6%

### HIGHEST GRADE COMPLETED

	Males	Females
< 9th Grade	3%	3%
9th - 12th Grade no HSED	25%	23%
HSED/GED	47%	41%
Some Grad or Voc.	18%	26%
Associates, Bachelors, Masters, or PhD.	6%	7%
Unknown	1%	1%

40% of Male Persons in our Care have a mental health condi-Of these, 7% have a serious condition.\*

92% of Female Persons in our Care have a mental health condition.

Of these, 38% have a serious condition.\*

### **EDUCATION**

	Awards
HSED	6
GED	16
Total	22

### PROGRAMS AND ACTIVITIES

Adult Basic Education Pre-Release Anger Management Recreation Career Technical Education Reentry Initiatives Cognitive Behavioral Programs **Religious Programs** Community Service Sex Offender Treatment Domestic Violence Substance Use Disorder Parenting Work Programs

### **COST PER PERSON**

### July 1, 2019 - June 30, 2020

	Daily	One Year
Males	\$98	\$35,735
Females	\$113	\$41,121
Facilities by Security Level	Daily	One Year
Maximum	\$122	\$44,716



# DIVISION OF ADULT INSTITUTIONS

## **CORRECTIONS AT A GLANCE**

### SEPTEMBER 2021

### For further information, contact:

**Wisconsin Department of Corrections** 3099 East Washington Avenue Post Office Box 7925 Madison, Wisconsin 53707-7925

Phone: (608) 240-5104 Fax: (608) 240-3310 https://doc.wi.gov

The Division of Adult Institutions protects the public through secure and humane treatment of Persons in Our Cares committed to its custody and affords Persons in Our Cares the opportunity to gain skills and insight into their criminal behavior that are needed to support a crime-free life upon release to the community.

# State of Wisconsin Department of Corrections

<sup>\*</sup>e.g. bipolar disorder, schizophrenia, personality disorder, severe depression