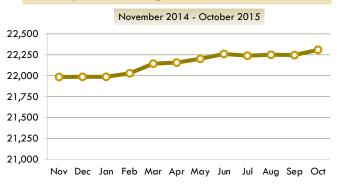
End of Month Inmate Population

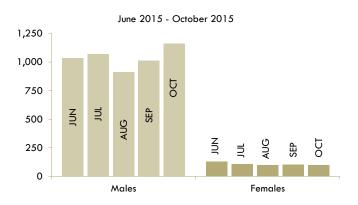
October 2015

Facility	Population
Maximum Security	
Columbia CI	828
Dodge CI	1,632
Green Bay Cl	1,056
Taycheedah Cl	891
Waupun CI	1,247
Wisconsin Secure Program Facility	416
Medium Security	
Fox Lake CI	1,316
Jackson CI	981
Kettle Moraine CI	1,183
Milwaukee Secure Detention Facility	380
New Lisbon CI	1,028
Oshkosh CI	2,052
Prairie Du Chien Cl	517
Racine CI	1,620
Racine Youthful Offender	449
Redgranite CI	1,017
Stanley CI	1,563
Wisconsin Resource Center	364
Minimum Security	
Chippewa Valley CTF	483
Oakhill CI	683
Strutevant Transitional Facility	147
Correctional Centers male (14)	1,946
Correctional Centers female (3)	479
Contract Beds	32
Total Males	20,901
Total Females	1,409
Grand Total	22,310

Monthly Inmate Population Trend



Admissions to Prison

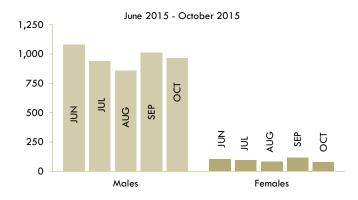


Admissions by Type

October 2015

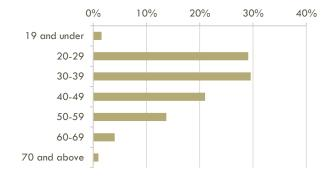
DCC Hold	38%
Revocation, No New Sentence	8%
New Sentence Only	20%
Revocation, New Sentence	26%
Alternative to Revocation	7%
Other	0%

Releases from Prison



Age

	Males	Females
Oldest Inmate	98	<i>7</i> 9
Youngest Inmate	15	17
Average Age	37.83	36.85



Race and Ethnicity

	Males	Females
White	54%	70%
Black	42%	23%
American Indian/Alaskan Native	3%	6%
Asian or Pacific Islander	1%	1%
Ethnicity		
Hispanic or Latino	9%	3%

Mental Health

34% of Male inmates have a mental health condition. Of these \$8% have a serious condition $\!\!^*$

81% of Female inmates have a mental health condition. Of these 28% have a serious condition*

*e.g. bipolar disorder, schizophrenia, personality disorder, severe depression

Inmate Programs and Activities

Pre-Release
Recreation
Religious Programs
Reentry Initiatives
Sex Offender Treatment
Work Programs

70% of inmates have alcohol or drug abuse (AODA) treatment needs

Education Programs

HSED/GED	English as a Second Language
Career & Technical Education	Special Education
Correspondence Courses	Title 1

Education Enrollment

	Current Enrollment
Academic	2,072
Career and Technical Education	495
Total	2,567

Cost per Inmate

July 1, 2014- June 30, 2015

	Daily	One Year
Males	\$88.75	\$32,394.71
Females	\$108.83	\$39,724.00
	Daily	One Year
Maximum	Daily \$101.95	One Year \$37,212.89
Maximum Medium		

Division of Adult Institutions



Corrections at a Glance

October 2015

For further information, contact:

Wisconsin Department of Corrections 3099 East Washington Avenue Post Office Box 7925 Madison, Wisconsin 53707-7925

Phone: (608) 240-5104 Fax: (608) 240-3310 http://www.wi-doc.com The Division of Adult Institutions protects the public through secure and humane treatment of inmates committed to its custody and affords inmates the opportunity to gain skills and insight into their criminal behavior that are needed to support a crime-free life upon release to the community