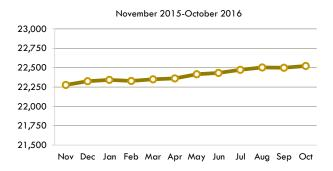
End of Month Inmate Population

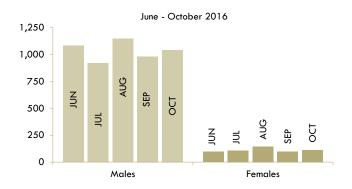
October 2016

Facility	Population
Maximum Security	
Columbia CI	831
Dodge CI	1,635
Green Bay Cl	1,087
Taycheedah Cl	837
Waupun Cl	1,260
Wisconsin Secure Program Facility	436
Medium Security	
Fox Lake CI	1,330
Jackson CI	970
Kettle Moraine Cl	1,181
Milwaukee Secure Detention Facility	377
New Lisbon CI	1,041
Oshkosh CI	2,062
Prairie Du Chien Cl	512
Racine CI	1,677
Racine Youthful Offender	449
Redgranite CI	1,011
Stanley CI	1,575
Wisconsin Resource Center	357
Minimum Security	
Chippewa Valley CTF	490
Oakhill CI	681
Strutevant Transitional Facility	147
Correctional Centers male (14)	1,853
Correctional Centers female (3)	559
Contract Beds	163
Total Males	21,083
Total Females	1,438
Grand Total	22,521

Monthly Inmate Population Trend



Admissions to Prison

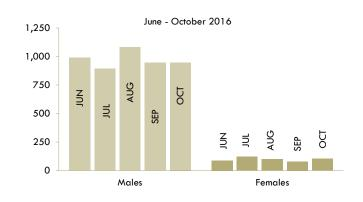


Releases by Type

October 2016

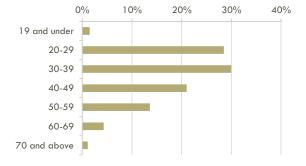
Mandatory Release/Extended Supervision	56%
Released from DCC Hold	27%
Released from ATR	12%
Discharged from Sentence	3%
Paroled	2%
Other	0%

Releases from Prison



Age

	Males	Females
Oldest Inmate	92	80
Youngest Inmate	16	16
Average Age	37.89	37.00



Race and Ethnicity

	Males	Females
White	52%	71%
Black	43%	22%
American Indian/Alaskan Native	4%	6%
Asian or Pacific Islander	1%	1%
Ethnicity		
Hispanic or Latino	9%	3%

Mental Health

34% of Male inmates have a mental health condition. Of these 7% have a serious condition*

81% of Female inmates have a mental health condition. Of these 27% have a serious condition*

*e.g. bipolar disorder, schizophrenia, personality disorder, severe depression

Inmate Programs and Activities

Anger Management	Pre-Release
AODA	Recreation
Cognitive Intervention	Religious Programs
Community Service	Reentry Initiatives
Domestic Violence	Sex Offender Treatment
Parenting	Work Programs

70% of inmates have alcohol or drug abuse (AODA) treatment needs

Education Programs

HSED/GED	English as a Second Language
Career & Technical Education	Special Education
Correspondence Courses	Title 1

Education Enrollment

	Current Enrollment	
Academic	2,259	
Career and Technical Education	546	
Total	2,805	

Cost per Inmate

July 1, 2015- June 30, 2016

	Daily	One Year
Males	\$87.42	\$31,908.45
*Female rates unavailable		
Male Facilities	Daily	One Year
Maximum	\$93.21	\$34,021.29
Medium	\$81.92	\$29,899.67
Minimum/Centers	\$86.84	\$31,696.39

Division of Adult Institutions



Corrections at a Glance

October 2016

For further information, contact:

Wisconsin Department of Corrections 3099 East Washington Avenue Post Office Box 7925 Madison, Wisconsin 53707-7925

Phone: (608) 240-5104 Fax: (608) 240-3310 http://www.wi-doc.com The Division of Adult Institutions protects the public through secure and humane treatment of inmates committed to its custody and affords inmates the opportunity to gain skills and insight into their criminal behavior that are needed to support a crime-free life upon release to the community