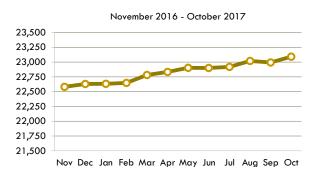
# **End of Month Inmate Population**

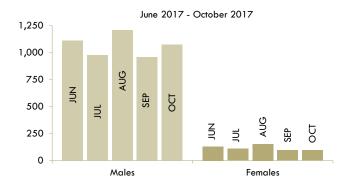
#### October 2017

Facility	Population
Maximum Security	
Columbia CI	829
Dodge CI	1,632
Green Bay Cl	1,098
Taycheedah CI	911
Waupun CI	1,261
Wisconsin Secure Program Facility	454
Medium Security	
Fox Lake CI	1,327
Jackson CI	989
Kettle Moraine CI	1,181
Milwaukee Secure Detention Facility	425
New Lisbon CI	1,037
Oshkosh CI	2,035
Prairie Du Chien Cl	516
Racine CI	1,673
Racine Youthful Offender CF	450
Redgranite CI	1,023
Stanley CI	1,573
Wisconsin Resource Center	358
Minimum Security	
Chippewa Valley CTF	501
Oakhill CI	702
Strutevant Transitional Facility	145
Correctional Centers male (14)	1,941
Correctional Centers female (2)	597
Contract Beds	432
Total Males	21,540
Total Females	1,550
Grand Total	23,090

#### **Monthly Inmate Population Trend**



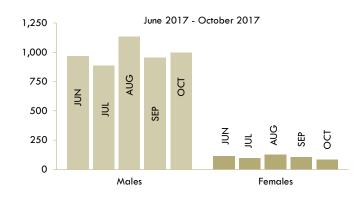
#### Admissions to Prison



# Releases by Type

Total Releases	1,079
Mandatory Release/Extended Supervision	59%
Released from DCC Hold	30%
Released from ATR	7%
Discharged from Sentence	2%
Paroled	1%
Other	<1%

#### Releases from Prison



#### Age

		Mo	ales	Females
Oldest In	mate	Ç	93	81
Youngest I	nmate	•	15	17
Average	Age	38	8.08	36.24
0%	10%	20%	30%	40%
19 and under				
20-29				
30-39				
40-49				
50-59				
60-69				
70 and above				

# Race and Ethnicity

	Males	Females
White	52%	70%
Black	43%	21%
American Indian/Alaskan Native	4%	8%
Asian or Pacific Islander	1%	1%
Ethnicity		
Hispanic or Latino	9%	3%

#### **Highest Grade Completed**

	Males	Females
< 9th Grade	4%	3%
9th - 12th Grade no HSED	26%	22%
HSED/GED	47%	44%
Some Grad or Voc.	17%	24%
Associates, Bachelors, Masters, or PhD.	5%	6%
Unknown	2%	1%

#### Mental Health

36% of Male inmates have a mental health condition. Of these 8% have a serious condition\*

83% of Female inmates have a mental health condition. Of these 26% have a serious condition\*

\*e.g. bipolar disorder, schizophrenia, personality disorder, severe depression

#### **Education Enrollment**

	Current Enrollment
Academic	2,251
Career and Technical Education	622
Total	2,873

#### Inmate Programs and Activities

Anger Management	Pre-Release
AODA	Recreation
Cognitive Intervention	Religious Programs
Community Service	Reentry Initiatives
Domestic Violence	Sex Offender Treatment
Parenting	Work Programs

70% of inmates have alcohol or drug abuse (AODA) treatment needs

#### Cost per Inmate

July 1, 2015- June 30, 2016

	Daily	One Year
Males	\$87.42	\$31,908.45
Females	\$105.8 <i>7</i>	\$38,642.59
Male Facilities	Daily	One Year
Maximum	\$93.21	\$34,021.29
Medium	\$81.92	\$29,899.67
Minimum/Centers	\$86.84	\$31,696.39

# Division of Adult Institutions



# Corrections at a Glance

October 2017

#### For further information, contact:

Wisconsin Department of Corrections 3099 East Washington Avenue Post Office Box 7925 Madison, Wisconsin 53707-7925

Phone: (608) 240-5104 Fax: (608) 240-3310 https://doc.wi.gov The Division of Adult Institutions protects the public through secure and humane treatment of inmates committed to its custody and affords inmates the opportunity to gain skills and insight into their criminal behavior that are needed to support a crime-free life upon release to the community

State of Wisconsin

Department of Corrections