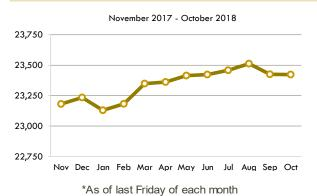
End of Month Inmate Population*

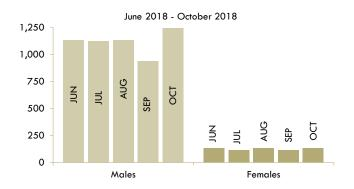
October 2018

Facility	Population
Maximum Security	
Columbia CI	801
Dodge CI	1,619
Green Bay Cl	1,094
Taycheedah CI	936
Waupun Cl	1,262
Wisconsin Secure Program Facility	483
Medium Security	
Fox Lake CI	1,348
Jackson CI	980
Kettle Moraine Cl	1,187
Milwaukee Secure Detention Facility	457
New Lisbon CI	1,050
Oshkosh Cl	2,055
Prairie Du Chien Cl	523
Racine CI	1,682
Racine Youthful Offender CF	460
Redgranite CI	1,027
Stanley CI	1,586
Wisconsin Resource Center	418
Minimum Security	
Chippewa Valley CTF	495
Oakhill CI	757
Strutevant Transitional Facility	148
Correctional Centers male (14)	1,997
Correctional Centers female (2)	557
Contract Beds	500
Total Males	21,884
Total Females	1,538
Grand Total	23,422

Monthly Inmate Population Trend



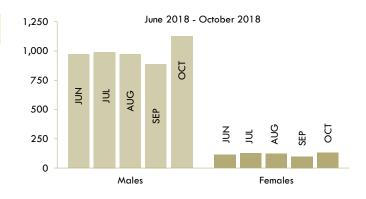
Admissions to Prison



Releases by Type

Total Releases	1,255
Mandatory Release/Extended Supervision	59%
Released from DCC Hold	25%
Released from ATR	12%
Discharged from Sentence	2%
Paroled	1%
Other	<1%

Releases from Prison



Age

	Males	Females
Oldest Inmate	94	79
Youngest Inmate	15	17
Average Age	38.39	36.52
Category		
19 and under	19	329
20-29	431	<i>5,</i> 798
30-39	590	6,925
40-49	294	4,512
50-59	163	2,971
60-69	37	1,11 <i>7</i>
70 and above	11	287

Race and Ethnicity

	Males	Females
White	52%	68%
Black	43%	23%
American Indian/Alaskan Native	4%	8%
Asian or Pacific Islander	1%	1%
Ethnicity		
Hispanic or Latino	8%	3%

Highest Grade Completed

	Males	Females
< 9th Grade	4%	3%
9th - 12th Grade no HSED	26%	22%
HSED/GED	46%	45%
Some Grad or Voc.	17%	23%
Associates, Bachelors, Masters, or PhD.	5%	6%
Unknown	2%	1%

Mental Health

38% of Male inmates have a mental health condition. Of these 8% have a serious condition*

83% of Female inmates have a mental health condition. Of these 29% have a serious condition*

*e.g. bipolar disorder, schizophrenia, personality disorder, severe depression

Education

	Awards This Month
HSED	17
GED	12
Total	29

Inmate Programs and Activities

Anger Management	Pre-Release
Substance Use Disorder	Recreation
Cognitive Intervention	Religious Programs
Community Service	Reentry Initiatives
Domestic Violence	Sex Offender Treatment
Parenting	Work Programs

Cost per Inmate

July 1, 2017 - June 30, 2018

	Daily	One Year
Males	\$89	\$32,450
Females	\$100	\$36,570
Facilities by Security Level	Daily	One Year
Facilities by Security Level Maximum	Daily \$108	One Year \$39,518
•	•	

Division of Adult Institutions



Corrections at a Glance

October 2018

For further information, contact:

Wisconsin Department of Corrections 3099 East Washington Avenue Post Office Box 7925 Madison, Wisconsin 53707-7925

Phone: (608) 240-5104 Fax: (608) 240-3310 https://doc.wi.gov The Division of Adult Institutions protects the public through secure and humane treatment of inmates committed to its custody and affords inmates the opportunity to gain skills and insight into their criminal behavior that are needed to support a crime-free life upon release to the community

State of Wisconsin Department of Corrections